Ward by Ward Report

2020 General Election

REPRESENTATIVE TO THE ASSEMBLY DISTRICT 1

		7.	DEM	REP	IND	
		Total Votes Cast	Kim Delorit Jensen	Joel Kitchens	Timothy Lenartowski (write-in)	SCATTERING
BROWN	Town of EATON Wards 1-2	1,032	320	712	0	0
	Town of GREEN BAY Wards 1-3	1,384	345	1,039	0	0
	Town of HUMBOLDT Wards 1-2	838	216	622	0	0
	Town of SCOTT Wards 1-4	2,503	940	1,563	0	0
	City of GREEN BAY Ward 1	26	10	16	0	0
	County Totals:	5,783	1,831	3,952	0	0
DOOR	Town of BAILEYS HARBOR Wards 1-2	931	510	420	0	1
	Town of BRUSSELS Wards 1-2	682	190	492	0	0
	Town of CLAY BANKS Ward 1	259	100	158	0	1
	Town of EGG HARBOR Wards 1-3	1,069	488	581	0	0
	Town of FORESTVILLE Wards 1-2	659	211	447	0	1
	Town of GARDNER Wards 1-2	809	274	535	0	0
	Town of GIBRALTAR Wards 1-2	936	493	442	0	1
	Town of JACKSONPORT Wards 1-2	616	258	356	0	2
	Town of LIBERTY GROVE Wards 1-3	1,610	873	737	0	0
	Town of NASEWAUPEE Wards 1-3	1,300	483	817	0	0
	Town of SEVASTOPOL Wards 1-5	2,078	835	1,241	0	2
	Town of STURGEON BAY Wards 1-2	536	197	339	0	0
	Town of UNION Ward 1	685	200	485	0	0
	Town of WASHINGTON Ward 1	623	257	366	0	0
	Village of EGG HARBOR Ward 1	255	151	104	0	0
	Village of EPHRAIM Ward 1	266	135	131	0	0
	Village of FORESTVILLE Ward 1	277	88	189	0	0
	Village of SISTER BAY Ward 1	810	430	380	0	0
	City of STURGEON BAY Wards 1-6,22-24,29	2,412	1,188	1,222	0	2
	City of STURGEON BAY Wards 7-10,18-21,25 -27,30	1,579	708	871	0	0
	City of STURGEON BAY Wards 11-17,28	1,512	714	796	0	2

Report Generated - 11/18/2020 11:45:34 AM

Page 1 of 188

Ward by Ward Report

		7	DEM	REP	IND	
		Total Votes Cast	Kim Delorit Jensen	Joel Kitchens	Timothy Lenartowski (write-in)	SCATTERING
DOOR	County Totals:	19,904	8,783	11,109	0	12
KEWAUNEE	Town of AHNAPEE Ward 1	518	192	326	0	0
	Town of CARLTON Wards 1-2	650	158	492	0	0
	Town of CASCO Wards 1-3	715	186	528	0	1
	Town of FRANKLIN Ward 1	605	181	424	0	0
	Town of LINCOLN Ward 1	527	174	353	0	0
	Town of LUXEMBURG Wards 1-3	963	183	778	0	2
	Town of MONTPELIER Wards 1-3	895	245	649	0	1
	Town of PIERCE Wards 1-2	468	168	299	0	1
	Town of RED RIVER Wards 1-3	895	246	649	0	0
	Town of WEST KEWAUNEE Wards 1-2	788	172	616	0	0
	Village of CASCO Ward 1	336	87	249	0	0
	Village of LUXEMBURG Wards 1-5	1,399	399	1,000	0	0
	City of ALGOMA Wards 1-6	1,672	770	902	0	0
	City of KEWAUNEE Wards 1-5	1,552	614	938	0	0
	County Totals:	11,983	3,775	8,203	0	5
MANITOWOC	Town of TWO CREEKS Ward 1	250	73	177	0	0
	County Totals:	250	73	177	0	0
	Office Totals:	37,920	14,462	23,441	0	17

Ward by Ward Report

2020 General Election

REPRESENTATIVE TO THE ASSEMBLY DISTRICT 2

		7.	DEM	REP	
		Total Votes Cast	Mark Kiley	Shae Sortwell	SCATTERING
BROWN	Town of HOLLAND Wards 1-2	987	297	689	1
	Town of LAWRENCE Wards 1-6	3,908	1,356	2,550	2
	Town of LEDGEVIEW Wards 4-7	2,432	969	1,462	1
	Town of MORRISON Wards 1-2	956	195	761	0
	Town of NEW DENMARK Wards 1-3	1,004	325	679	0
	Town of ROCKLAND Wards 1-3	1,189	365	821	3
	Town of WRIGHTSTOWN Wards 1-3	1,465	431	1,034	0
	Village of DENMARK Wards 1-4	1,234	414	818	2
	Village of HOBART Ward 9	124	69	55	0
	Village of WRIGHTSTOWN Wards 1-3	1,654	522	1,130	2
	City of DE PERE Ward 5	258	142	115	1
	City of DE PERE Wards 9,18	818	395	420	3
	City of DE PERE Wards 10-12	2,669	1,248	1,419	2
	City of DE PERE Wards 13-15	3,663	1,564	2,098	1
	County Totals:	22,361	8,292	14,051	18
MANITOWOC	Town of COOPERSTOWN Wards 1-2	773	221	552	0
	Town of FRANKLIN Wards 1-3	732	184	547	1
	Town of GIBSON Wards 1-2	812	252	560	0
	Town of KOSSUTH Wards 1-3	1,236	380	856	0
	Town of MISHICOT Wards 1-2	751	209	542	0
	Town of TWO RIVERS Wards 1-2	1,093	357	736	0
	Village of FRANCIS CREEK Ward 1	372	139	232	1
	Village of KELLNERSVILLE Ward 1	176	73	103	0
	Village of MARIBEL Ward 1	174	51	123	0
	Village of MISHICOT Wards 1-4	815	277	536	2
	City of TWO RIVERS Wards 1-2	1,207	524	681	2
	City of TWO RIVERS Wards 3-4	1,890	775	1,111	4
	City of TWO RIVERS Wards 5-6	1,368	599	765	4
	City of TWO RIVERS Wards 7-8	1,295	574	719	2
Report Generat	ed - 11/18/2020 11:45:34 AM				Page 3 o

Report Generated - 11/18/2020 11:45:34 AM

Page 3 of 188

Ward by Ward Report

		2	DEM	REP	
		Total Votes Cast	Mark Kiley	Shae Sortwell	SCATTERING
MANITOWOC	County Totals:	12,694	4,615	8,063	16
OUTAGAMIE	VILLAGE OF WRIGHTSTOWN Ward 4	193	63	130	0
	County Totals:	193	63	130	0
	Office Totals:	35,248	12,970	22,244	34

Ward by Ward Report

2020 General Election

		To.	DEM	REP	CON	
		Total Votes Cast	Emily Voight	Ron Tusler	Joshua Young (write- in)	SCATTERING
CALUMET	Town of BRILLION Wards 1-2	939	215	724	0	0
	Town of STOCKBRIDGE Wards 1-3	986	268	718	0	0
	Town of WOODVILLE Ward 1	542	111	431	0	0
	Village of HARRISON Wards 3-4,17-18	1,985	839	1,144	0	2
	Village of HARRISON Wards 5-6,10	1,400	545	854	0	1
	Village of HARRISON Wards 7-9,14-16	2,039	689	1,350	0	0
	Village of HARRISON Wards 11-13	2,168	882	1,285	0	1
	Village of HILBERT Ward 3	0	0	0	0	0
	Village of SHERWOOD Wards 1-5	2,161	792	1,369	0	0
	Village of STOCKBRIDGE Ward 1	427	117	310	0	0
	CITY OF APPLETON Ward 12	381	196	185	0	0
	CITY OF APPLETON Ward 13	993	531	462	0	0
	CITY OF APPLETON Ward 14	908	486	422	0	0
	CITY OF APPLETON Ward 26	1,096	554	542	0	0
	CITY OF APPLETON Ward 44	1,120	543	577	0	0
	CITY OF APPLETON Ward 45	1,364	670	694	0	0
	CITY OF APPLETON Ward 46	108	42	66	0	0
	CITY OF APPLETON Ward 47	0	0	0	0	0
	City of BRILLION Wards 1-5	1,682	509	1,173	0	0
	CITY OF KAUKAUNA Ward 11	0	0	0	0	0
	CITY OF MENASHA Wards 16-20	1,835	839	996	0	0
	County Totals:	22,134	8,828	13,302	0	4
OUTAGAMIE	Town of BUCHANAN Wards 1-10	4,307	1,741	2,566	0	0
	Village of COMBINED LOCKS Wards 1-6	2,249	929	1,320	0	0
	VILLAGE OF HARRISON Wards 1-2	0	0	0	0	0
	Village of KIMBERLY Wards 1-9	4,161	1,876	2,285	0	0
	Village of LITTLE CHUTE Wards 3,9-11	2,133	906	1,227	0	0
	Village of LITTLE CHUTE Ward 7	1,031	421	610	0	0
	City of APPLETON Ward 59	3	2	1	0	0
Report Generat	ed - 11/18/2020 11:45:34 AM				Page 5	of 188

Ward by Ward Report

		2	DEM	REP	CON	
		Total Votes Cast	Emily Voight	Ron Tusler	Joshua Young (write- in)	SCATTERING
OUTAGAMIE	City of KAUKAUNA Wards 12,14	1	0	1	0	0
	City of KAUKAUNA Wards 13,15	4	0	4	0	0
	County Totals:	13,889	5,875	8,014	0	0
	Office Totals:	36,023	14,703	21,316	0	4

Ward by Ward Report

2020 General Election

		7 -	DEM	REP	
		Total Votes Cast	Kathy A. Hinkfuss	David Steffen	SCATTERING
BROWN	Village of ALLOUEZ Wards 1-2	2,051	1,152	899	0
	Village of ALLOUEZ Wards 3-4	1,876	975	899	2
	Village of ALLOUEZ Wards 5-6	2,362	1,121	1,240	1
	Village of ALLOUEZ Wards 7-9	1,901	976	925	0
	Village of ASHWAUBENON Wards 1-2	1,425	688	737	0
	Village of ASHWAUBENON Wards 3-4	1,313	599	713	1
	Village of ASHWAUBENON Wards 5-6	1,523	678	841	4
	Village of ASHWAUBENON Wards 7-8	1,874	782	1,092	0
	Village of ASHWAUBENON Wards 9-10	2,041	849	1,192	0
	Village of ASHWAUBENON Wards 11-12	1,801	852	949	0
	Village of HOWARD Wards 2,9-11,18	3,675	1,574	2,098	3
	Village of HOWARD Ward 5	430	168	262	0
	Village of HOWARD Ward 8	1,168	476	691	1
	City of DE PERE Wards 16-17	4	1	3	0
	City of GREEN BAY Ward 34	1,197	590	607	0
	City of GREEN BAY Ward 35	819	388	431	0
	City of GREEN BAY Ward 41	482	241	241	0
	City of GREEN BAY Ward 43	1,181	609	571	1
	City of GREEN BAY Ward 44	1,603	769	834	0
	City of GREEN BAY Ward 45	1,831	772	1,059	0
	City of GREEN BAY Ward 46	1,419	763	654	2
	City of GREEN BAY Ward 47	1,654	781	873	0
	County Totals:	33,630	15,804	17,811	15
	Office Totals:	33,630	15,804	17,811	15

Ward by Ward Report

2020 General Election

		2	REP	IND	
		Total Votes Cast	Jim Steineke	Dominic Jessy McClain (write-in)	SCATTERING
BROWN	Village of HOBART Wards 1-8	4,311	4,184	0	127
	Village of HOWARD Ward 7	648	626	0	22
	Village of HOWARD Wards 15-16	1,520	1,495	0	25
	County Totals:	6,479	6,305	0	174
OUTAGAMIE	Town of BLACK CREEK Wards 1-2	631	631	0	0
	Town of CENTER Wards 1-7	2,011	2,011	0	0
	Town of CICERO Wards 1-2	510	509	1	0
	Town of ELLINGTON Wards 1-5	1,621	1,621	0	0
	Town of FREEDOM Wards 1-8	3,133	3,132	1	0
	Town of KAUKAUNA Wards 1-3	741	741	0	0
	Town of ONEIDA Wards 1-6	1,525	1,524	1	0
	Town of OSBORN Wards 1-2	651	651	0	0
	Town of SEYMOUR Wards 1-2	624	624	0	0
	Town of VANDENBROEK Wards 1-3	852	851	1	0
	Village of BLACK CREEK Wards 1-2	575	575	0	0
	VILLAGE OF HOWARD Ward 17	0	0	0	0
	Village of LITTLE CHUTE Wards 1,4-5,14	1,362	1,362	0	0
	Village of LITTLE CHUTE Wards 2,6,8,12-13	940	940	0	0
	Village of NICHOLS Ward 1	114	114	0	0
	VILLAGE OF WRIGHTSTOWN Ward 5	0	0	0	0
	City of APPLETON Ward 58	0	0	0	0
	City of KAUKAUNA Wards 1-5	3,047	3,047	0	0
	City of KAUKAUNA Wards 6-10	3,292	3,292	0	0
	City of SEYMOUR Wards 1-6	1,471	1,471	0	0
	County Totals:	23,100	23,096	4	0
	Office Totals:	29,579	29,401	4	174

Ward by Ward Report

2020 General Election

REPRESENTATIVE TO THE ASSEMBLY DISTRICT 6

		7 _	DEM	REP	
		Total Votes Cast	Richard Sarnwick	Gary Tauchen	SCATTERING
BROWN	Town of PITTSFIELD Wards 1-3	1,832	479	1,352	1
	Village of PULASKI Wards 1-3,6	1,800	589	1,211	0
	County Totals:	3,632	1,068	2,563	1
OCONTO	VILLAGE OF PULASKI Ward 5	0	0	0	0
	County Totals:	0	0	0	0
OUTAGAMIE	Town of BOVINA Wards 1-2	714	188	526	0
	Town of DEER CREEK Ward 1	300	47	253	0
	Town of HORTONIA Wards 1-2	679	176	503	0
	Town of LIBERTY Ward 1	531	128	403	0
	Town of MAINE Ward 1	498	124	374	0
	Town of MAPLE CREEK Ward 1	346	68	278	0
	Village of BEAR CREEK Ward 1	142	49	93	0
	Village of HORTONVILLE Wards 1-3	1,674	569	1,105	0
	Village of SHIOCTON Ward 1	432	112	320	0
	County Totals:	5,316	1,461	3,855	0
SHAWANO	Town of ANGELICA Wards 1-3	1,068	234	834	0
	Town of BARTELME Ward 1	337	245	92	0
	Town of BELLE PLAINE Wards 1-3	1,094	312	782	0
	Town of FAIRBANKS Ward 1	347	65	282	0
	Town of GERMANIA Wards 1-2	203	68	135	0
	Town of GRANT Wards 1-2	526	87	439	0
	Town of HARTLAND Ward 1	425	68	357	0
	Town of HERMAN Wards 1-2	422	95	327	0
	Town of LESSOR Wards 1-2	784	147	637	0
	Town of MAPLE GROVE Ward 1	559	148	411	0
	Town of MORRIS Ward 1	240	78	162	0
	Town of NAVARINO Ward 1	252	53	199	0
	Town of PELLA Ward 1	535	122	413	0

Report Generated - 11/18/2020 11:45:34 AM

Page 9 of 188

Ward by Ward Report

		7.	DEM	REP	
		Total Votes Cast	Richard Sarnwick	Gary Tauchen	SCATTERING
SHAWANO	Town of RED SPRINGS Wards 1-2	516	291	225	0
	Town of RICHMOND Wards 1-3	1,137	296	841	0
	Town of SENECA Ward 1	291	86	205	0
	Town of WAUKECHON Wards 1-2	567	127	440	0
	Town of WESCOTT Wards 1-4	1,969	654	1,315	0
	Town of WITTENBERG Wards 1-2	487	149	338	0
	Village of BONDUEL Wards 1-2	781	180	601	0
	Village of GRESHAM Ward 1	262	110	152	0
	VILLAGE OF PULASKI Wards 4,7	94	26	68	0
	Village of TIGERTON Ward 1	354	105	249	0
	Village of WITTENBERG Wards 1-2	427	157	270	0
	City of SHAWANO Wards 1-2	623	252	371	0
	City of SHAWANO Wards 3-4	664	276	388	0
	City of SHAWANO Wards 5-6	656	293	363	0
	City of SHAWANO Wards 7-8	586	255	331	0
	City of SHAWANO Wards 9-10	736	313	423	0
	City of SHAWANO Wards 11-12	759	327	432	0
	County Totals:	17,701	5,619	12,082	0
WAUPACA	Town of BEAR CREEK Ward 1	408	75	333	0
	Town of LEBANON Wards 1-3	949	275	673	1
	Town of MATTESON Ward 1	587	136	451	0
	Village of EMBARRASS Ward 1	184	57	127	0
	City of CLINTONVILLE Wards 1-7	1,889	687	1,199	3
	County Totals:	4,017	1,230	2,783	4
	Office Totals:	30,666	9,378	21,283	5

Ward by Ward Report

2020 General Election

REPRESENTATIVE TO THE ASSEMBLY DISTRICT 7

		5	DEM		
		Total Votes Cast	Daniel G. Riemer	SCATTERING	
MILWAUKEE	Village of WEST MILWAUKEE Wards 1-2,5	559	546	13	
	Village of WEST MILWAUKEE Wards 3-4,6	699	677	22	
	City of GREENFIELD Ward 1	727	700	27	
	City of GREENFIELD Ward 3	579	562	17	
	City of GREENFIELD Ward 4	585	573	12	
	City of GREENFIELD Ward 18	557	542	15	
	City of MILWAUKEE Ward 206	524	510	14	
	City of MILWAUKEE Ward 207	551	530	21	
	City of MILWAUKEE Ward 213	652	631	21	
	City of MILWAUKEE Ward 261	403	397	6	
	City of MILWAUKEE Ward 262	807	784	23	
	City of MILWAUKEE Ward 263	442	437	5	
	City of MILWAUKEE Ward 264	864	838	26	
	City of MILWAUKEE Ward 265	471	451	20	
	City of MILWAUKEE Ward 266	473	458	15	
	City of MILWAUKEE Ward 267	474	457	17	
	City of MILWAUKEE Ward 268	1,057	1,021	36	
	City of MILWAUKEE Ward 279	741	724	17	
	City of MILWAUKEE Ward 280	1,281	1,256	25	
	City of MILWAUKEE Ward 309	824	806	18	
	City of MILWAUKEE Ward 310	266	263	3	
	City of MILWAUKEE Ward 311	470	456	14	
	City of MILWAUKEE Ward 312	690	672	18	
	City of MILWAUKEE Ward 326	3	3	0	
	City of MILWAUKEE Ward 327	0	0	0	
	City of WEST ALLIS Ward 1	643	613	30	
	City of WEST ALLIS Ward 2	951	934	17	
	City of WEST ALLIS Ward 3	617	601	16	
	City of WEST ALLIS Ward 4	875	842	33	

Report Generated - 11/18/2020 11:45:34 AM

Page 11 of 188

Ward by Ward Report

			7	DEM	
			Total Votes Cast	Daniel G. Riemer	SCATTERING
MILWAUKEE	City of WEST ALLIS Ward 5		702	687	15
	City of WEST ALLIS Ward 10		805	769	36
	City of WEST ALLIS Ward 20		717	691	26
		County Totals:	20,009	19,431	578
		Office Totals:	20,009	19,431	578

Ward by Ward Report

2020 General Election

REPRESENTATIVE TO THE ASSEMBLY DISTRICT 8

		7 _	DEM	REP	DEM	
		Total Votes Cast	Sylvia Ortiz- Velez	Angel C. Sanchez	Michael Rivera (write- in)	SCATTERING
MILWAUKEE	City of MILWAUKEE Ward 222	553	433	120	0	0
	City of MILWAUKEE Ward 223	635	491	142	0	2
	City of MILWAUKEE Ward 224	452	333	118	0	1
	City of MILWAUKEE Ward 225	429	338	90	0	1
	City of MILWAUKEE Ward 228	335	272	61	0	2
	City of MILWAUKEE Ward 229	324	253	69	0	2
	City of MILWAUKEE Ward 230	537	427	108	0	2
	City of MILWAUKEE Ward 231	250	182	66	0	2
	City of MILWAUKEE Ward 232	216	176	40	0	0
	City of MILWAUKEE Ward 233	191	152	36	0	3
	City of MILWAUKEE Ward 234	562	435	127	0	0
	City of MILWAUKEE Ward 235	1,721	1,317	398	0	6
	City of MILWAUKEE Ward 236	429	351	77	0	1
	City of MILWAUKEE Ward 237	554	465	87	0	2
	City of MILWAUKEE Ward 238	457	362	95	0	0
	City of MILWAUKEE Ward 239	411	321	88	0	2
	City of MILWAUKEE Ward 240	554	462	92	0	0
	City of MILWAUKEE Ward 249	349	274	73	0	2
	City of MILWAUKEE Ward 250	328	267	61	0	0
	City of MILWAUKEE Ward 251	221	171	49	0	1
	City of MILWAUKEE Ward 254	184	143	41	0	0
	City of MILWAUKEE Ward 255	233	185	48	0	0
	City of MILWAUKEE Ward 256	264	214	49	0	1
	City of MILWAUKEE Ward 257	593	463	125	0	5
	City of MILWAUKEE Ward 321	195	159	34	0	2
	City of MILWAUKEE Ward 323	241	187	54	0	0
	City of MILWAUKEE Ward 324	108	81	27	0	0
	County Totals:	11,326	8,914	2,375	0	37
	Office Totals:	11,326	8,914	2,375	0	37
Report Generat	ed - 11/18/2020 11:45:34 AM				Page 13 o	f 188

Page 13 of 188

Ward by Ward Report

2020 General Election

DEM

5

REP

IND

REPRESENTATIVE TO THE ASSEMBLY DISTRICT 9

		0				
		otal Votes Cast	Marisabel Cabrera	Veronica Diaz	Erin Schmidt (Write-In)	SCATTERING
MILWAUKEE	City of MILWAUKEE Ward 215	364	286	76	0	2
	City of MILWAUKEE Ward 216	291	223	66	0	2
	City of MILWAUKEE Ward 217	643	488	153	0	2
	City of MILWAUKEE Ward 218	714	571	143	0	0
	City of MILWAUKEE Ward 219	494	382	111	0	1
	City of MILWAUKEE Ward 220	496	397	99	0	0
	City of MILWAUKEE Ward 221	936	727	209	0	0
	City of MILWAUKEE Ward 226	238	202	35	0	1
	City of MILWAUKEE Ward 227	645	531	113	0	1
	City of MILWAUKEE Ward 252	438	331	107	0	0
	City of MILWAUKEE Ward 253	195	143	52	0	0
	City of MILWAUKEE Ward 258	702	539	161	0	2
	City of MILWAUKEE Ward 259	496	387	109	0	0
	City of MILWAUKEE Ward 260	387	282	104	0	1
	City of MILWAUKEE Ward 281	715	462	252	0	1
	City of MILWAUKEE Ward 282	362	259	102	0	1
	City of MILWAUKEE Ward 283	701	461	239	0	1
	City of MILWAUKEE Ward 284	665	488	176	0	1
	City of MILWAUKEE Ward 285	174	122	52	0	0
	City of MILWAUKEE Ward 286	396	278	118	0	0
	City of MILWAUKEE Ward 287	473	328	144	0	1
	City of MILWAUKEE Ward 288	1,033	658	373	0	2
	City of MILWAUKEE Ward 289	607	440	167	0	0
	City of MILWAUKEE Ward 290	531	386	145	0	0
	City of MILWAUKEE Ward 291	495	352	142	0	1
	City of MILWAUKEE Ward 292	607	416	189	0	2
	City of MILWAUKEE Ward 306	672	456	215	0	1
	City of MILWAUKEE Ward 307	763	476	286	0	1
	City of MILWAUKEE Ward 308	707	487	219	0	1

Report Generated - 11/18/2020 11:45:34 AM

Page 14 of 188

Ward by Ward Report

		Total [DEM	REP	IND	
		otal Votes Cast	Marisabel Cabrera	Veronica Diaz	Erin Schmidt (Write-In)	SCATTERING
MILWAUKEE	City of MILWAUKEE Ward 320	38	35	3	0	0
	City of MILWAUKEE Ward 322	116	91	25	0	0
	City of MILWAUKEE Ward 325	370	297	73	0	0
	County Totals:	16,464	11,981	4,458	0	25
	Office Totals:	16,464	11,981	4,458	0	25

Ward by Ward Report

2020 General Election


REPRESENTATIVE TO THE ASSEMBLY DISTRICT 10

		Г.	J DEM		
		Total Votes Cast	David Bowen	SCATTERING	
MILWAUKEE	Village of SHOREWOOD Wards 1-4	2,807	2,760	47	
	Village of SHOREWOOD Wards 5-8	2,388	2,352	36	
	Village of SHOREWOOD Wards 9-12	2,341	2,300	41	
	City of MILWAUKEE Ward 54	395	394	1	
	City of MILWAUKEE Ward 55	847	837	10	
	City of MILWAUKEE Ward 56	585	583	2	
	City of MILWAUKEE Ward 57	747	745	2	
	City of MILWAUKEE Ward 58	590	584	6	
	City of MILWAUKEE Ward 59	1,074	1,071	3	
	City of MILWAUKEE Ward 60	690	687	3	
	City of MILWAUKEE Ward 61	597	588	9	
	City of MILWAUKEE Ward 62	473	472	1	
	City of MILWAUKEE Ward 63	476	475	1	
	City of MILWAUKEE Ward 112	519	516	3	
	City of MILWAUKEE Ward 113	471	470	1	
	City of MILWAUKEE Ward 114	450	448	2	
	City of MILWAUKEE Ward 115	730	724	6	
	City of MILWAUKEE Ward 116	366	365	1	
	City of MILWAUKEE Ward 117	418	416	2	
	City of MILWAUKEE Ward 118	513	511	2	
	City of MILWAUKEE Ward 119	531	525	6	
	City of MILWAUKEE Ward 120	422	420	2	
	City of MILWAUKEE Ward 121	583	582	1	
	City of MILWAUKEE Ward 122	613	608	5	
	City of MILWAUKEE Ward 123	814	802	12	
	City of MILWAUKEE Ward 124	539	534	5	
	City of MILWAUKEE Ward 125	985	970	15	
	City of MILWAUKEE Ward 140	311	306	5	
	City of MILWAUKEE Ward 146	163	163	0	

Page 16 of 188

Ward by Ward Report

2020 General Election



MILWAUKEE

Ward by Ward Report

2020 General Election

REPRESENTATIVE TO THE ASSEMBLY DISTRICT 11

		5	DEM	REP		
		Total Votes Cast	Dora Drake	Orlando Owens	SCATTERING	
MILWAUKEE	City of GLENDALE Wards 1,7	1,280	901	375	4	
	City of GLENDALE Wards 2,8S	867	656	211	0	
	City of GLENDALE Wards 6,12	1,080	803	277	0	
	City of GLENDALE Ward 11S	267	219	48	0	
	City of MILWAUKEE Ward 11	968	812	156	0	
	City of MILWAUKEE Ward 12	772	637	135	0	
	City of MILWAUKEE Ward 13	493	372	120	1	
	City of MILWAUKEE Ward 14	960	875	85	0	
	City of MILWAUKEE Ward 15	735	501	232	2	
	City of MILWAUKEE Ward 16	1,320	1,147	171	2	
	City of MILWAUKEE Ward 17	589	459	128	2	
	City of MILWAUKEE Ward 18	835	694	140	1	
	City of MILWAUKEE Ward 19	614	519	93	2	
	City of MILWAUKEE Ward 20	852	745	106	1	
	City of MILWAUKEE Ward 21	775	711	63	1	
	City of MILWAUKEE Ward 22	675	589	84	2	
	City of MILWAUKEE Ward 23	284	243	41	0	
	City of MILWAUKEE Ward 24	318	286	32	0	
	City of MILWAUKEE Ward 25	645	563	81	1	
	City of MILWAUKEE Ward 26	652	568	83	1	
	City of MILWAUKEE Ward 27	583	490	93	0	
	City of MILWAUKEE Ward 28	224	192	31	1	
	City of MILWAUKEE Ward 41	592	540	52	0	
	City of MILWAUKEE Ward 43	243	224	19	0	
	City of MILWAUKEE Ward 45	816	730	86	0	
	City of MILWAUKEE Ward 46	470	431	39	0	
	City of MILWAUKEE Ward 47	797	736	60	1	
	City of MILWAUKEE Ward 48	404	364	40	0	
	City of MILWAUKEE Ward 49	541	488	52	1	

Page 18 of 188

Ward by Ward Report

			7 _	DEM	REP	
			Total Votes Cast	Dora Drake	Orlando Owens	SCATTERING
MILWAUKEE	City of MILWAUKEE Ward 50)	498	446	51	1
	City of MILWAUKEE Ward 51		477	445	31	1
	City of MILWAUKEE Ward 52	2	665	618	46	1
	City of MILWAUKEE Ward 53		363	325	38	0
		County Totals:	21,654	18,329	3,299	26
		Office Totals:	21,654	18,329	3,299	26

Ward by Ward Report

2020 General Election

		7.	DEM	REP		
		Total Votes Cast	LaKeshia N. Myers	Ozell Cox	SCATTERING	
MILWAUKEE	City of MILWAUKEE Ward 1	1,130	947	182	1	
	City of MILWAUKEE Ward 2	340	307	32	1	
	City of MILWAUKEE Ward 3	803	679	124	0	
	City of MILWAUKEE Ward 4	1,382	1,195	182	5	
	City of MILWAUKEE Ward 5	753	646	107	0	
	City of MILWAUKEE Ward 6	1,687	1,352	333	2	
	City of MILWAUKEE Ward 7	529	377	150	2	
	City of MILWAUKEE Ward 8	1,435	1,105	326	4	
	City of MILWAUKEE Ward 9	709	601	108	0	
	City of MILWAUKEE Ward 10	1,103	839	261	3	
	City of MILWAUKEE Ward 29	327	290	37	0	
	City of MILWAUKEE Ward 30	612	535	76	1	
	City of MILWAUKEE Ward 31	632	569	63	0	
	City of MILWAUKEE Ward 32	1,402	1,188	210	4	
	City of MILWAUKEE Ward 35	800	566	233	1	
	City of MILWAUKEE Ward 36	765	679	83	3	
	City of MILWAUKEE Ward 37	615	548	66	1	
	City of MILWAUKEE Ward 38	515	474	41	0	
	City of MILWAUKEE Ward 39	643	539	103	1	
	City of MILWAUKEE Ward 40	607	565	42	0	
	City of MILWAUKEE Ward 42	863	791	71	1	
	City of MILWAUKEE Ward 78	989	849	136	4	
	City of MILWAUKEE Ward 79	1,057	888	166	3	
	City of MILWAUKEE Ward 80	1,400	1,025	373	2	
	City of MILWAUKEE Ward 81	604	361	239	4	
	City of WAUWATOSA Ward 24	997	624	373	0	
	County Totals	22,699	18,539	4,117	43	
	Office Totals	s: 22,699	18,539	4,117	43	

Ward by Ward Report

2020 General Election

		7.	DEM	REP	
		Total Votes Cast	Sara Rodriguez	Rob Hutton	SCATTERING
MILWAUKEE	City of MILWAUKEE Ward 208	814	511	302	1
	City of MILWAUKEE Ward 209	749	433	316	0
	City of MILWAUKEE Ward 210	674	338	336	0
	City of MILWAUKEE Ward 211	751	462	287	2
	City of MILWAUKEE Ward 212	819	514	305	0
	City of WAUWATOSA Ward 5	1,069	703	366	0
	City of WAUWATOSA Ward 6	1,003	695	308	0
	City of WAUWATOSA Ward 7	1,529	945	581	3
	City of WAUWATOSA Ward 8	669	371	298	0
	City of WAUWATOSA Ward 9	1,418	742	675	1
	City of WAUWATOSA Ward 10	1,390	949	440	1
	City of WAUWATOSA Ward 11	1,300	890	409	1
	City of WAUWATOSA Ward 12	1,551	936	615	0
	City of WAUWATOSA Ward 20	1,680	934	744	2
	City of WAUWATOSA Ward 21	1,141	643	497	1
	City of WEST ALLIS Ward 6	895	486	408	1
	City of WEST ALLIS Ward 11	1,375	688	683	4
	City of WEST ALLIS Ward 12	1,216	560	655	1
	County Totals:	20,043	11,800	8,225	18
WAUKESHA	Town of BROOKFIELD Wards 1,3-4,10	2,049	840	1,207	2
	Town of BROOKFIELD Wards 2,5-8	2,175	876	1,299	0
	Village of ELM GROVE Wards 1-4	2,390	970	1,418	2
	Village of ELM GROVE Wards 5-8	2,130	924	1,205	1
	City of BROOKFIELD Ward 17	1,235	491	743	1
	City of BROOKFIELD Ward 18	984	384	600	0
	City of BROOKFIELD Ward 19	839	341	497	1
	City of BROOKFIELD Ward 20	1,263	516	746	1
	City of BROOKFIELD Ward 21	1,043	495	548	0
	City of BROOKFIELD Ward 22	1,315	576	739	0
Report Generat	ed - 11/18/2020 11:45:34 AM				Page 21 of 188

Ward by Ward Report

		5	DEM	REP	
		Total Votes Cast	Sara Rodriguez	Rob Hutton	SCATTERING
WAUKESHA	City of BROOKFIELD Ward 23	1,117	516	601	0
	City of BROOKFIELD Ward 24	1,345	589	755	1
	County Totals:	17,885	7,518	10,358	9
	Office Totals:	37,928	19,318	18,583	27

Ward by Ward Report

2020 General Election

		5	DEM	REP	IND	
		Total Votes Cast	Robyn Vining	Bonnie Lee	Linda Boucher (write-in)	SCATTERING
MILWAUKEE	City of MILWAUKEE Ward 82	826	504	322	0	0
	City of MILWAUKEE Ward 85	930	611	319	0	0
	City of MILWAUKEE Ward 86	911	621	287	0	3
	City of MILWAUKEE Ward 87	579	417	162	0	0
	City of MILWAUKEE Ward 93	667	480	187	0	0
	City of WAUWATOSA Ward 1	1,289	885	402	0	2
	City of WAUWATOSA Ward 2	1,294	971	322	0	1
	City of WAUWATOSA Ward 3	1,375	914	459	0	2
	City of WAUWATOSA Ward 4	1,855	1,181	671	0	3
	City of WAUWATOSA Ward 13	713	503	210	0	0
	City of WAUWATOSA Ward 14	1,371	1,006	365	0	0
	City of WAUWATOSA Ward 15	1,470	1,109	361	0	0
	City of WAUWATOSA Ward 16	1,572	986	584	0	2
	City of WAUWATOSA Ward 17	1,340	692	648	0	0
	City of WAUWATOSA Ward 18	1,113	707	406	0	0
	City of WAUWATOSA Ward 19	1,284	795	489	0	0
	City of WAUWATOSA Ward 22	1,358	821	537	0	0
	City of WAUWATOSA Ward 23	1,193	635	557	0	1
	County Totals:	21,140	13,838	7,288	0	14
WAUKESHA	Town of BROOKFIELD Ward 9	304	121	183	0	0
	City of BROOKFIELD Ward 1	1,256	528	728	0	0
	City of BROOKFIELD Ward 2	1,352	569	782	1	0
	City of BROOKFIELD Ward 3	1,397	555	840	0	2
	City of BROOKFIELD Ward 4	760	298	462	0	0
	City of BROOKFIELD Ward 5	1,425	581	843	0	1
	City of BROOKFIELD Ward 6	799	296	500	0	3
	City of BROOKFIELD Ward 7	963	423	540	0	0
	City of BROOKFIELD Ward 8	1,434	632	802	0	0
	City of BROOKFIELD Ward 9	1,104	436	667	0	1
Report Generat	ed - 11/18/2020 11:45:34 AM				Page 23	of 188

Ward by Ward Report

		5	DEM	REP	IND	
		Total Votes Cast	Robyn Vining	Bonnie Lee	Linda Boucher (write-in)	SCATTERING
WAUKESHA	City of BROOKFIELD Ward 10	1,328	567	761	0	0
	City of BROOKFIELD Ward 11	1,202	582	620	0	0
	City of BROOKFIELD Ward 12	1,315	513	801	0	1
	City of BROOKFIELD Ward 13	1,263	497	766	0	0
	City of BROOKFIELD Ward 14	979	349	630	0	0
	City of BROOKFIELD Ward 15	1,068	413	655	0	0
	City of BROOKFIELD Ward 16	490	172	318	0	0
	County Totals:	18,439	7,532	10,898	1	8
	Office Totals:	39,579	21,370	18,186	1	22

Ward by Ward Report

2020 General Election

		Ţ,	DEM	REP	
		Total Votes Cast	Jessica Katzenmeyer	Joe Sanfelippo	SCATTERING
MILWAUKEE	City of WEST ALLIS Ward 7	1,146	631	514	1
	City of WEST ALLIS Ward 8	901	537	363	1
	City of WEST ALLIS Ward 9	1,265	689	572	4
	City of WEST ALLIS Ward 13	1,664	772	890	2
	City of WEST ALLIS Ward 14	881	498	382	1
	City of WEST ALLIS Ward 15	951	480	469	2
	City of WEST ALLIS Ward 16	972	467	503	2
	City of WEST ALLIS Ward 17	1,313	629	683	1
	City of WEST ALLIS Ward 18	1,522	722	798	2
	City of WEST ALLIS Ward 19	1,375	673	697	5
	City of WEST ALLIS Ward 21	1,238	637	599	2
	City of WEST ALLIS Ward 22	965	506	457	2
	City of WEST ALLIS Ward 23	1,398	625	773	0
	City of WEST ALLIS Ward 24	905	523	382	0
	City of WEST ALLIS Ward 25	1,339	585	753	1
	County Totals:	17,835	8,974	8,835	26
WAUKESHA	City of NEW BERLIN Ward 1	1,326	510	814	2
	City of NEW BERLIN Ward 2	952	353	599	0
	City of NEW BERLIN Ward 3	1,340	513	826	1
	City of NEW BERLIN Ward 4	1,137	441	693	3
	City of NEW BERLIN Ward 5	1,773	695	1,078	0
	City of NEW BERLIN Ward 6	496	255	239	2
	City of NEW BERLIN Ward 8	1,691	623	1,067	1
	City of NEW BERLIN Ward 9	1,475	585	890	0
	City of NEW BERLIN Ward 17	195	80	114	1
	City of NEW BERLIN Ward 22	1,317	547	767	3
	City of NEW BERLIN Ward 23	922	313	609	0
	City of NEW BERLIN Ward 25	849	245	602	2

Ward by Ward Report

2020 General Election

		7	DEM	REP	
		Total Votes Cast	Jessica Katzenmeyer	Joe Sanfelippo	SCATTERING
WAUKESHA	County Totals:	13,473	5,160	8,298	15
	Office Totals:	31,308	14,134	17,133	41

Report Generated - 11/18/2020 11:45:34 AM

Ward by Ward Report

2020 General Election

REPRESENTATIVE TO THE ASSEMBLY DISTRICT 16

		5	DEM	IND		
		Total Votes Cast	Kalan Haywood	Dennis C. Walton	SCATTERING	
MILWAUKEE	City of MILWAUKEE Ward 105	413	389	24	0	
	City of MILWAUKEE Ward 106	316	292	24	0	
	City of MILWAUKEE Ward 107	594	563	31	0	
	City of MILWAUKEE Ward 108	587	549	35	3	
	City of MILWAUKEE Ward 109	609	571	37	1	
	City of MILWAUKEE Ward 110	329	310	19	0	
	City of MILWAUKEE Ward 111	461	425	36	0	
	City of MILWAUKEE Ward 138	1,835	1,648	184	3	
	City of MILWAUKEE Ward 139	1,250	1,097	146	7	
	City of MILWAUKEE Ward 141	542	507	35	0	
	City of MILWAUKEE Ward 142	603	556	44	3	
	City of MILWAUKEE Ward 143	445	416	29	0	
	City of MILWAUKEE Ward 144	333	304	28	1	
	City of MILWAUKEE Ward 145	203	189	14	0	
	City of MILWAUKEE Ward 147	690	650	39	1	
	City of MILWAUKEE Ward 148	525	494	31	0	
	City of MILWAUKEE Ward 149	641	589	50	2	
	City of MILWAUKEE Ward 150	549	499	46	4	
	City of MILWAUKEE Ward 151	386	352	33	1	
	City of MILWAUKEE Ward 152	333	308	25	0	
	City of MILWAUKEE Ward 170	356	317	38	1	
	City of MILWAUKEE Ward 173	577	539	37	1	
	City of MILWAUKEE Ward 174	802	752	48	2	
	City of MILWAUKEE Ward 175	535	492	43	0	
	City of MILWAUKEE Ward 176	670	616	53	1	
	City of MILWAUKEE Ward 177	2,018	1,657	358	3	
	City of MILWAUKEE Ward 187	684	540	138	6	
	City of MILWAUKEE Ward 188	520	401	117	2	
	City of MILWAUKEE Ward 189	725	607	114	4	

Report Generated - 11/18/2020 11:45:34 AM

Page 27 of 188

Ward by Ward Report

		5	DEM	IND	
		Total Votes Cast	Kalan Haywood	Dennis C. Walton	SCATTERING
MILWAUKEE	City of MILWAUKEE Ward 190	838	652	183	3
	City of MILWAUKEE Ward 191	498	383	114	1
	County Totals:	19,867	17,664	2,153	50
	Office Totals:	19,867	17,664	2,153	50

Ward by Ward Report

2020 General Election

REPRESENTATIVE TO THE ASSEMBLY DISTRICT 17

		5	DEM	REP		
		Total Votes Cast	Supreme Moore Omokunde	Abie Eisenbach	SCATTERING	
MILWAUKEE	City of MILWAUKEE Ward 44	875	802	72	1	
	City of MILWAUKEE Ward 64	1,153	1,094	57	2	
	City of MILWAUKEE Ward 65	931	887	44	0	
	City of MILWAUKEE Ward 66	548	524	24	0	
	City of MILWAUKEE Ward 67	511	482	29	0	
	City of MILWAUKEE Ward 68	917	831	86	0	
	City of MILWAUKEE Ward 69	779	740	37	2	
	City of MILWAUKEE Ward 70	1,117	1,050	67	0	
	City of MILWAUKEE Ward 71	659	612	47	0	
	City of MILWAUKEE Ward 72	891	823	68	0	
	City of MILWAUKEE Ward 73	928	834	92	2	
	City of MILWAUKEE Ward 74	646	585	61	0	
	City of MILWAUKEE Ward 75	666	545	121	0	
	City of MILWAUKEE Ward 76	642	578	64	0	
	City of MILWAUKEE Ward 77	596	502	92	2	
	City of MILWAUKEE Ward 83	969	604	364	1	
	City of MILWAUKEE Ward 84	675	426	248	1	
	City of MILWAUKEE Ward 88	783	575	207	1	
	City of MILWAUKEE Ward 89	974	706	266	2	
	City of MILWAUKEE Ward 90	930	702	226	2	
	City of MILWAUKEE Ward 91	1,236	1,106	130	0	
	City of MILWAUKEE Ward 92	1,303	1,002	296	5	
	City of MILWAUKEE Ward 94	420	393	26	1	
	City of MILWAUKEE Ward 95	515	478	37	0	
	City of MILWAUKEE Ward 96	949	799	150	0	
	City of MILWAUKEE Ward 97	908	642	263	3	
	City of MILWAUKEE Ward 98	642	605	36	1	
	City of MILWAUKEE Ward 99	1,023	924	97	2	
	City of MILWAUKEE Ward 161	181	174	7	0	

Page 29 of 188

Ward by Ward Report

		5	DEM	REP	
		Total Votes Cast	Supreme Moore Omokunde	Abie Eisenbach	SCATTERING
MILWAUKEE	City of MILWAUKEE Ward 162	330	308	22	0
	City of MILWAUKEE Ward 163	581	546	34	1
	City of MILWAUKEE Ward 164	759	667	92	0
	City of MILWAUKEE Ward 165	744	611	131	2
	City of MILWAUKEE Ward 166	308	261	45	2
	County Totals:	26,089	22,418	3,638	33
	Office Totals:	26,089	22,418	3,638	33

Ward by Ward Report

2020 General Election

REPRESENTATIVE TO THE ASSEMBLY DISTRICT 18

		5	DEM	
		Total Votes Cast	Evan Goyke	SCATTERING
MILWAUKEE	City of MILWAUKEE Ward 100	560	558	2
	City of MILWAUKEE Ward 101	839	835	4
	City of MILWAUKEE Ward 102	1,027	1,021	6
	City of MILWAUKEE Ward 103	1,126	1,120	6
	City of MILWAUKEE Ward 104	924	921	3
	City of MILWAUKEE Ward 153	599	596	3
	City of MILWAUKEE Ward 154	472	468	4
	City of MILWAUKEE Ward 155	405	403	2
	City of MILWAUKEE Ward 156	631	627	4
	City of MILWAUKEE Ward 157	442	436	6
	City of MILWAUKEE Ward 158	422	419	3
	City of MILWAUKEE Ward 159	398	393	5
	City of MILWAUKEE Ward 160	528	525	3
	City of MILWAUKEE Ward 167	703	699	4
	City of MILWAUKEE Ward 168	1,287	1,266	21
	City of MILWAUKEE Ward 169	393	389	4
	City of MILWAUKEE Ward 171	122	121	1
	City of MILWAUKEE Ward 172	361	356	5
	City of MILWAUKEE Ward 192	736	724	12
	City of MILWAUKEE Ward 193	465	462	3
	City of MILWAUKEE Ward 194	438	431	7
	City of MILWAUKEE Ward 195	367	362	5
	City of MILWAUKEE Ward 196	637	626	11
	City of MILWAUKEE Ward 197	256	255	1
	City of MILWAUKEE Ward 198	515	512	3
	City of MILWAUKEE Ward 199	421	420	1
	City of MILWAUKEE Ward 200	336	333	3
	City of MILWAUKEE Ward 201	299	298	1
	City of MILWAUKEE Ward 202	664	649	15

Report Generated - 11/18/2020 11:45:34 AM

Page 31 of 188

Ward by Ward Report

		7	DEM		
		Total Votes Cast	Evan Goyke	SCATTERING	
MILWAUKEE	City of MILWAUKEE Ward 203	858	845	13	
	City of MILWAUKEE Ward 204	748	737	11	
	City of MILWAUKEE Ward 205	618	607	11	
	City of MILWAUKEE Ward 214	367	361	6	
	County Totals:	18,964	18,775	189	
	Office Totals:	18,964	18,775	189	

Ward by Ward Report

2020 General Election

REPRESENTATIVE TO THE ASSEMBLY DISTRICT 19

		7	DEM	REP	
		Total Votes Cast	Jonathan Brostoff	Helmut Fritz	SCATTERING
MILWAUKEE	City of MILWAUKEE Ward 126	866	792	72	2
	City of MILWAUKEE Ward 127	1,212	991	216	5
	City of MILWAUKEE Ward 128	1,271	1,029	240	2
	City of MILWAUKEE Ward 129	945	765	177	3
	City of MILWAUKEE Ward 130	342	255	86	1
	City of MILWAUKEE Ward 131	1,099	811	287	1
	City of MILWAUKEE Ward 132	1,558	1,161	395	2
	City of MILWAUKEE Ward 133	795	690	105	0
	City of MILWAUKEE Ward 134	874	744	129	1
	City of MILWAUKEE Ward 135	1,236	1,050	184	2
	City of MILWAUKEE Ward 136	856	717	139	0
	City of MILWAUKEE Ward 137	646	552	92	2
	City of MILWAUKEE Ward 178	1,667	1,310	357	0
	City of MILWAUKEE Ward 179	1,497	1,267	227	3
	City of MILWAUKEE Ward 180	1,134	888	246	0
	City of MILWAUKEE Ward 181	1,584	1,191	392	1
	City of MILWAUKEE Ward 182	1,566	1,267	294	5
	City of MILWAUKEE Ward 183	2,361	1,768	591	2
	City of MILWAUKEE Ward 184	1,434	1,053	376	5
	City of MILWAUKEE Ward 185	1,948	1,412	534	2
	City of MILWAUKEE Ward 186	2,449	1,630	816	3
	City of MILWAUKEE Ward 241	1,260	996	263	1
	City of MILWAUKEE Ward 242	894	726	166	2
	City of MILWAUKEE Ward 243	1,057	820	235	2
	City of MILWAUKEE Ward 244	832	679	153	0
	City of MILWAUKEE Ward 245	684	529	153	2
	City of MILWAUKEE Ward 246	1,228	1,006	222	0
	City of MILWAUKEE Ward 247	617	469	148	0
	City of MILWAUKEE Ward 248	1,227	984	240	3

Page 33 of 188

Ward by Ward Report

2020 General Election

		2	DEM	REP		
		Total Votes Cast	Jonathan Brostoff	Helmut Fritz	SCATTERING	
JKEE	County Totals:	35,139	27,552	7,535	52	
	Office Totals:	35,139	27,552	7,535	52	

MILWAUKEE

Ward by Ward Report

2020 General Election

		Ъ	DEM	
		Total Votes Cast	Christine M. Sinicki	SCATTERING
MILWAUKEE	City of CUDAHY Wards 1-3	1,418	1,363	55
	City of CUDAHY Wards 4-6	1,263	1,212	51
	City of CUDAHY Wards 7-9	1,131	1,067	64
	City of CUDAHY Wards 10-12	1,247	1,208	39
	City of CUDAHY Wards 13-15	1,448	1,415	33
	City of MILWAUKEE Ward 293	576	564	12
	City of MILWAUKEE Ward 294	484	470	14
	City of MILWAUKEE Ward 295	626	605	21
	City of MILWAUKEE Ward 296	787	764	23
	City of MILWAUKEE Ward 297	687	673	14
	City of MILWAUKEE Ward 298	588	585	3
	City of MILWAUKEE Ward 299	750	734	16
	City of MILWAUKEE Ward 300	1,030	1,010	20
	City of MILWAUKEE Ward 301	905	879	26
	City of MILWAUKEE Ward 302	598	579	19
	City of MILWAUKEE Ward 303	862	839	23
	City of MILWAUKEE Ward 304	685	665	20
	City of MILWAUKEE Ward 305	702	677	25
	City of MILWAUKEE Ward 313	1,213	1,170	43
	City of MILWAUKEE Ward 314	444	417	27
	City of MILWAUKEE Ward 315	647	618	29
	City of MILWAUKEE Ward 316	559	539	20
	City of MILWAUKEE Ward 317	670	654	16
	City of ST. FRANCIS Wards 1-4	1,227	1,183	44
	City of ST. FRANCIS Wards 5-8	1,316	1,273	43
	City of ST. FRANCIS Wards 9-12	1,629	1,587	42
	County Totals:	23,492	22,750	742
	Office Totals:	23,492	22,750	742

Ward by Ward Report

2020 General Election

		5	DEM	REP	
		Total Votes Cast	Erik Brooks	Jessie Rodriguez	SCATTERING
MILWAUKEE	City of FRANKLIN Ward 12	829	320	509	0
	City of FRANKLIN Ward 15B	375	157	217	1
	City of OAK CREEK Wards 1-3	3,444	1,573	1,871	0
	City of OAK CREEK Wards 4-6	3,369	1,636	1,731	2
	City of OAK CREEK Wards 7-9	3,366	1,480	1,885	1
	City of OAK CREEK Wards 10-12	3,700	1,467	2,227	6
	City of OAK CREEK Wards 13-15	3,592	1,354	2,237	1
	City of OAK CREEK Wards 16-19	2,836	1,445	1,389	2
	City of SOUTH MILWAUKEE Wards 1-4	2,763	1,407	1,353	3
	City of SOUTH MILWAUKEE Wards 5-8	2,395	1,165	1,225	5
	City of SOUTH MILWAUKEE Wards 9-12	3,105	1,401	1,699	5
	City of SOUTH MILWAUKEE Wards 13-16	2,692	1,303	1,386	3
	County Totals:	32,466	14,708	17,729	29
	Office Totals:	32,466	14,708	17,729	29

Ward by Ward Report

2020 General Election

		7	REP	
		Total Votes Cast	Janel Brandtjen	SCATTERING
MILWAUKEE	City of MILWAUKEE Ward 33	1,199	1,070	129
	City of MILWAUKEE Ward 34	598	534	64
	County Totals:	1,797	1,604	193
WASHINGTON	Town of ERIN Wards 1-4	2,211	2,211	0
	Village of RICHFIELD Wards 1-2	1,618	1,618	0
	Village of RICHFIELD Wards 3,10	550	550	0
	Village of RICHFIELD Wards 7-9	1,894	1,894	0
	County Totals:	6,273	6,273	0
WAUKESHA	Town of LISBON Wards 1,6	2,087	2,039	48
	Town of LISBON Ward 2	1,179	1,164	15
	Town of LISBON Wards 4-5	2,081	2,050	31
	Village of BUTLER Wards 1-3	776	736	40
	Village of LANNON Wards 1-2	705	683	22
	Village of MENOMONEE FALLS Ward 1	1,099	1,071	28
	Village of MENOMONEE FALLS Ward 2	664	643	21
	Village of MENOMONEE FALLS Ward 3	920	887	33
	Village of MENOMONEE FALLS Ward 4	494	456	38
	Village of MENOMONEE FALLS Ward 10	694	661	33
	Village of MENOMONEE FALLS Ward 11	620	582	38
	Village of MENOMONEE FALLS Ward 12	489	467	22
	Village of MENOMONEE FALLS Ward 13	986	933	53
	Village of MENOMONEE FALLS Ward 14	1,064	1,021	43
	Village of MENOMONEE FALLS Ward 15	1,023	994	29
	Village of MENOMONEE FALLS Ward 16	579	557	22
	Village of MENOMONEE FALLS Ward 17	1,063	1,005	58
	Village of MENOMONEE FALLS Ward 18	967	905	62
	Village of MENOMONEE FALLS Ward 19	1,030	980	50
	Village of MENOMONEE FALLS Ward 20	988	939	49

Ward by Ward Report

		7	REP	
		Total Votes Cast	Janel Brandtjen	SCATTERING
WAUKESHA	Village of MENOMONEE FALLS Ward 21	1,063	1,017	46
	Village of MENOMONEE FALLS Ward 22	757	714	43
	Village of MENOMONEE FALLS Ward 23	1,001	957	44
	Village of MERTON Wards 5-6	77	75	2
	Village of SUSSEX Wards 9-12	99	95	4
	CITY OF MILWAUKEE Ward 319	0	0	0
	County Totals:	22,505	21,631	874
	Office Totals:	30,575	29,508	1,067

Ward by Ward Report

2020 General Election

REPRESENTATIVE TO THE ASSEMBLY DISTRICT 23

		7 _	DEM	REP	
		Total Votes Cast	Deb Andraca	Jim Ott	SCATTERING
MILWAUKEE	Village of BAYSIDE Wards 1,3	1,028	672	356	0
	Village of BAYSIDE Wards 1S,3S	67	43	24	0
	Village of BAYSIDE Wards 2,4	1,250	859	391	0
	Village of BAYSIDE Ward 5	693	465	228	0
	Village of FOX POINT Wards 1-4	2,166	1,374	789	3
	Village of FOX POINT Wards 5-9	2,725	1,830	894	1
	Village of WHITEFISH BAY Wards 1-2	1,583	915	667	1
	Village of WHITEFISH BAY Wards 3-4	1,480	938	542	0
	Village of WHITEFISH BAY Wards 5-6	1,642	1,035	606	1
	Village of WHITEFISH BAY Ward 7	815	562	253	0
	Village of WHITEFISH BAY Wards 8,10	1,812	1,240	569	3
	Village of WHITEFISH BAY Wards 9,11	1,584	1,142	440	2
	Village of WHITEFISH BAY Ward 12	971	610	360	1
	County Totals:	17,816	11,685	6,119	12
OZAUKEE	Town of GRAFTON Wards 1-2,5	1,471	431	1,038	2
	Town of GRAFTON Wards 3-4	1,590	575	1,014	1
	VILLAGE OF BAYSIDE Ward 6	89	51	38	0
	Village of GRAFTON Wards 1-2	1,119	406	713	0
	Village of GRAFTON Wards 3-4	1,100	433	665	2
	Village of GRAFTON Wards 5-6	1,359	614	745	0
	Village of GRAFTON Wards 7-8	1,027	373	653	1
	Village of GRAFTON Wards 9-10	1,037	433	602	2
	Village of GRAFTON Wards 11-12	1,041	356	685	0
	Village of GRAFTON Wards 13-14	1,114	481	633	0
	Village of THIENSVILLE Wards 1-2	1,267	537	729	1
	Village of THIENSVILLE Wards 3-4	951	429	521	1
	City of MEQUON Ward 1	1,556	670	885	1
	City of MEQUON Wards 3-4	2,107	875	1,231	1
	City of MEQUON Wards 5,7B	941	348	591	2
Report Generat	ed - 11/18/2020 11:45:34 AM				Page 39

Report Generated - 11/18/2020 11:45:34 AM

Page 39 of 188

Ward by Ward Report

			5	DEM	REP	
			Total Votes Cast	Deb Andraca	Jim Ott	SCATTERING
OZAUKEE	City of MEQUON Wards 11-12		1,609	676	931	2
	City of MEQUON Ward 15		895	439	456	0
	City of MEQUON Ward 18		607	259	347	1
	City of MEQUON Wards 19-21		2,114	981	1,132	1
		County Totals:	22,994	9,367	13,609	18
		Office Totals:	40,810	21,052	19,728	30

Ward by Ward Report

2020 General Election


REPRESENTATIVE TO THE ASSEMBLY DISTRICT 24

		7	DEM	REP	
		Total Votes Cast	Emily Siegrist	Dan Knodl	SCATTERING
MILWAUKEE	Village of BROWN DEER Wards 1-2	2,426	1,827	595	4
	Village of BROWN DEER Wards 3-4	2,432	1,637	791	4
	Village of BROWN DEER Wards 5-6	2,394	1,687	705	2
	Village of RIVER HILLS Wards 1-3	1,239	637	601	1
	City of GLENDALE Wards 3,9	1,510	1,023	486	1
	City of GLENDALE Wards 4,10	1,621	1,113	508	0
	City of GLENDALE Wards 5,11	1,287	899	388	0
	City of GLENDALE Ward 8	517	327	189	1
	County Totals:	13,426	9,150	4,263	13
OZAUKEE	City of MEQUON Ward 2	586	189	397	0
	City of MEQUON Wards 6-7A	1,447	534	912	1
	City of MEQUON Wards 8-10	2,457	1,166	1,289	2
	City of MEQUON Wards 13-14	1,257	545	712	0
	City of MEQUON Wards 16-17	1,587	755	832	0
	County Totals:	7,334	3,189	4,142	3
WASHINGTON	Town of GERMANTOWN Ward 1	179	58	121	0
	Village of GERMANTOWN Wards 1,8,10-11	3,393	1,082	2,311	0
	Village of GERMANTOWN Wards 2,5-7	3,322	1,255	2,067	0
	Village of GERMANTOWN Wards 3-4,9,16-17	3,229	1,109	2,120	0
	Village of GERMANTOWN Wards 12-15	3,509	1,146	2,363	0
	CITY OF MILWAUKEE Ward 318	0	0	0	0
	County Totals:	13,632	4,650	8,982	0
WAUKESHA	Village of MENOMONEE FALLS Ward 5	920	375	545	0
	Village of MENOMONEE FALLS Ward 6	1,252	533	718	1
	Village of MENOMONEE FALLS Ward 7	507	174	333	0
	Village of MENOMONEE FALLS Ward 8	1,008	440	566	2
	Village of MENOMONEE FALLS Ward 9	940	413	526	1
	County Totals:	4,627	1,935	2,688	4

Report Generated - 11/18/2020 11:45:34 AM

Page 41 of 188

Ward by Ward Report



Ward by Ward Report

2020 General Election

		7.	DEM	REP	
		Total Votes Cast	Kerry Trask	Paul Tittl	SCATTERING
CALUMET	Town of CHARLESTOWN Ward 1	487	124	363	0
	Town of CHILTON Wards 1-3	697	144	553	0
	Town of RANTOUL Ward 1	461	83	378	0
	Village of HILBERT Wards 1-2	587	115	472	0
	Village of POTTER Ward 1	155	26	129	0
	City of CHILTON Wards 1-5	1,935	625	1,310	0
	County Totals:	4,322	1,117	3,205	0
MANITOWOC	Town of CATO Wards 1-2	1,003	256	746	1
	Town of EATON Ward 1	543	130	413	0
	Town of LIBERTY Wards 1-2	818	199	617	2
	Town of MANITOWOC Wards 1-2	674	225	449	0
	Town of MANITOWOC RAPIDS Wards 1-5	1,546	435	1,111	0
	Town of MAPLE GROVE Ward 1	478	87	391	0
	Town of MEEME Wards 1,4	546	149	396	1
	Town of NEWTON Wards 1-3	1,439	376	1,062	1
	Town of ROCKLAND Wards 1-2	578	119	459	0
	Village of REEDSVILLE Wards 1-3	591	156	435	0
	Village of ST. NAZIANZ Ward 1	371	97	274	0
	Village of VALDERS Ward 1	525	142	383	0
	Village of WHITELAW Ward 1	445	117	327	1
	City of MANITOWOC Wards 1-2	1,470	685	784	1
	City of MANITOWOC Wards 3-4,22	1,780	779	999	2
	City of MANITOWOC Wards 5-6	1,500	773	726	1
	City of MANITOWOC Wards 7-8	1,026	487	536	3
	City of MANITOWOC Wards 9-10,29	1,568	667	901	0
	City of MANITOWOC Wards 11-12	1,821	811	1,010	0
	City of MANITOWOC Wards 13-14,31	1,319	549	768	2
	City of MANITOWOC Wards 15-16	2,062	823	1,237	2

Ward by Ward Report

		7	DEM	REP	
		Total Votes Cast	Kerry Trask	Paul Tittl	SCATTERING
MANITOWOC	City of MANITOWOC Wards 17-18,21,23- 26,28,32	1,580	655	925	0
	City of MANITOWOC Wards 19-20,27,30	2,309	869	1,439	1
	County Totals:	25,992	9,586	16,388	18
	Office Totals:	30,314	10,703	19,593	18

Ward by Ward Report

2020 General Election

		Ţ,	DEM	REP	
		Total Votes Cast	Mary Lynne Donohue	Terry Katsma	SCATTERING
SHEBOYGAN	Town of HOLLAND Wards 1-3	1,606	349	1,255	2
	Town of LIMA Wards 1-4	1,912	446	1,466	0
	Town of SHERMAN Wards 1-2	976	214	762	0
	Town of WILSON Wards 1-4	2,424	925	1,498	1
	Village of ADELL Ward 1	278	54	224	0
	Village of CEDAR GROVE Wards 1-3	1,313	255	1,056	2
	Village of OOSTBURG Wards 1-4	2,004	295	1,708	1
	Village of RANDOM LAKE Wards 1-2	975	268	707	0
	City of SHEBOYGAN Ward 6	275	151	124	0
	City of SHEBOYGAN Ward 7	116	60	56	0
	City of SHEBOYGAN Ward 8	495	250	245	0
	City of SHEBOYGAN Ward 13	1,221	778	442	1
	City of SHEBOYGAN Ward 14	747	481	265	1
	City of SHEBOYGAN Ward 15	473	278	193	2
	City of SHEBOYGAN Ward 16	907	485	422	0
	City of SHEBOYGAN Ward 17	762	402	360	0
	City of SHEBOYGAN Ward 18	800	465	334	1
	City of SHEBOYGAN Ward 19	1,132	565	566	1
	City of SHEBOYGAN Ward 20	933	524	409	0
	City of SHEBOYGAN Ward 21	474	262	211	1
	City of SHEBOYGAN Ward 22	1,365	741	622	2
	City of SHEBOYGAN Ward 23	1,416	694	720	2
	City of SHEBOYGAN Ward 24	1,370	730	639	1
	City of SHEBOYGAN Ward 25	1,003	510	492	1
	City of SHEBOYGAN Ward 26	1,051	496	553	2
	City of SHEBOYGAN FALLS Wards 1-9	4,897	1,997	2,895	5
	County Totals:	30,925	12,675	18,224	26
	Office Totals:	30,925	12,675	18,224	26

Ward by Ward Report

2020 General Election

		5.		
		Total Votes Cast	Tyler Vorpagel	SCATTERING
CALUMET	CITY OF KIEL Ward 7	146	146	0
	County Totals:	146	146	0
MANITOWOC	Town of CENTERVILLE Ward 1	330	326	4
	Town of MEEME Wards 2-3	325	320	5
	Town of SCHLESWIG Wards 1-2	1,081	1,070	11
	Village of CLEVELAND Wards 1-2	653	643	10
	City of KIEL Wards 1-6,8-9,11	1,765	1,740	25
	County Totals:	4,154	4,099	55
SHEBOYGAN	Town of HERMAN Wards 1-3	899	882	17
	Town of MOSEL Ward 1	402	392	10
	Town of PLYMOUTH Wards 1-4	1,751	1,699	52
	Town of RHINE Wards 1-3	1,253	1,223	30
	Town of SHEBOYGAN Wards 1-10	4,010	3,915	95
	Town of SHEBOYGAN FALLS Wards 1-3	957	950	7
	Village of ELKHART LAKE Wards 1-2	563	542	21
	Village of GLENBEULAH Ward 1	241	228	13
	Village of HOWARDS GROVE Wards 1-4	1,752	1,733	19
	Village of KOHLER Wards 1-3	1,113	1,077	36
	City of PLYMOUTH Wards 1-12	4,059	3,967	92
	City of SHEBOYGAN Ward 1	969	929	40
	City of SHEBOYGAN Ward 2	720	687	33
	City of SHEBOYGAN Ward 3	667	625	42
	City of SHEBOYGAN Ward 4	590	564	26
	City of SHEBOYGAN Ward 5	809	777	32
	City of SHEBOYGAN Ward 9	81	78	3
	City of SHEBOYGAN Ward 10	638	612	26
	City of SHEBOYGAN Ward 11	579	525	54
	City of SHEBOYGAN Ward 12	544	521	23

Ward by Ward Report

		5	REP	
		Total Votes Cast	Tyler Vorpagel	SCATTERING
SHEBOYGAN	City of SHEBOYGAN Ward 27	0	0	0
	City of SHEBOYGAN Ward 28	0	0	0
	City of SHEBOYGAN Ward 29	0	0	0
	City of SHEBOYGAN Ward 30	0	0	0
	City of SHEBOYGAN Ward 31	0	0	0
	City of SHEBOYGAN FALLS Wards 10-11	55	52	3
	County Totals:	22,652	21,978	674
	Office Totals:	26,952	26,223	729

Ward by Ward Report

2020 General Election

REPRESENTATIVE TO THE ASSEMBLY DISTRICT 28

		5	DEM	REP	
		Total Votes Cast	Kim Butler	Gae Magnafici	SCATTERING
BURNETT	Town of ANDERSON Ward 1	255	67	188	0
	Town of DANIELS Ward 1	402	124	278	0
	Town of GRANTSBURG Wards 1-3	666	205	461	0
	Town of LINCOLN Ward 1	193	53	140	0
	Town of MEENON Wards 1-3	637	202	435	0
	Town of SIREN Wards 1-2	604	218	386	0
	Town of TRADE LAKE Wards 1-2	593	213	380	0
	Town of WEST MARSHLAND Wards 1-2	216	52	164	0
	Town of WOOD RIVER Wards 1-3	572	143	429	0
	Village of GRANTSBURG Wards 1-3	694	231	463	0
	Village of SIREN Wards 1-2	408	163	245	0
	Village of WEBSTER Wards 1-2	312	130	182	0
	County Totals:	5,552	1,801	3,751	0
POLK	Town of ALDEN Wards 1-4	1,776	611	1,165	0
	Town of APPLE RIVER Wards 1-2	662	229	433	0
	Town of BALSAM LAKE Wards 1-2	897	301	596	0
	Town of BEAVER Ward 1	510	186	324	0
	Town of BLACK BROOK Wards 1-2	845	271	574	0
	Town of BONE LAKE Ward 1	421	167	254	0
	Town of CLAM FALLS Ward 1	312	120	192	0
	Town of CLAYTON Ward 1	549	194	355	0
	Town of EUREKA Wards 1-2	1,071	351	720	0
	Town of FARMINGTON Wards 1-2	1,202	383	819	0
	Town of GARFIELD Wards 1-3	990	337	653	0
	Town of GEORGETOWN Wards 1-2	613	251	362	0
	Town of LAKETOWN Ward 1	601	228	373	0
	Town of LINCOLN Wards 1-4	1,387	490	897	0
	Town of LORAIN Ward 1	194	64	130	0
	Town of LUCK Wards 1-2	525	203	322	0
Report Genera	ated - 11/18/2020 11:45:34 AM				Page 48 of 1

Report Generated - 11/18/2020 11:45:34 AM

Page 48 of 188

Ward by Ward Report

		5	DEM	REP	
		Total Votes Cast	Kim Butler	Gae Magnafici	SCATTERING
POLK	Town of MILLTOWN Wards 1-2	739	269	470	0
	Town of OSCEOLA Wards 1-5	1,890	657	1,233	0
	Town of ST. CROIX FALLS Wards 1-2	720	259	461	0
	Town of STERLING Ward 1	395	125	270	0
	Town of WEST SWEDEN Ward 1	429	169	260	0
	Village of BALSAM LAKE Wards 1-2	491	164	327	0
	Village of CENTURIA Ward 1	342	109	233	0
	Village of CLAYTON Ward 1	222	68	154	0
	Village of DRESSER Ward 1	457	142	315	0
	Village of FREDERIC Wards 1-2	559	240	319	0
	Village of LUCK Wards 1-2	577	250	327	0
	Village of MILLTOWN Ward 1	448	154	294	0
	Village of OSCEOLA Wards 1-3	1,487	653	834	0
	VILLAGE OF TURTLE LAKE Ward 2B	0	0	0	0
	City of AMERY Wards 1-5	1,524	673	851	0
	City of ST. CROIX FALLS Wards 1-4	1,251	617	634	0
	County Totals:	24,086	8,935	15,151	0
ST. CROIX	Town of SOMERSET Wards 1-6	2,810	949	1,860	1
	Village of SOMERSET Wards 1-4	1,463	545	916	2
	County Totals:	4,273	1,494	2,776	3
	Office Totals:	33,911	12,230	21,678	3

Ward by Ward Report

2020 General Election

REPRESENTATIVE TO THE ASSEMBLY DISTRICT 29

		7.	DEM	REP	
		Total Votes Cast	John Rocco Calabrese	Clint Moses	SCATTERING
DUNN	Town of LUCAS Ward 1	471	144	327	0
	Town of MENOMONIE Wards 1-3	1,888	750	1,138	0
	Town of STANTON Ward 1	503	146	357	0
	Town of TIFFANY Wards 1-2	376	96	280	0
	Village of BOYCEVILLE Ward 1	499	166	333	0
	Village of DOWNING Ward 1	118	30	88	0
	Village of KNAPP Ward 1	245	58	187	0
	City of MENOMONIE Wards 1-2	1,778	859	919	0
	City of MENOMONIE Wards 3-4	899	511	388	0
	City of MENOMONIE Wards 5,7	637	338	299	0
	City of MENOMONIE Ward 6	600	345	255	0
	City of MENOMONIE Wards 8-9	1,281	726	555	0
	City of MENOMONIE Wards 10-11	1,674	982	692	0
	County Totals:	10,969	5,151	5,818	0
ST. CROIX	Town of BALDWIN Wards 1-2	601	165	436	0
	Town of CADY Ward 1	496	133	363	0
	Town of CYLON Ward 1	402	97	305	0
	Town of EAU GALLE Wards 1-2	745	228	517	0
	Town of EMERALD Ward 1	508	160	348	0
	Town of ERIN PRAIRIE Ward 1	434	142	292	0
	Town of GLENWOOD Ward 1	454	115	339	0
	Town of HAMMOND Wards 1-3	1,499	428	1,068	3
	Town of PLEASANT VALLEY Ward 1	340	125	215	0
	Town of RICHMOND Wards 1-2	1,238	426	812	0
	Town of RUSH RIVER Ward 1	319	106	213	0
	Town of SPRINGFIELD Ward 1	577	184	393	0
	Town of STANTON Ward 1	554	204	349	1
	Town of STAR PRAIRIE Wards 1-6	2,181	688	1,492	1
	Village of BALDWIN Wards 1-6	2,163	863	1,299	1
Report Genera	ated - 11/18/2020 11:45:34 AM				Page 50 o

Report Generated - 11/18/2020 11:45:34 AM

Page 50 of 188

Ward by Ward Report

		7	DEM	REP	
		Total Votes Cast	John Rocco Calabrese	Clint Moses	SCATTERING
ST. CROIX	Village of DEER PARK Ward 1	124	28	96	0
	Village of HAMMOND Wards 1-4	1,003	417	583	3
	Village of STAR PRAIRIE Ward 1	353	127	226	0
	Village of WILSON Ward 1	113	30	83	0
	Village of WOODVILLE Wards 1-2	688	252	436	0
	City of GLENWOOD CITY Wards 1-2	637	187	449	1
	City of NEW RICHMOND Wards 1-6	2,483	1,062	1,421	0
	City of NEW RICHMOND Wards 7-12	2,602	1,191	1,408	3
	County Totals:	20,514	7,358	13,143	13
	Office Totals:	31,483	12,509	18,961	13

Ward by Ward Report

2020 General Election

		7.	DEM	REP	
		Total Votes Cast	Sarah Yacoub	Shannon Zimmerman	SCATTERING
PIERCE	Town of RIVER FALLS Wards 1-3	1,512	673	837	2
	City of RIVER FALLS Ward 5	331	162	169	0
	City of RIVER FALLS Wards 6-8	2,062	1,185	877	0
	City of RIVER FALLS Wards 9-11	1,244	660	584	0
	City of RIVER FALLS Wards 12-14	1,679	863	816	0
	County Totals:	6,828	3,543	3,283	2
ST. CROIX	Town of HUDSON Wards 1-14	5,637	2,130	3,499	8
	Town of KINNICKINNIC Wards 1-3	1,195	441	752	2
	Town of RICHMOND Wards 3-5	1,086	378	706	2
	Town of ST. JOSEPH Wards 1-6	2,826	1,114	1,712	0
	Town of TROY Wards 1-7	3,788	1,464	2,322	2
	Town of WARREN Wards 1-3	1,126	376	748	2
	Village of NORTH HUDSON Wards 1-6	2,522	1,114	1,405	3
	Village of ROBERTS Wards 1-4	1,100	428	670	2
	City of HUDSON Wards 1-2	1,100	513	586	1
	City of HUDSON Wards 3-4	2,003	883	1,119	1
	City of HUDSON Wards 5-6	1,327	667	659	1
	City of HUDSON Wards 7-8	1,588	748	840	0
	City of HUDSON Wards 9-10	1,339	763	575	1
	City of HUDSON Wards 11-12	1,311	648	662	1
	CITY OF RIVER FALLS Wards 1-4,15	2,286	1,112	1,173	1
	County Totals:	30,234	12,779	17,428	27
	Office Totals:	37,062	16,322	20,711	29

Ward by Ward Report

2020 General Election

REPRESENTATIVE TO THE ASSEMBLY DISTRICT 31

		7	DEM	REP	
		Total Votes Cast	Elizabeth Lochner-Abel	Amy Loudenbeck	SCATTERING
ROCK	Town of BELOIT Wards 7-10	1,743	767	976	0
	Town of BRADFORD Wards 1-2	600	180	420	0
	Town of CLINTON Ward 1	529	128	401	0
	Town of HARMONY Ward 1	547	261	286	0
	Town of HARMONY Wards 2-5	1,170	529	638	3
	Town of JOHNSTOWN Ward 1	488	183	304	1
	Town of LA PRAIRIE Ward 1	347	121	226	0
	Town of LA PRAIRIE Ward 2	140	46	94	0
	Town of TURTLE Wards 1,4	653	281	371	1
	Town of TURTLE Wards 2-3	901	264	637	0
	Village of CLINTON Wards 1-3	1,071	375	695	1
	City of BELOIT Ward 20	525	289	234	2
	City of BELOIT Ward 21	700	404	293	3
	City of BELOIT Ward 22	706	355	351	0
	City of BELOIT Ward 23	1,306	641	665	0
	City of BELOIT Ward 24	715	379	335	1
	City of BELOIT Ward 25	0	0	0	0
	City of JANESVILLE Ward 20	659	301	358	0
	City of JANESVILLE Ward 21	1,354	687	666	1
	City of JANESVILLE Ward 22	1,515	695	818	2
	City of JANESVILLE Ward 23	754	393	360	1
	City of JANESVILLE Ward 26	0	0	0	0
	City of JANESVILLE Ward 29	31	19	12	0
	City of JANESVILLE Ward 34	0	0	0	0
	County Totals:	16,454	7,298	9,140	16
WALWORTH	Town of DARIEN Wards 1-3	913	258	654	1
	Town of RICHMOND Wards 1-3	1,180	438	742	0
	Town of SHARON Ward 1	547	159	388	0
	Town of SUGAR CREEK Wards 1-5	2,430	791	1,639	0
Report Generat	ed - 11/18/2020 11:45:34 AM				Page 53 of 18

Report Generated - 11/18/2020 11:45:34 AM

Page 53 of 188

Ward by Ward Report

		7	DEM	REP	
		Total Votes Cast	Elizabeth Lochner-Abel	Amy Loudenbeck	SCATTERING
WALWORTH	Town of WALWORTH Wards 1-3	1,031	289	741	1
	Village of DARIEN Wards 1-2	749	273	474	2
	Village of FONTANA Wards 1-3	1,286	514	770	2
	Village of SHARON Wards 1-2	737	259	478	0
	Village of WALWORTH Wards 1-3	1,403	566	836	1
	Village of WILLIAMS BAY Wards 1-4	1,825	763	1,059	3
	City of DELAVAN Ward 15	0	0	0	0
	City of ELKHORN Wards 1-7	4,988	1,943	3,041	4
	County Totals:	17,089	6,253	10,822	14
	Office Totals:	33,543	13,551	19,962	30

Ward by Ward Report

2020 General Election

		7	DEM	REP	IND	
		Total Votes Cast	Katherine Gaulke	Tyler August	Jacquelyn Rose Romando (write-in)	SCATTERING
KENOSHA	Town of WHEATLAND Wards 1-6	2,065	693	1,371	0	1
	VILLAGE OF GENOA CITY Ward 5	0	0	0	0	0
	County Totals:	2,065	693	1,371	0	1
RACINE	Town of BURLINGTON Wards 8-10	1,157	376	781	0	0
	County Totals:	1,157	376	781	0	0
WALWORTH	Town of BLOOMFIELD Wards 1-2	799	327	472	0	0
	Town of DELAVAN Wards 1-11	3,065	1,195	1,867	0	3
	Town of EAST TROY Wards 4-6	1,223	372	850	0	1
	Town of GENEVA Wards 1-8	3,384	1,303	2,079	0	2
	Town of LAFAYETTE Wards 1-3	1,350	441	907	0	2
	Town of LINN Wards 1-4,6	1,306	479	824	0	3
	Town of LINN Ward 5	273	102	171	0	0
	Town of LYONS Wards 1-7	2,137	700	1,434	0	3
	Town of SPRING PRAIRIE Wards 1-4	1,474	382	1,090	1	1
	Village of BLOOMFIELD Wards 1-5	2,290	768	1,522	0	0
	Village of EAST TROY Wards 1-5	2,697	959	1,737	0	1
	Village of GENOA CITY Wards 1-4	1,460	533	924	0	3
	CITY OF BURLINGTON Ward 10	1	1	0	0	0
	City of DELAVAN Wards 1-14,16	3,771	1,871	1,894	0	6
	City of ELKHORN Ward 8	0	0	0	0	0
	City of LAKE GENEVA Wards 1-14	4,205	1,958	2,241	0	6
	County Totals:	29,435	11,391	18,012	1	31
	Office Totals:	32,657	12,460	20,164	1	32

Ward by Ward Report

2020 General Election

		7 _	DEM	REP	
		Total Votes Cast	Mason Becker	Cody Horlacher	SCATTERING
JEFFERSON	Town of HEBRON Wards 1-2	663	224	439	0
	Town of JEFFERSON Wards 1-3	1,292	478	812	2
	Town of KOSHKONONG Wards 1,6	271	119	152	0
	Town of OAKLAND Wards 1-4	2,122	1,151	969	2
	Town of PALMYRA Wards 1-2	831	272	559	0
	Town of SULLIVAN Wards 1-3	1,475	451	1,024	0
	Village of PALMYRA Wards 1-2	947	322	625	0
	Village of SULLIVAN Ward 1	385	116	269	0
	City of FORT ATKINSON Wards 1-9	6,325	3,585	2,731	9
	City of JEFFERSON Wards 1-10	3,929	1,875	2,049	5
	County Totals:	18,240	8,593	9,629	18
WALWORTH	Town of EAST TROY Wards 2-3	1,008	257	749	2
	Town of LA GRANGE Wards 1-3	1,598	513	1,084	1
	Town of TROY Wards 1-3	1,603	432	1,171	0
	VILLAGE OF MUKWONAGO Ward 11	103	39	64	0
	County Totals:	4,312	1,241	3,068	3
WAUKESHA	Town of EAGLE Wards 1-4	2,474	654	1,820	0
	Town of MUKWONAGO Wards 1,7-8	1,307	365	939	3
	Town of MUKWONAGO Wards 2-3,9-11	2,316	558	1,755	3
	Village of EAGLE Wards 1-2	1,347	332	1,015	0
	Village of MUKWONAGO Wards 1-10	4,759	1,485	3,270	4
	County Totals:	12,203	3,394	8,799	10
	Office Totals:	34,755	13,228	21,496	31

Ward by Ward Report

2020 General Election

REPRESENTATIVE TO THE ASSEMBLY DISTRICT 34

		7	DEM	REP	
		Total Votes Cast	Kirk Bangstad	Rob Swearingen	SCATTERING
FLORENCE	Town of AURORA Wards 1-3	575	135	440	0
	Town of COMMONWEALTH Wards 1-3	262	65	197	0
	Town of FENCE Ward 1	122	20	102	0
	Town of FERN Ward 1	127	25	102	0
	Town of FLORENCE Wards 1-7	1,281	386	895	0
	Town of HOMESTEAD Ward 1	245	62	183	0
	Town of LONG LAKE Ward 1	120	25	95	0
	Town of TIPLER Ward 1	99	16	83	0
	County Totals:	2,831	734	2,097	0
FOREST	Town of ALVIN Ward 1	100	26	74	0
	Town of ARGONNE Wards 1-3	286	67	219	0
	Town of ARMSTRONG CREEK Ward 1	251	72	179	0
	Town of CASWELL Ward 1	49	10	39	0
	Town of CRANDON Wards 1-3	353	113	239	1
	Town of HILES Ward 1	261	78	183	0
	Town of POPPLE RIVER Ward 1	24	9	15	0
	Town of ROSS Ward 1	80	10	70	0
	County Totals:	1,404	385	1,018	1
ONEIDA	Town of CASSIAN Wards 1-2	748	285	461	2
	Town of CRESCENT Wards 1-3	1,386	605	781	0
	Town of HAZELHURST Wards 1-2	913	354	556	3
	Town of LAKE TOMAHAWK Wards 1-2	744	249	490	5
	Town of MINOCQUA Wards 1-7	3,490	1,262	2,221	7
	Town of MONICO Ward 1	177	42	135	0
	Town of NEWBOLD Ward 1	258	98	160	0
	Town of NEWBOLD Wards 2-4	1,663	703	957	3
	Town of PELICAN Wards 1-4	1,711	735	974	2
	Town of PIEHL Ward 1	46	19	27	0

Report Generated - 11/18/2020 11:45:34 AM

Ward by Ward Report

2020 General Election

		7	DEM	REP	
		Total Votes Cast	Kirk Bangstad	Rob Swearingen	SCATTERING
ONEIDA	Town of PINE LAKE Wards 1-4	1,679	718	960	1
	Town of STELLA Wards 1-2	388	174	214	0
	Town of SUGAR CAMP Wards 1-2	1,230	391	838	1
	Town of THREE LAKES Wards 1-4	1,700	534	1,165	1
	Town of WOODRUFF Wards 1-3	1,336	536	798	2
	City of RHINELANDER Ward 1	470	240	230	0
	City of RHINELANDER Wards 2-3	462	243	219	0
	City of RHINELANDER Wards 4-5	434	226	206	2
	City of RHINELANDER Wards 6-7	405	192	211	2
	City of RHINELANDER Wards 8-9	628	329	298	1
	City of RHINELANDER Ward 10	469	227	240	2
	City of RHINELANDER Wards 11-12	448	251	195	2
	City of RHINELANDER Wards 13-14	461	223	238	0
	County Totals:	21,246	8,636	12,574	36
VILAS	Town of ARBOR VITAE Wards 1-7	2,264	809	1,451	4
	Town of BOULDER JUNCTION Wards 1-2	805	289	516	0
	Town of CLOVERLAND Wards 1-2	805	248	557	0
	Town of CONOVER Wards 1-2	941	301	640	0
	Town of LAND O-LAKES Ward 1	675	217	458	0
	Town of LINCOLN Wards 1-5	1,732	521	1,210	1
	Town of MANITOWISH WATERS Ward 1	550	154	396	0
	Town of PHELPS Wards 1-2	876	245	631	0
	Town of PLUM LAKE Wards 1-2	417	148	269	0
	Town of PRESQUE ISLE Ward 1	579	243	336	0
	Town of ST. GERMAIN Wards 1-2	1,407	483	923	1
	Town of WASHINGTON Wards 1-3	1,172	379	793	0
	Town of WINCHESTER Ward 1	354	122	231	1
	City of EAGLE RIVER Wards 1-5	906	353	552	1
	County Totals:	13,483	4,512	8,963	8
	Office Totals:	38,964	14,267	24,652	45

Report Generated - 11/18/2020 11:45:34 AM

Page 58 of 188

Ward by Ward Report

2020 General Election

REPRESENTATIVE TO THE ASSEMBLY DISTRICT 35

		5	DEM	REP	
		Total Votes Cast	Tyler E. Ruprecht	Calvin Callahan	SCATTERING
LANGLADE	Town of ACKLEY Ward 1	298	92	206	0
	Town of ANTIGO Wards 1-2	829	221	608	0
	Town of ELCHO Wards 1-2	781	263	518	0
	Town of NEVA Ward 1	522	147	375	0
	Town of NORWOOD Ward 1	554	146	408	0
	Town of PARRISH Ward 1	72	18	54	0
	Town of PECK Ward 1	193	41	152	0
	Town of POLAR Wards 1-2	640	184	456	0
	Town of PRICE Wards 1-2	132	45	87	0
	Town of ROLLING Wards 1-2	833	245	588	0
	Town of SUMMIT Ward 1	91	30	61	0
	Town of UPHAM Ward 1	519	161	358	0
	Town of VILAS Ward 1	125	23	102	0
	City of ANTIGO Ward 1	383	166	217	0
	City of ANTIGO Ward 2	493	194	299	0
	City of ANTIGO Ward 3	358	129	229	0
	City of ANTIGO Ward 4	399	188	211	0
	City of ANTIGO Ward 5	298	121	177	0
	City of ANTIGO Ward 6	349	113	236	0
	City of ANTIGO Ward 7	548	219	329	0
	City of ANTIGO Ward 8	373	136	237	0
	City of ANTIGO Ward 9	467	165	302	0
	County Totals:	9,257	3,047	6,210	0
LINCOLN	Town of BIRCH Ward 1	264	99	165	0
	Town of BRADLEY Wards 1-5	1,581	575	1,006	0
	Town of CORNING Wards 1-2	500	136	364	0
	Town of HARDING Ward 1	257	86	171	0
	Town of HARRISON Wards 1-3	598	215	383	0
	Town of KING Wards 1-2	668	253	415	0
Report Genera	Report Generated - 11/18/2020 11:45:34 AM				Page 59 of 18

Page 59 of 188

Ward by Ward Report

		5_	DEM	REP	
		Total Votes Cast	Tyler E. Ruprecht	Calvin Callahan	SCATTERING
LINCOLN	Town of MERRILL Wards 1-7	1,730	579	1,151	0
	Town of PINE RIVER Wards 1-3	1,170	362	808	0
	Town of ROCK FALLS Wards 1-2	436	136	300	0
	Town of RUSSELL Ward 1	364	121	243	0
	Town of SCHLEY Wards 1-2	527	132	395	0
	Town of SCOTT Wards 1-2	882	292	590	0
	Town of SKANAWAN Ward 1	290	120	170	0
	Town of SOMO Ward 1	83	24	59	0
	Town of TOMAHAWK Ward 1	308	95	213	0
	Town of WILSON Ward 1	220	63	157	0
	City of MERRILL Wards 1-2	593	273	320	0
	City of MERRILL Wards 3-4	589	257	332	0
	City of MERRILL Wards 5-7	477	231	246	0
	City of MERRILL Wards 8-9	528	207	321	0
	City of MERRILL Wards 10-12	587	277	310	0
	City of MERRILL Wards 13-14	624	264	360	0
	City of MERRILL Wards 15-17	625	308	317	0
	City of MERRILL Wards 18-19	474	191	283	0
	City of TOMAHAWK Wards 1-2	518	231	287	0
	City of TOMAHAWK Wards 3-4	616	252	364	0
	City of TOMAHAWK Wards 5-6	570	226	344	0
	County Totals:	16,079	6,005	10,074	0
MARATHON	Town of BERLIN Wards 1-2	592	154	438	0
	Town of HAMBURG Ward 1	477	129	348	0
	Town of HARRISON Ward 1	195	50	145	0
	Town of HEWITT Ward 1	376	88	288	0
	Town of PLOVER Ward 1	406	106	300	0
	VILLAGE OF BIRNAMWOOD Ward 2	12	5	7	0
	County Totals:	2,058	532	1,526	0

Ward by Ward Report

		5	DEM	REP	
		Total Votes Cast	Tyler E. Ruprecht	Calvin Callahan	SCATTERING
ONEIDA	Town of ENTERPRISE Ward 1	247	65	182	0
	Town of LITTLE RICE Ward 1	250	79	171	0
	Town of LYNNE Ward 1	84	25	59	0
	Town of NOKOMIS Wards 1-2	996	383	611	2
	Town of SCHOEPKE Ward 1	284	104	180	0
	Town of WOODBORO Ward 1	561	216	345	0
	County Totals:	2,422	872	1,548	2
SHAWANO	Town of ALMON Ward 1	320	72	248	0
	Town of ANIWA Ward 1	311	70	241	0
	Town of BIRNAMWOOD Ward 1	387	128	259	0
	Town of HUTCHINS Ward 1	291	69	222	0
	Village of ANIWA Ward 1	110	29	81	0
	Village of BIRNAMWOOD Ward 1	356	121	235	0
	Village of BOWLER Ward 1	138	49	89	0
	Village of ELAND Ward 1	125	64	61	0
	Village of MATTOON Ward 1	166	47	119	0
	County Totals:	2,204	649	1,555	0
	Office Totals:	32,020	11,105	20,913	2

Ward by Ward Report

2020 General Election

		5	REP	
		Total Votes Cast	Jeffrey L. Mursau	SCATTERING
FOREST	Town of BLACKWELL Ward 1	51	51	0
	Town of FREEDOM Ward 1	196	196	0
	Town of LAONA Wards 1-3	532	529	3
	Town of LINCOLN Wards 1-3	429	428	1
	Town of NASHVILLE Ward 1	188	187	1
	Town of NASHVILLE Ward 2	118	114	4
	Town of NASHVILLE Ward 3	199	199	0
	Town of WABENO Wards 1-5	388	385	3
	City of CRANDON Wards 1-4	643	633	10
	County Totals:	2,744	2,722	22
LANGLADE	Town of AINSWORTH Ward 1	264	264	0
	Town of EVERGREEN Ward 1	270	270	0
	Town of LANGLADE Wards 1-2	242	242	0
	Town of WOLF RIVER Wards 1-2	419	419	0
	Village of WHITE LAKE Ward 1	133	133	0
	County Totals:	1,328	1,328	0
MARINETTE	Town of AMBERG Ward 1	384	384	0
	Town of ATHELSTANE Wards 1-2	298	298	0
	Town of BEAVER Wards 1-2	559	559	0
	Town of BEECHER Ward 1	396	396	0
	Town of DUNBAR Wards 1-2	307	307	0
	Town of GOODMAN Ward 1	289	289	0
	Town of LAKE Wards 1-2	625	625	0
	Town of MIDDLE INLET Wards 1-2	417	417	0
	Town of NIAGARA Ward 1	463	463	0
	Town of PEMBINE Wards 1-2	429	429	0
	Town of PORTERFIELD Wards 1-3	988	988	0
	Town of SILVER CLIFF Ward 1	304	304	0

Ward by Ward Report

2020 General Election

		7	REP	
		Total Votes Cast	Jeffrey L. Mursau	SCATTERING
MARINETTE	Town of STEPHENSON Wards 1-3	1,125	1,125	0
	Town of STEPHENSON Wards 4-5	757	757	0
	Town of WAGNER Ward 1	349	349	0
	Town of WAUSAUKEE Wards 1-2	620	620	0
	Village of CRIVITZ Ward 1	454	454	0
	Village of WAUSAUKEE Ward 1	200	200	0
	City of NIAGARA Wards 1-3	625	625	0
	County Totals:	9,589	9,589	0
MENOMINEE	Town of MENOMINEE Wards 1,3-5	564	564	0
	Town of MENOMINEE Ward 2	65	65	0
	County Totals:	629	629	0
OCONTO	Town of BAGLEY Ward 1	179	179	0
	Town of BRAZEAU Wards 1-3	766	766	0
	Town of BREED Ward 1	364	364	0
	Town of CHASE Wards 1-5	1,616	1,616	0
	Town of DOTY Ward 1	197	197	0
	Town of GILLETT Wards 1-2	560	560	0
	Town of HOW Wards 1-2	297	297	0
	Town of LAKEWOOD Ward 1	515	515	0
	Town of LENA Ward 1	391	391	0
	Town of MAPLE VALLEY Ward 1	337	337	0
	Town of MORGAN Wards 1-2	594	594	0
	Town of MOUNTAIN Ward 1	460	460	0
	Town of OCONTO FALLS Wards 1-2	653	653	0
	Town of RIVERVIEW Wards 1-2	451	451	0
	Town of SPRUCE Wards 1-2	463	463	0
	Town of TOWNSEND Ward 1	597	597	0
	Town of UNDERHILL Ward 1	409	409	0
	Village of LENA Ward 1	250	250	0
	Village of SURING Ward 1	210	210	0
Report Generat	ed - 11/18/2020 11:45:34 AM			F

Report Generated - 11/18/2020 11:45:34 AM

Page 63 of 188

Ward by Ward Report

		7	REP	
		Total Votes Cast	Jeffrey L. Mursau	SCATTERING
OCONTO	City of GILLETT Wards 1-3	502	502	0
	City of OCONTO FALLS Wards 1-5	1,140	1,140	0
	County Totals:	10,951	10,951	0
SHAWANO	Town of GREEN VALLEY Wards 1-2	526	526	0
	Town of WASHINGTON Wards 1-3	887	887	0
	Village of CECIL Ward 1	300	300	0
	County Totals:	1,713	1,713	0
	Office Totals:	26,954	26,932	22

Ward by Ward Report

2020 General Election

REPRESENTATIVE TO THE ASSEMBLY DISTRICT 37

		5	DEM	REP	IND	
		Total Votes Cast	Abigail Lowery	John Jagler	Stephen W. Ratzlaff, Jr.	SCATTERING
COLUMBIA	City of COLUMBUS Wards 1-8	3,053	1,623	1,329	101	0
	County Totals:	3,053	1,623	1,329	101	0
DANE	Town of BRISTOL Wards 1-4	2,755	1,317	1,336	101	1
	Town of YORK Ward 1	443	228	207	8	0
	Village of DEFOREST Wards 1,3-6,15	3,001	1,794	1,105	101	1
	Village of DEFOREST Wards 7-10,12	2,438	1,482	854	101	1
	Village of Windsor Wards 3-5	1,756	910	796	50	0
	City of SUN PRAIRIE Wards 23,27	0	0	0	0	0
	County Totals:	10,393	5,731	4,298	361	3
DODGE	Town of ELBA Ward 1	677	244	403	30	0
	Town of EMMET Wards 1-2	846	180	645	21	0
	Town of LEBANON Wards 1-2	1,010	211	767	32	0
	Town of LOWELL Wards 3-4	354	80	262	12	0
	Town of PORTLAND Wards 1-2	648	229	401	18	0
	Town of SHIELDS Ward 1	364	77	280	7	0
	Village of LOWELL Ward 1	153	38	111	4	0
	Village of REESEVILLE Ward 1	346	134	204	8	0
	CITY OF COLUMBUS Ward 9	0	0	0	0	0
	CITY OF WATERTOWN Wards 1-2	1,496	537	928	31	0
	CITY OF WATERTOWN Wards 3-4	1,406	448	915	43	0
	CITY OF WATERTOWN Wards 5-6	1,383	450	894	39	0
	CITY OF WATERTOWN Ward 7	423	130	286	7	0
	County Totals:	9,106	2,758	6,096	252	0
JEFFERSON	Town of IXONIA Wards 1-6	3,096	753	2,248	95	0
	City of WATERLOO Wards 1-5	1,767	817	901	49	0
	City of WATERTOWN Ward 8	431	159	264	8	0
	City of WATERTOWN Wards 9-10	1,167	396	740	29	2
	City of WATERTOWN Wards 11-12	1,168	417	713	35	3

Report Generated - 11/18/2020 11:45:34 AM

Page 65 of 188

Ward by Ward Report

		J DEM		DEM REP		
		Total Votes Cast	Abigail Lowery	John Jagler	Stephen W. Ratzlaff, Jr.	SCATTERING
JEFFERSON	City of WATERTOWN Wards 13-14	1,286	430	819	34	3
	City of WATERTOWN Wards 15-16	1,430	542	852	36	0
	City of WATERTOWN Wards 17-18	1,705	516	1,146	41	2
	County Totals:	12,050	4,030	7,683	327	10
	Office Totals:	34,602	14,142	19,406	1,041	13

Ward by Ward Report

2020 General Election

REPRESENTATIVE TO THE ASSEMBLY DISTRICT 38

		7.	DEM	REP	
		Total Votes Cast	Melissa Winker	Barbara Dittrich	SCATTERING
DANE	Town of CHRISTIANA Wards 1-2	782	417	364	1
	Town of DEERFIELD Wards 1-2	1,007	563	444	0
	Town of MEDINA Wards 1-2	870	452	418	0
	Village of CAMBRIDGE Wards 2-3	1,045	660	384	1
	Village of DEERFIELD Wards 1-3	1,473	918	555	0
	Village of MARSHALL Wards 1-5	1,931	1,104	826	1
	Village of ROCKDALE Ward 1	127	83	44	0
	County Totals:	7,235	4,197	3,035	3
JEFFERSON	Town of AZTALAN Wards 1-2	869	335	534	0
	Town of CONCORD Wards 1-3	1,329	415	914	0
	Town of FARMINGTON Wards 1-2	969	304	664	1
	Town of LAKE MILLS Wards 1-3	1,462	738	723	1
	Town of MILFORD Wards 1-2	705	263	441	1
	Town of WATERLOO Ward 1	563	221	342	0
	Town of WATERTOWN Wards 1-2	1,292	350	942	0
	VILLAGE OF CAMBRIDGE Ward 1	63	43	20	0
	Village of JOHNSON CREEK Wards 1-3	1,751	723	1,026	2
	VILLAGE OF LAC LA BELLE Ward 2	0	0	0	0
	City of JEFFERSON Ward 11	0	0	0	0
	City of LAKE MILLS Wards 1-8	3,708	2,005	1,702	1
	City of WATERTOWN Ward 19	0	0	0	0
	County Totals:	12,711	5,397	7,308	6
WAUKESHA	Town of OCONOMOWOC Wards 1-2,4	2,341	654	1,685	2
	Town of OCONOMOWOC Wards 3,6-7	1,849	589	1,260	0
	Town of OCONOMOWOC Wards 5,8-9	2,025	557	1,466	2
	Village of DOUSMAN Ward 5	3	0	3	0
	Village of LAC LA BELLE Ward 1	246	80	166	0
	Village of SUMMIT Wards 1,6	1,071	300	770	1

Report Generated - 11/18/2020 11:45:34 AM

Page 67 of 188

Ward by Ward Report

		7	DEM	REP	
		Total Votes Cast	Melissa Winker	Barbara Dittrich	SCATTERING
WAUKESHA	City of OCONOMOWOC Wards 1-3,13-15	3,769	1,514	2,252	3
	City of OCONOMOWOC Wards 4-6	2,620	991	1,628	1
	City of OCONOMOWOC Wards 7-9,16	2,552	957	1,592	3
	City of OCONOMOWOC Wards 10-12	2,550	927	1,621	2
	County Totals:	19,026	6,569	12,443	14
	Office Totals:	38,972	16,163	22,786	23

Ward by Ward Report

2020 General Election

REPRESENTATIVE TO THE ASSEMBLY DISTRICT 39

		7.	DEM	REP	
		Total Votes Cast	Izzy Hassey Nevarez	Mark L. Born	SCATTERING
DODGE	Town of ASHIPPUN Wards 1-4	1,793	373	1,420	0
	Town of BEAVER DAM Wards 1-4,7-11	1,308	525	783	0
	Town of BEAVER DAM Wards 5-6	1,074	399	675	0
	Town of CLYMAN Ward 1	469	78	391	0
	Town of HERMAN Wards 1-2	788	113	675	0
	Town of HUBBARD Wards 1-4	1,144	339	805	0
	Town of HUBBARD Wards 5-6	0	0	0	0
	Town of HUSTISFORD Wards 1-2	889	189	700	0
	Town of LEROY Wards 1-2	601	95	506	0
	Town of LOMIRA Wards 1-2	686	106	580	0
	Town of LOMIRA Ward 3	3	1	2	0
	Town of LOWELL Wards 1-2	305	76	229	0
	Town of OAK GROVE Wards 1-2	653	184	469	0
	Town of OAK GROVE Wards 3-5	0	0	0	0
	Town of RUBICON Wards 1-3	1,449	235	1,214	0
	Town of THERESA Wards 1,3-7	246	37	209	0
	Town of THERESA Ward 2	410	78	332	0
	Town of WESTFORD Ward 3	9	0	9	0
	Village of BROWNSVILLE Ward 1	379	82	297	0
	Village of CLYMAN Ward 1	190	55	135	0
	Village of HUSTISFORD Wards 1-2	624	125	499	0
	Village of IRON RIDGE Ward 1	533	135	398	0
	Village of KEKOSKEE Wards 1-3	589	114	475	0
	Village of LOMIRA Wards 1-3	1,358	332	1,026	0
	Village of NEOSHO Ward 1	371	77	294	0
	Village of THERESA Wards 1-3	771	179	592	0
	City of BEAVER DAM Wards 1,3,5	1,635	773	862	0
	City of BEAVER DAM Wards 2,6	1,212	535	677	0
	City of BEAVER DAM Wards 4,8,10,14	1,934	909	1,025	0

Page 69 of 188

Ward by Ward Report

		5	DEM	REP	
		Total Votes Cast	Izzy Hassey Nevarez	Mark L. Born	SCATTERING
DODGE	City of BEAVER DAM Wards 7,12-13	1,707	812	895	0
	City of BEAVER DAM Wards 9,11	1,487	700	787	0
	City of BEAVER DAM Ward 15	0	0	0	0
	City of BEAVER DAM Ward 16	0	0	0	0
	CITY OF HARTFORD Wards 18-19	5	1	4	0
	City of HORICON Wards 1-6	1,990	693	1,297	0
	City of HORICON Ward 7	0	0	0	0
	City of JUNEAU Wards 1-3	1,047	369	678	0
	City of MAYVILLE Wards 1-8	2,856	875	1,981	0
	County Totals:	30,515	9,594	20,921	0
WASHINGTON	City of HARTFORD Wards 1-2	1,256	354	902	0
	City of HARTFORD Wards 7-8	363	101	262	0
	County Totals:	1,619	455	1,164	0
	Office Totals:	32,134	10,049	22,085	0

Ward by Ward Report

2020 General Election

		5_	DEM	REP	
		Total Votes Cast	Deb Silvers	Kevin Petersen	SCATTERING
OUTAGAMIE	CITY OF NEW LONDON Wards 1-2	759	248	511	0
	County Totals:	759	248	511	0
SHAWANO	CITY OF MARION Wards 4-6	11	1	10	0
	County Totals:	11	1	10	0
WAUPACA	Town of CALEDONIA Wards 1-2	1,073	282	791	0
	Town of DAYTON Wards 1-4	1,708	571	1,130	7
	Town of DUPONT Wards 1-2	354	81	273	0
	Town of FARMINGTON Wards 1-6	2,243	800	1,440	3
	Town of FREMONT Wards 1-2	437	107	330	0
	Town of HARRISON Ward 1	285	79	206	0
	Town of HELVETIA Wards 1-2	443	112	331	0
	Town of IOLA Wards 1-2	618	169	449	0
	Town of LARRABEE Wards 1-2	746	193	553	0
	Town of LIND Wards 1-3	938	226	712	0
	Town of LITTLE WOLF Wards 1-3	844	169	675	0
	Town of MUKWA Wards 1-2	626	195	431	0
	Town of MUKWA Wards 3-5	1,211	380	831	0
	Town of ROYALTON Wards 1-3	868	188	680	0
	Town of SAINT LAWRENCE Wards 1-2	443	120	323	0
	Town of SCANDINAVIA Wards 1-2	702	245	457	0
	Town of UNION Wards 1-2	445	99	346	0
	Town of WAUPACA Wards 1-2	710	204	506	0
	Town of WEYAUWEGA Ward 1	322	64	258	0
	Town of WYOMING Ward 1	191	44	147	0
	Village of BIG FALLS Ward 1	40	10	30	0
	Village of FREMONT Ward 1	474	119	354	1
	Village of IOLA Wards 1-2	719	263	456	0
	Village of OGDENSBURG Ward 1	99	23	76	0

Ward by Ward Report

		5	DEM	REP	
		Total Votes Cast	Deb Silvers	Kevin Petersen	SCATTERING
WAUPACA	Village of SCANDINAVIA Ward 1	206	75	131	0
	City of CLINTONVILLE Wards 8-10	1	0	1	0
	City of MANAWA Wards 1-3	578	149	429	0
	City of MARION Wards 1-3	610	152	458	0
	City of NEW LONDON Wards 3-4,8	758	266	492	0
	City of NEW LONDON Wards 6-7	652	205	447	0
	City of NEW LONDON Wards 9-10	661	245	416	0
	City of NEW LONDON Wards 11-12	595	203	392	0
	City of WAUPACA Wards 1-13	2,972	1,238	1,733	1
	City of WEYAUWEGA Wards 1-4	831	250	581	0
	County Totals:	24,403	7,526	16,865	12
WAUSHARA	Town of AURORA Ward 1	593	147	446	0
	Town of BLOOMFIELD Wards 1-2	654	137	517	0
	Town of LEON Wards 1-3	924	269	655	0
	Town of MOUNT MORRIS Wards 1-2	762	236	526	0
	Town of POY SIPPI Ward 1	543	117	426	0
	Town of SAXEVILLE Ward 1	644	203	441	0
	Town of SPRINGWATER Wards 1-2	878	298	580	0
	Town of WARREN Ward 1	363	110	253	0
	Village of LOHRVILLE Ward 1	200	57	143	0
	Village of REDGRANITE Wards 1-3	442	135	307	0
	Village of WILD ROSE Ward 1	392	170	222	0
	County Totals:	6,395	1,879	4,516	0
	Office Totals:	31,568	9,654	21,902	12

Ward by Ward Report

2020 General Election

REPRESENTATIVE TO THE ASSEMBLY DISTRICT 41

		7	DEM	REP	IND	
		Total Votes Cast	Nate Zimdars	Alex A. Dallman	Jean Bartz	SCATTERING
ADAMS	Town of ADAMS Wards 1-3	719	255	430	34	0
	Town of DELL PRAIRIE Wards 1-3	950	286	572	92	0
	Town of EASTON Wards 1-2	545	178	339	28	0
	Town of JACKSON Wards 1-2	649	232	368	49	0
	Town of LINCOLN Ward 1	209	60	133	16	0
	Town of NEW CHESTER Wards 1-3	520	176	315	29	0
	Town of NEW HAVEN Ward 1	390	143	217	30	0
	Town of QUINCY Wards 1-3	726	304	391	31	0
	Town of SPRINGVILLE Wards 1-2	750	226	455	69	0
	Village of FRIENDSHIP Ward 1	272	99	159	14	0
	City of ADAMS Wards 1-4	756	298	403	55	0
	CITY OF WISCONSIN DELLS Wards 5,9	23	6	15	2	0
	County Totals:	6,509	2,263	3,797	449	0
COLUMBIA	City of WISCONSIN DELLS Wards 1-3,6	1,186	471	549	166	0
	County Totals:	1,186	471	549	166	0
FOND DU LAC	Town of RIPON Wards 1-2	875	310	546	19	0
	City of RIPON Wards 1-3	966	419	507	40	0
	City of RIPON Wards 4-6	799	374	375	50	0
	City of RIPON Wards 7-8	926	416	468	42	0
	City of RIPON Wards 9-11	1,124	512	571	41	0
	County Totals:	4,690	2,031	2,467	192	0
GREEN LAKE	Town of BERLIN Wards 1-3	738	147	570	21	0
	Town of BROOKLYN Wards 1-3	1,320	427	842	51	0
	Town of GREEN LAKE Wards 1-2	823	181	628	14	0
	Town of MACKFORD Ward 1	313	46	264	3	0
	Town of MARQUETTE Ward 1	317	61	245	11	0
	Town of PRINCETON Wards 1-4	975	281	667	26	1
	Town of ST. MARIE Wards 1-2	235	52	180	3	0

Report Generated - 11/18/2020 11:45:34 AM

Page 73 of 188

Ward by Ward Report


2020 General Election

		5	DEM	REP	IND	
		Total Votes Cast	Nate Zimdars	Alex A. Dallman	Jean Bartz	SCATTERING
GREEN LAKE	Town of SENECA Ward 1	255	64	181	10	0
	Village of MARQUETTE Ward 1	101	27	70	4	0
	City of BERLIN Wards 1-6	2,466	817	1,496	148	5
	City of GREEN LAKE Wards 1-5	611	216	368	26	1
	City of MARKESAN Wards 1-3	745	150	576	19	0
	City of PRINCETON Wards 1-4	686	209	443	33	1
	County Totals:	9,585	2,678	6,530	369	8
JUNEAU	CITY OF WISCONSIN DELLS Ward 7	0	0	0	0	0
	County Totals:	0	0	0	0	0
MARQUETTE	Town of CRYSTAL LAKE Ward 1	341	116	211	14	0
	Town of HARRIS Ward 1	484	153	310	21	0
	Town of MECAN Ward 1	455	144	293	18	0
	Town of MONTELLO Wards 1-4	713	212	469	32	0
	Town of NESHKORO Wards 1-2	357	87	263	7	0
	Town of NEWTON Wards 1-2	278	79	186	13	0
	Town of OXFORD Wards 1-2	544	154	366	24	0
	Town of PACKWAUKEE Wards 1-3	840	273	525	40	2
	Town of SHIELDS Ward 1	369	114	239	16	0
	Town of SPRINGFIELD Ward 1	502	150	330	22	0
	Town of WESTFIELD Wards 1-2	531	181	314	35	1
	Village of NESHKORO Ward 1	231	72	143	16	0
	Village of OXFORD Ward 1	290	106	163	21	0
	Village of WESTFIELD Wards 1-2	546	191	312	43	0
	City of MONTELLO Wards 1-4	731	293	393	44	1
	County Totals:	7,212	2,325	4,517	366	4
SAUK	Village of LAKE DELTON Wards 1-3	1,372	599	649	124	0
	CITY OF WISCONSIN DELLS Ward 4	108	42	52	14	0
	County Totals:	1,480	641	701	138	0
WAUSHARA	CITY OF BERLIN Ward 7	62	19	43	0	0
					_	

Report Generated - 11/18/2020 11:45:34 AM

Page 74 of 188

Ward by Ward Report



Ward by Ward Report

2020 General Election

REPRESENTATIVE TO THE ASSEMBLY DISTRICT 42

		5.	DEM	REP	
		Total Votes Cast	Melisa Arndt	Jon Plumer	SCATTERING
COLUMBIA	Town of ARLINGTON Ward 1	528	228	300	0
	Town of COLUMBUS Ward 1	396	132	264	0
	Town of COURTLAND Ward 1	287	77	210	0
	Town of DEKORRA Wards 1-3	1,659	740	917	2
	Town of FORT WINNEBAGO Ward 1	557	219	338	0
	Town of FOUNTAIN PRAIRIE Wards 1-2	542	232	309	1
	Town of HAMPDEN Ward 1	371	165	206	0
	Town of LEEDS Wards 1-2	506	221	285	0
	Town of LODI Wards 1-5	2,271	1,009	1,258	4
	Town of LOWVILLE Wards 1-2	678	289	388	1
	Town of MARCELLON Wards 1-2	572	228	344	0
	Town of OTSEGO Ward 1	417	185	232	0
	Town of PACIFIC Wards 1-4	1,818	787	1,030	1
	Town of RANDOLPH Ward 1	459	90	369	0
	Town of SCOTT Ward 1	402	142	259	1
	Town of SPRINGVALE Wards 1-2	333	148	185	0
	Town of WYOCENA Wards 1-2	1,071	493	578	0
	Village of ARLINGTON Ward 1	523	216	307	0
	Village of CAMBRIA Ward 1	399	195	204	0
	Village of DOYLESTOWN Ward 1	154	62	92	0
	Village of FALL RIVER Wards 1-2	942	436	506	0
	Village of FRIESLAND Ward 1	170	47	123	0
	Village of PARDEEVILLE Wards 1-3	1,070	500	570	0
	Village of POYNETTE Wards 1-4	1,384	695	686	3
	VILLAGE OF RANDOLPH Ward 3	259	86	173	0
	Village of RIO Wards 1-2	624	339	285	0
	Village of WYOCENA Ward 1	359	168	190	1
	City of COLUMBUS Ward 10	0	0	0	0
	City of LODI Wards 1-6	1,951	1,085	866	0

Report Generated - 11/18/2020 11:45:34 AM

Page 76 of 188

Ward by Ward Report

			7_	DEM	REP	
			Total Votes Cast	Melisa Arndt	Jon Plumer	SCATTERING
COLUMBIA	City of PORTAGE Ward 11		0	0	0	0
		County Totals:	20,702	9,214	11,474	14
DANE	Town of DANE Ward 1		570	220	350	0
	Village of DANE Ward 1		637	304	330	3
	Village of DEFOREST Wards 2	2,21	391	264	127	0
	Village of DEFOREST Wards	11,20	499	304	195	0
	Village of Windsor Wards 1-2		443	240	203	0
		County Totals:	2,540	1,332	1,205	3
DODGE	Town of BURNETT Wards 1-2		538	152	386	0
	Town of CALAMUS Wards 1-2	2	581	227	354	0
	Town of CHESTER Wards 1-2		382	104	278	0
	Town of FOX LAKE Wards 1-4	Ļ	770	205	565	0
	Town of TRENTON Wards 1-2	2	759	206	553	0
	Town of WESTFORD Wards 1	-2	822	326	496	0
	Village of RANDOLPH Wards	1-2	642	212	430	0
	City of FOX LAKE Wards 1-3		773	266	507	0
	City of WAUPUN Wards 13-14	ŀ	26	8	18	0
		County Totals:	5,293	1,706	3,587	0
FOND DU LAC	Town of ALTO Wards 1-2		658	86	572	0
	Town of METOMEN Wards 1-2	2	444	94	350	0
	Village of BRANDON Ward 1		482	115	367	0
	Village of FAIRWATER Ward 1	1	177	39	138	0
	CITY OF WAUPUN Ward 9B		0	0	0	0
		County Totals:	1,761	334	1,427	0
GREEN LAKE	Town of KINGSTON Wards 1-	2	303	71	232	0
	Town of MANCHESTER Ward	1	404	86	318	0
	Village of KINGSTON Ward 1		189	52	137	0
		County Totals:	896	209	687	0

Ward by Ward Report

		7	DEM	REP	
		Total Votes Cast	Melisa Arndt	Jon Plumer	SCATTERING
MARQUETTE	Town of BUFFALO Wards 1-2	614	219	395	0
	Town of DOUGLAS Ward 1	518	192	326	0
	Town of MOUNDVILLE Wards 1-2	287	101	186	0
	Village of ENDEAVOR Ward 1	191	74	117	0
	County Totals:	1,610	586	1,024	0
	Office Totals:	32,802	13,381	19,404	17

Ward by Ward Report

2020 General Election

REPRESENTATIVE TO THE ASSEMBLY DISTRICT 43

		7 _	DEM	REP	
		Total Votes Cast	Don Vruwink	Beth Drew	SCATTERING
DANE	Town of ALBION Wards 1-2	1,252	671	579	2
	Town of DUNKIRK Wards 2,4,6	450	255	194	1
	Town of RUTLAND Wards 1-2	1,369	819	550	0
	Village of BROOKLYN Ward 3	0	0	0	0
	Village of OREGON Wards 2-4,12	1,973	1,347	623	3
	CITY OF EDGERTON Ward 7	66	35	31	0
	City of STOUGHTON Ward 9	47	30	17	0
	City of STOUGHTON Wards 10-11,13-14	0	0	0	0
	County Totals:	5,157	3,157	1,994	6
JEFFERSON	Town of COLD SPRING Ward 1	477	181	295	1
	Town of KOSHKONONG Wards 2-5	2,002	760	1,240	2
	Town of SUMNER Ward 1	577	226	351	0
	CITY OF WHITEWATER Wards 10-11	567	334	230	3
	CITY OF WHITEWATER Ward 12	179	115	64	0
	County Totals:	3,802	1,616	2,180	6
ROCK	Town of CENTER Wards 1-2	675	340	333	2
	Town of FULTON Wards 1-6	2,306	1,223	1,081	2
	Town of JANESVILLE Wards 1-6	2,286	1,180	1,103	3
	Town of JANESVILLE Wards 7-9	224	128	96	0
	Town of LIMA Wards 1-2	671	341	330	0
	Town of MILTON Ward 1	492	263	229	0
	Town of MILTON Wards 2-4	1,497	811	685	1
	Town of PLYMOUTH Wards 1-2	752	311	441	0
	Town of PORTER Ward 1	656	378	278	0
	Town of ROCK Wards 1-4,6	1,291	638	652	1
	Town of ROCK Wards 5,7	203	80	123	0
	Village of FOOTVILLE Ward 1	479	227	251	1
	City of EDGERTON Wards 1-6	3,074	2,035	1,037	2

Report Generated - 11/18/2020 11:45:34 AM

Ward by Ward Report

		7	DEM	REP	
		Total Votes Cast	Don Vruwink	Beth Drew	SCATTERING
ROCK	City of JANESVILLE Ward 30	0	0	0	0
	City of JANESVILLE Ward 31	0	0	0	0
	City of JANESVILLE Ward 32	0	0	0	0
	City of JANESVILLE Ward 33	0	0	0	0
	City of JANESVILLE Ward 35	0	0	0	0
	City of JANESVILLE Ward 36	2	1	1	0
	City of MILTON Wards 1-12	3,327	2,066	1,260	1
	City of MILTON Ward 13	0	0	0	0
	County Totals:	17,935	10,022	7,900	13
WALWORTH	Town of WHITEWATER Wards 1-2	889	369	519	1
	Town of WHITEWATER Ward 3	52	25	27	0
	City of WHITEWATER Wards 1-2	1,331	735	594	2
	City of WHITEWATER Wards 3-4	827	516	309	2
	City of WHITEWATER Wards 5-6	1,292	782	509	1
	City of WHITEWATER Ward 7	248	151	97	0
	City of WHITEWATER Wards 8,13	126	89	36	1
	City of WHITEWATER Ward 9	280	181	98	1
	County Totals:	5,045	2,848	2,189	8
	Office Totals:	31,939	17,643	14,263	33

Ward by Ward Report

2020 General Election

REPRESENTATIVE TO THE ASSEMBLY DISTRICT 44

		7.			IND	
		Total Votes Cast	Sue Conley	DuWayne Severson	Reese Wood (write-in)	SCATTERING
ROCK	Town of HARMONY Ward 6	2	1	1	0	0
	Town of ROCK Ward 8	0	0	0	0	0
	City of JANESVILLE Ward 1	1,444	864	579	0	1
	City of JANESVILLE Ward 2	1,321	804	516	0	1
	City of JANESVILLE Ward 3	1,037	655	374	0	8
	City of JANESVILLE Ward 4	791	511	277	0	3
	City of JANESVILLE Ward 5	1,273	738	531	0	4
	City of JANESVILLE Ward 6	923	483	438	0	2
	City of JANESVILLE Ward 7	1,453	912	539	0	2
	City of JANESVILLE Ward 8	1,036	603	429	0	4
	City of JANESVILLE Ward 9	1,066	617	447	0	2
	City of JANESVILLE Ward 10	872	526	344	0	2
	City of JANESVILLE Ward 11	1,157	737	411	3	6
	City of JANESVILLE Ward 12	1,759	1,040	718	0	1
	City of JANESVILLE Ward 13	1,376	887	485	1	3
	City of JANESVILLE Ward 14	1,529	959	566	0	4
	City of JANESVILLE Ward 15	1,192	747	437	3	5
	City of JANESVILLE Ward 16	926	556	369	0	1
	City of JANESVILLE Ward 17	1,576	947	627	0	2
	City of JANESVILLE Ward 18	1,490	925	563	0	2
	City of JANESVILLE Ward 19	522	249	273	0	0
	City of JANESVILLE Ward 24	1,011	634	367	4	6
	City of JANESVILLE Ward 25	1,371	798	570	0	3
	City of JANESVILLE Ward 27	1,923	1,107	813	0	3
	City of JANESVILLE Ward 28	1,571	905	661	2	3
	County Totals:	28,621	17,205	11,335	13	68
	Office Totals:	28,621	17,205	11,335	13	68

Ward by Ward Report

2020 General Election

REPRESENTATIVE TO THE ASSEMBLY DISTRICT 45

		7.	DEM	REP	
		Total Votes Cast	Mark Spreitzer	Tawny Gustina	SCATTERING
GREEN	Town of ALBANY Wards 1-2	734	342	391	1
	Town of DECATUR Wards 1-3	1,047	463	584	0
	Town of JEFFERSON Wards 1-2	694	231	461	2
	Town of MOUNT PLEASANT Wards 2-3	230	118	112	0
	Town of SPRING GROVE Ward 1	524	173	351	0
	Town of SYLVESTER Wards 1-2	662	264	397	1
	Village of ALBANY Wards 1-2	523	297	226	0
	City of BRODHEAD Wards 1-6	1,493	714	778	1
	City of MONROE Ward 10	0	0	0	0
	County Totals:	5,907	2,602	3,300	5
ROCK	Town of AVON Ward 1	365	123	242	0
	Town of BELOIT Wards 1-3	1,299	555	743	1
	Town of BELOIT Wards 4-6	1,132	608	524	0
	Town of BELOIT Ward 11	240	108	131	1
	Town of MAGNOLIA Ward 1	436	213	223	0
	Town of NEWARK Wards 1-3	956	352	604	0
	Town of SPRING VALLEY Ward 1	434	171	262	1
	Town of UNION Wards 1-4	1,260	716	543	1
	Village of ORFORDVILLE Wards 1-2	748	387	361	0
	City of BELOIT Ward 1	394	238	156	0
	City of BELOIT Ward 2	843	455	387	1
	City of BELOIT Ward 3	770	380	389	1
	City of BELOIT Ward 4	715	358	357	0
	City of BELOIT Ward 5	679	348	328	3
	City of BELOIT Ward 6	487	329	158	0
	City of BELOIT Ward 7	450	301	148	1
	City of BELOIT Ward 8	43	35	8	0
	City of BELOIT Ward 9	465	295	170	0
	City of BELOIT Ward 10	637	373	263	1
Report Gene	erated - 11/18/2020 11:45:34 AM				Page 82 of 18

Report Generated - 11/18/2020 11:45:34 AM

Page 82 of 188

Ward by Ward Report

		5	DEM	REP		
		Total Votes Cast	Mark Spreitzer	Tawny Gustina	SCATTERING	
<	City of BELOIT Ward 11	715	423	289	3	
	City of BELOIT Ward 12	251	176	75	0	
	City of BELOIT Ward 13	426	346	78	2	
	City of BELOIT Ward 14	531	414	116	1	
	City of BELOIT Ward 15	556	369	187	0	
	City of BELOIT Ward 16	561	444	117	0	
	City of BELOIT Ward 17	789	537	252	0	
	City of BELOIT Ward 18	580	371	209	0	
	City of BELOIT Ward 19	439	292	147	0	
	CITY OF BRODHEAD Wards 7-8	75	45	30	0	
	City of EVANSVILLE Wards 1-11	3,187	2,087	1,098	2	
	County Totals:	20,463	11,849	8,595	19	
	Office Totals:	26,370	14,451	11,895	24	

Ward by Ward Report

2020 General Election

REPRESENTATIVE TO THE ASSEMBLY DISTRICT 46

		7 _	DEM	REP	
		Total Votes Cast	Gary Alan Hebl	Terry Lyon	SCATTERING
DANE	Town of COTTAGE GROVE Wards 1-2,4-5,7	1,664	1,005	658	1
	Town of DUNKIRK Wards 1,3,5	851	529	321	1
	Town of PLEASANT SPRINGS Wards 1-4	2,231	1,316	915	0
	Town of SUN PRAIRIE Wards 1-3	1,546	921	624	1
	Village of COTTAGE GROVE Wards 1-10,13	4,314	2,809	1,498	7
	Village of MCFARLAND Ward 14	0	0	0	0
	City of STOUGHTON Wards 1-2	1,947	1,294	652	1
	City of STOUGHTON Wards 3-4,12	1,889	1,319	570	0
	City of STOUGHTON Wards 5-6	2,073	1,471	600	2
	City of STOUGHTON Wards 7-8,15	2,030	1,389	639	2
	City of SUN PRAIRIE Wards 1-19,26	19,740	13,866	5,854	20
	County Totals:	38,285	25,919	12,331	35
	Office Totals:	38,285	25,919	12,331	35

Ward by Ward Report

2020 General Election

REPRESENTATIVE TO THE ASSEMBLY DISTRICT 47

		5	DEM	REP	
		Total Votes Cast	Jimmy Anderson	Phil Anderson	SCATTERING
DANE	Town of BLOOMING GROVE Wards 1-3	1,031	744	287	0
	Town of COTTAGE GROVE Wards 3,6	957	595	362	0
	Town of DUNN Wards 1-7	3,505	2,164	1,338	3
	Town of MADISON Wards 1-9	2,650	2,320	325	5
	Village of COTTAGE GROVE Wards 11-12	2	1	1	0
	Village of MCFARLAND Wards 1-13	5,848	3,976	1,864	8
	City of FITCHBURG Wards 1-4	2,597	2,111	485	1
	City of FITCHBURG Wards 5-9	4,439	3,309	1,123	7
	City of FITCHBURG Wards 10-13	2,543	2,100	440	3
	City of FITCHBURG Wards 15,18-19	3,694	2,758	934	2
	City of MADISON Ward 1	1,829	1,357	470	2
	City of MADISON Ward 2	1,019	830	189	0
	City of MADISON Ward 3	790	614	176	0
	City of MADISON Ward 13	545	451	91	3
	City of MADISON Ward 113	0	0	0	0
	City of MADISON Ward 123	0	0	0	0
	City of MADISON Ward 128	3	1	2	0
	City of MADISON Ward 129	5	3	2	0
	City of MADISON Ward 130	0	0	0	0
	City of MADISON Ward 131	3	3	0	0
	City of MADISON Ward 132	4	4	0	0
	City of MADISON Ward 133	2	1	1	0
	City of MADISON Ward 134	19	13	6	0
	City of MADISON Ward 139	0	0	0	0
	City of MONONA Wards 1-5	2,993	2,390	601	2
	City of MONONA Wards 6-10	2,839	2,202	634	3
	City of STOUGHTON Ward 16	0	0	0	0
	County Totals:	37,317	27,947	9,331	39
	Office Totals:	37,317	27,947	9,331	39
	anata d 44/40/0000 44:45:04 ANA				Dama 05 of 400

Page 85 of 188

Ward by Ward Report

2020 General Election

REPRESENTATIVE TO THE ASSEMBLY DISTRICT 48

		T	DEM	REP		
		Total Votes Cast	Samba Baldeh	Samuel Anderson	SCATTERING	
DANE	Village of MAPLE BLUFF Wards 1-2	1,051	690	361	0	
	City of MADISON Ward 4	583	429	154	0	
	City of MADISON Ward 5	950	703	245	2	
	City of MADISON Ward 6	1,656	1,311	344	1	
	City of MADISON Ward 7	1,065	791	272	2	
	City of MADISON Ward 8	1,888	1,427	458	3	
	City of MADISON Ward 9	2,901	2,237	662	2	
	City of MADISON Ward 10	1,481	1,132	347	2	
	City of MADISON Ward 11	762	634	128	0	
	City of MADISON Ward 12	1,706	1,363	343	0	
	City of MADISON Ward 14	514	431	82	1	
	City of MADISON Ward 15	1,075	920	155	0	
	City of MADISON Ward 16	2,541	2,185	353	3	
	City of MADISON Ward 17	737	610	127	0	
	City of MADISON Ward 18	796	674	120	2	
	City of MADISON Ward 19	730	630	98	2	
	City of MADISON Ward 21	895	731	164	0	
	City of MADISON Ward 22	1,406	1,118	285	3	
	City of MADISON Ward 23	1,133	841	291	1	
	City of MADISON Ward 24	1,183	835	348	0	
	City of MADISON Ward 25	1,910	1,583	325	2	
	City of MADISON Ward 26	1,063	820	240	3	
	City of MADISON Ward 27	7	6	1	0	
	City of MADISON Ward 31	1,081	935	143	3	
	City of MADISON Ward 32	659	563	93	3	
	City of MADISON Ward 33	981	817	162	2	
	City of MADISON Ward 34	842	729	113	0	
	City of MADISON Ward 35	1,043	869	170	4	
	City of MADISON Ward 36	1,154	922	231	1	

Report Generated - 11/18/2020 11:45:34 AM

Page 86 of 188

Ward by Ward Report

2020 General Election

			7	DEM	REP	
			Total Votes Cast	Samba Baldeh	Samuel Anderson	SCATTERING
DANE	City of MADISON Ward 37		1,430	1,180	250	0
	City of MADISON Ward 38		2,546	1,958	585	3
		County Totals:	37,769	30,074	7,650	45
		Office Totals:	37,769	30,074	7,650	45

Report Generated - 11/18/2020 11:45:34 AM

Ward by Ward Report

2020 General Election

REPRESENTATIVE TO THE ASSEMBLY DISTRICT 49

		7.	DEM	REP	
		Total Votes Cast	Shaun Murphy- Lopez	Travis Tranel	SCATTERING
GRANT	Town of BEETOWN Ward 1	345	74	271	0
	Town of BLOOMINGTON Ward 1	220	52	168	0
	Town of BOSCOBEL Wards 1-2	210	79	131	0
	Town of CASSVILLE Ward 1	211	49	162	0
	Town of CASTLE ROCK Ward 1	153	52	101	0
	Town of CLIFTON Wards 1-2	134	56	78	0
	Town of ELLENBORO Ward 1	330	90	240	0
	Town of FENNIMORE Wards 1-2	246	78	168	0
	Town of GLEN HAVEN Ward 1	221	49	172	0
	Town of HARRISON Ward 1	273	92	181	0
	Town of HAZEL GREEN Wards 1-2	566	293	271	2
	Town of HICKORY GROVE Ward 1	187	54	133	0
	Town of JAMESTOWN Wards 1-3	1,288	421	865	2
	Town of LIBERTY Ward 1	265	68	197	0
	Town of LIMA Ward 1	373	156	217	0
	Town of LITTLE GRANT Ward 1	162	46	116	0
	Town of MARION Ward 1	270	86	184	0
	Town of MILLVILLE Ward 1	96	43	53	0
	Town of MOUNT HOPE Ward 1	95	29	66	0
	Town of MOUNT IDA Ward 1	298	85	213	0
	Town of MUSCODA Ward 1	359	117	242	0
	Town of NORTH LANCASTER Wards 1-2	303	76	227	0
	Town of PARIS Wards 1-2	446	144	302	0
	Town of PATCH GROVE Ward 1	177	66	111	0
	Town of PLATTEVILLE Wards 1-3	886	374	511	1
	Town of POTOSI Ward 1	480	162	318	0
	Town of SMELSER Wards 1-2	485	185	300	0
	Town of SOUTH LANCASTER Wards 1-3	378	104	273	1
	Town of WATERLOO Ward 1	318	100	218	0

Ward by Ward Report

2020 General Election

		7	J		
		Total Votes Cast	Shaun Murphy- Lopez	Travis Tranel	SCATTERING
GRANT	Town of WATTERSTOWN Wards 1-2	196	65	131	0
	Town of WINGVILLE Ward 1	182	73	109	0
	Town of WOODMAN Ward 1	94	26	68	0
	Town of WYALUSING Ward 1	198	73	125	0
	Village of BAGLEY Ward 1	187	78	109	0
	Village of BLOOMINGTON Ward 1	373	103	270	0
	Village of BLUE RIVER Ward 1	211	92	119	0
	Village of CASSVILLE Wards 1-2	439	184	255	0
	Village of DICKEYVILLE Wards 1-2	585	231	354	0
	Village of HAZEL GREEN Wards 1-2	619	274	345	0
	Village of LIVINGSTON Ward 1	344	143	201	0
	Village of MONTFORT Ward 1	289	138	151	0
	Village of MOUNT HOPE Ward 1	101	40	61	0
	Village of MUSCODA Wards 1-2	560	252	308	0
	Village of PATCH GROVE Ward 1	85	39	46	0
	Village of POTOSI Ward 1	383	140	243	0
	Village of TENNYSON Ward 1	203	52	150	1
	Village of WOODMAN Ward 1	46	14	32	0
	City of BOSCOBEL Wards 1-4	1,291	580	711	0
	City of CUBA CITY Wards 1-4	982	478	504	0
	City of FENNIMORE Wards 1-4	1,220	462	758	0
	City of LANCASTER Wards 1-6	1,917	737	1,180	0
	City of PLATTEVILLE Wards 1-2	1,521	832	689	0
	City of PLATTEVILLE Wards 3-4	1,160	637	522	1
	City of PLATTEVILLE Wards 5-6	643	337	304	2
	City of PLATTEVILLE Wards 7-9	1,500	785	713	2
	County Totals:	25,104	10,145	14,947	12
IOWA	VILLAGE OF LIVINGSTON Ward 2	2	0	2	0
	VILLAGE OF MONTFORT Ward 2	55	28	27	0
	VILLAGE OF MUSCODA Ward 3	16	8	8	0

Report Generated - 11/18/2020 11:45:34 AM

Page 89 of 188

Ward by Ward Report

			7	DEM REP		
			Total Votes Cast	Shaun Murphy- Lopez	Travis Tranel	SCATTERING
IOWA		County Totals:	73	36	37	0
LAFAYETTE	Town of BENTON Wards 1-2		287	77	210	0
	Village of BENTON Ward 1		503	252	251	0
	VILLAGE OF HAZEL GREEN	Ward 3	14	5	9	0
	CITY OF CUBA CITY Ward 5		143	68	75	0
		County Totals:	947	402	545	0
RICHLAND	Town of AKAN Ward 1		226	85	141	0
	Town of BLOOM Ward 1		257	116	141	0
	Town of DAYTON Ward 1		383	153	230	0
	Town of EAGLE Ward 1		252	89	163	0
	Town of FOREST Ward 1		198	109	89	0
	Town of RICHWOOD Wards 1	-2	288	134	154	0
	Town of SYLVAN Wards 1-2		236	81	155	0
	Village of BOAZ Ward 1		66	30	36	0
	Village of VIOLA Ward 2		216	124	91	1
	Village of YUBA Ward 1		36	24	12	0
		County Totals:	2,158	945	1,212	1
		Office Totals:	28,282	11,528	16,741	13

Ward by Ward Report

2020 General Election

REPRESENTATIVE TO THE ASSEMBLY DISTRICT 50

		7.	DEM	REP	
		Total Votes Cast	Mark Waldon	Tony Kurtz	SCATTERING
JUNEAU	Town of ARMENIA Ward 1	425	134	291	0
	Town of CLEARFIELD Ward 1	361	97	264	0
	Town of CLEARFIELD Ward 2	98	25	73	0
	Town of CUTLER Ward 1	219	55	164	0
	Town of FINLEY Ward 1	63	15	48	0
	Town of FOUNTAIN Wards 1-2	361	118	243	0
	Town of GERMANTOWN Wards 1,3	530	153	377	0
	Town of GERMANTOWN Ward 2	507	156	351	0
	Town of KILDARE Ward 1	382	124	258	0
	Town of KINGSTON Ward 1	19	1	18	0
	Town of LEMONWEIR Wards 1-4	913	310	602	1
	Town of LINDINA Ward 1	455	168	287	0
	Town of LISBON Wards 1-2	527	165	362	0
	Town of LISBON Ward 3	5	1	4	0
	Town of LYNDON Wards 1-3	773	316	456	1
	Town of MARION Ward 1	250	65	185	0
	Town of NECEDAH Wards 1-4	1,378	347	1,028	3
	Town of ORANGE Ward 1	305	96	209	0
	Town of PLYMOUTH Ward 1	356	111	244	1
	Town of SEVEN MILE CREEK Wards 1-2	196	62	134	0
	Town of SUMMIT Ward 1	367	88	279	0
	Town of WONEWOC Wards 1-2	365	103	262	0
	Village of CAMP DOUGLAS Ward 1	302	87	215	0
	Village of HUSTLER Ward 1	103	40	63	0
	Village of LYNDON STATION Ward 1	223	94	129	0
	Village of NECEDAH Ward 1	459	175	284	0
	Village of UNION CENTER Ward 1	116	25	91	0
	Village of WONEWOC Ward 1	356	114	242	0
	City of ELROY Wards 1-7	573	217	355	1

Report Generated - 11/18/2020 11:45:34 AM

Page 91 of 188

Ward by Ward Report

		7_	DEM	REP	
		Total Votes Cast	Mark Waldon	Tony Kurtz	SCATTERING
JUNEAU	City of MAUSTON Wards 1-7	1,778	716	1,061	1
	City of NEW LISBON Wards 1-7	676	196	480	0
	County Totals:	13,441	4,374	9,059	8
MONROE	Town of CLIFTON Ward 1	231	78	153	0
	Town of GLENDALE Ward 1	359	98	261	0
	Village of KENDALL Ward 1	214	71	143	0
	County Totals:	804	247	557	0
RICHLAND	Town of HENRIETTA Ward 1	251	130	121	0
	Town of MARSHALL Wards 1-2	335	115	220	0
	Town of RICHLAND Wards 1-4	689	251	438	0
	Town of ROCKBRIDGE Wards 1-3	402	184	218	0
	Town of WESTFORD Ward 1	271	118	153	0
	Village of CAZENOVIA Ward 1	163	75	88	0
	City of RICHLAND CENTER Ward 1	222	88	134	0
	City of RICHLAND CENTER Ward 2	149	68	81	0
	City of RICHLAND CENTER Ward 3	183	87	96	0
	City of RICHLAND CENTER Ward 4	190	105	85	0
	City of RICHLAND CENTER Ward 5	203	96	107	0
	City of RICHLAND CENTER Ward 6	202	97	105	0
	City of RICHLAND CENTER Ward 7	175	84	91	0
	City of RICHLAND CENTER Ward 8	199	101	98	0
	City of RICHLAND CENTER Ward 9	230	88	142	0
	City of RICHLAND CENTER Ward 10	219	103	116	0
	City of RICHLAND CENTER Ward 11	187	90	97	0
	City of RICHLAND CENTER Ward 12	213	98	114	1
	City of RICHLAND CENTER Ward 13	0	0	0	0
	City of RICHLAND CENTER Ward 14	0	0	0	0
	County Totals:	4,483	1,978	2,504	1
SAUK	Town of DELLONA Wards 1-2	1,082	392	690	0

Ward by Ward Report

			7	DEM	REP	
			Total Votes Cast	Mark Waldon	Tony Kurtz	SCATTERING
SAUK	Town of EXCELSIOR Wards 1-	3	1,031	420	611	0
	Town of IRONTON Ward 1		308	95	213	0
	Town of LA VALLE Wards 1-3		946	313	633	0
	Town of REEDSBURG Wards 1	-3	712	245	467	0
	Town of WESTFIELD Ward 1		315	87	228	0
	Town of WINFIELD Wards 1-2		542	173	369	0
	Town of WOODLAND Ward 1		418	146	272	0
	VILLAGE OF CAZENOVIA War	d 2	9	3	6	0
	Village of IRONTON Ward 1		123	36	87	0
	Village of LAVALLE Ward 1		192	52	140	0
	Village of LOGANVILLE Ward 1		154	55	99	0
	Village of ROCK SPRINGS War	rd 1	168	50	118	0
	City of REEDSBURG Wards 1-7	15	4,680	2,123	2,557	0
	C	County Totals:	10,680	4,190	6,490	0
VERNON	Town of GREENWOOD Ward 1		230	83	147	0
	C	County Totals:	230	83	147	0
		Office Totals:	29,638	10,872	18,757	9

Ward by Ward Report

2020 General Election

REPRESENTATIVE TO THE ASSEMBLY DISTRICT 51

		7.	DEM	REP	
		Total Votes Cast	Kriss Marion	Todd Novak	SCATTERING
GREEN	Town of CADIZ Ward 1	473	165	308	0
	Town of CLARNO Wards 1-2	711	274	436	1
	Town of JORDAN Ward 1	341	143	198	0
	Town of MONROE Wards 1-2	742	316	426	0
	Village of BROWNTOWN Ward 1	125	46	79	0
	City of MONROE Wards 1-9	5,323	2,857	2,464	2
	County Totals:	7,715	3,801	3,911	3
IOWA	Town of CLYDE Ward 1	207	124	83	0
	Town of DODGEVILLE Wards 1-4	1,071	574	497	0
	Town of EDEN Ward 1	240	92	148	0
	Town of HIGHLAND Wards 1-2	423	177	246	0
	Town of LINDEN Wards 1-3	434	162	272	0
	Town of MIFFLIN Wards 1-2	282	109	173	0
	Town of MINERAL POINT Wards 1-2	596	237	359	0
	Town of PULASKI Ward 1	196	78	118	0
	Town of WYOMING Wards 1-2	258	169	89	0
	Village of AVOCA Ward 1	240	115	125	0
	VILLAGE OF BLANCHARDVILLE Ward 2	111	69	41	1
	Village of COBB Ward 1	256	126	129	1
	Village of HIGHLAND Ward 1	468	204	264	0
	Village of LINDEN Ward 1	242	117	125	0
	Village of REWEY Ward 1	120	69	51	0
	City of DODGEVILLE Wards 1-10	2,667	1,526	1,140	1
	City of MINERAL POINT Wards 1-6	1,517	955	561	1
	County Totals:	9,328	4,903	4,421	4
LAFAYETTE	Town of ARGYLE Wards 1-3	249	116	133	0
	Town of BELMONT Wards 1-2	355	144	211	0
	Town of BLANCHARD Ward 1	188	105	83	0

Report Generated - 11/18/2020 11:45:34 AM

Page 94 of 188

Ward by Ward Report

		7	DEM	REP	
		Total Votes Cast	Kriss Marion	Todd Novak	SCATTERING
LAFAYETTE	Town of DARLINGTON Wards 1-3	514	170	344	0
	Town of ELK GROVE Wards 1-2	230	73	157	0
	Town of FAYETTE Wards 1-2	213	57	156	0
	Town of GRATIOT Ward 1	313	97	216	0
	Town of KENDALL Ward 1	192	54	138	0
	Town of LAMONT Wards 1-2	166	63	103	0
	Town of MONTICELLO Ward 1	75	15	60	0
	Town of NEW DIGGINGS Ward 1	268	87	181	0
	Town of SEYMOUR Wards 1-2	176	44	132	0
	Town of SHULLSBURG Ward 1	179	78	101	0
	Town of WAYNE Ward 1	246	58	188	0
	Town of WHITE OAK SPRINGS Ward 1	73	20	53	0
	Town of WILLOW SPRINGS Ward 1	415	133	282	0
	Town of WIOTA Ward 1	485	198	287	0
	Village of ARGYLE Ward 1	403	232	171	0
	Village of BELMONT Ward 1	494	192	302	0
	Village of BLANCHARDVILLE Ward 1	355	220	134	1
	Village of GRATIOT Ward 1	112	53	59	0
	Village of SOUTH WAYNE Ward 1	197	66	131	0
	City of DARLINGTON Wards 1-6	1,019	495	524	0
	City of SHULLSBURG Wards 1-3	582	288	294	0
	County Totals:	7,499	3,058	4,440	1
RICHLAND	Town of BUENA VISTA Wards 1-3	852	344	508	0
	Town of BUENA VISTA Ward 4	2	0	2	0
	Town of ITHACA Ward 1	349	133	216	0
	Town of ORION Ward 1	302	137	165	0
	Town of WILLOW Ward 1	264	111	153	0
	Village of LONE ROCK Ward 1	403	186	217	0
	County Totals:	2,172	911	1,261	0

Ward by Ward Report

2020 General Election

		7	DEM	REP	
		Total Votes Cast	Kriss Marion	Todd Novak	SCATTERING
AUK	Town of BEAR CREEK Ward 1	366	176	190	0
	Town of FRANKLIN Wards 1-3	429	183	246	0
	Town of SPRING GREEN Wards 1-4	1,162	579	583	0
	Town of WASHINGTON Wards 1-2	398	147	251	0
	Village of LIME RIDGE Ward 1	91	41	50	0
	Village of PLAIN Ward 1	478	221	257	0
	Village of SPRING GREEN Wards 1-2	986	659	327	0
	County Totals:	3,910	2,006	1,904	0
	Office Totals:	30,624	14,679	15,937	8

SAUK

Ward by Ward Report

2020 General Election

REPRESENTATIVE TO THE ASSEMBLY DISTRICT 52

		5	DEM	REP	
		Total Votes Cast	Julie Schroeder	Jeremy Thiesfeldt	SCATTERING
FOND DU LAC	Town of BYRON Wards 1-2	1,088	244	844	0
	Town of CALUMET Ward 1	542	157	385	0
	Town of EMPIRE Wards 1-4	1,925	597	1,328	0
	Town of FOND DU LAC Wards 1,2-8	2,312	777	1,535	0
	Town of OAKFIELD Wards 1-2	425	98	327	0
	Town of TAYCHEEDAH Wards 1-5	3,141	872	2,269	0
	Village of OAKFIELD Wards 1-2	648	173	475	0
	City of FOND DU LAC Ward 1	769	337	432	0
	City of FOND DU LAC Ward 2	646	319	327	0
	City of FOND DU LAC Ward 3	1,084	449	635	0
	City of FOND DU LAC Ward 4	771	338	433	0
	City of FOND DU LAC Ward 5	1,339	644	695	0
	City of FOND DU LAC Ward 6	985	411	574	0
	City of FOND DU LAC Ward 7	745	307	438	0
	City of FOND DU LAC Ward 8	1,014	412	602	0
	City of FOND DU LAC Ward 9	661	333	328	0
	City of FOND DU LAC Ward 10	975	413	562	0
	City of FOND DU LAC Ward 11	597	293	304	0
	City of FOND DU LAC Ward 12	935	431	504	0
	City of FOND DU LAC Ward 13	631	305	326	0
	City of FOND DU LAC Ward 14	1,019	389	630	0
	City of FOND DU LAC Ward 15	800	304	496	0
	City of FOND DU LAC Ward 16	690	324	366	0
	City of FOND DU LAC Ward 17	215	99	116	0
	City of FOND DU LAC Ward 18	73	19	54	0
	City of FOND DU LAC Ward 19	698	302	396	0
	City of FOND DU LAC Ward 20	0	0	0	0
	City of FOND DU LAC Ward 21	1,022	457	565	0
	City of FOND DU LAC Ward 22	1,105	416	689	0

Report Generated - 11/18/2020 11:45:34 AM

Page 97 of 188

Ward by Ward Report

		5	DEM	REP	
		Total Votes Cast	Julie Schroeder	Jeremy Thiesfeldt	SCATTERING
FOND DU LAC	City of FOND DU LAC Ward 23	1,166	460	706	0
	City of FOND DU LAC Ward 24	1,245	512	733	0
	City of FOND DU LAC Ward 25	1,436	482	954	0
	City of FOND DU LAC Ward 26	0	0	0	0
	City of FOND DU LAC Ward 27	0	0	0	0
	City of FOND DU LAC Ward 28	0	0	0	0
	City of FOND DU LAC Ward 29	0	0	0	0
	City of FOND DU LAC Ward 30	0	0	0	0
	City of FOND DU LAC Ward 31	0	0	0	0
	County Totals	30,702	11,674	19,028	0
	Office Totals	s: 30,702	11,674	19,028	0

Ward by Ward Report

2020 General Election

REPRESENTATIVE TO THE ASSEMBLY DISTRICT 53

		7.	REP	IND	
		Total Votes Cast	Michael Schraa	Joseph Connelly	SCATTERING
DODGE	City of WAUPUN Wards 1-8	2,224	1,510	714	0
	County Totals:	2,224	1,510	714	0
FOND DU LAC	Town of ELDORADO Wards 1-3	838	651	187	0
	Town of FOND DU LAC Ward 1A	0	0	0	0
	Town of FRIENDSHIP Wards 1-3	1,407	1,036	371	0
	Town of LAMARTINE Wards 1-2	1,092	863	229	0
	Town of ROSENDALE Ward 1	416	330	86	0
	Town of SPRINGVALE Ward 1	419	333	86	0
	Town of WAUPUN Wards 1-2	866	682	184	0
	Village of NORTH FOND DU LAC Wards 1-7	2,369	1,528	841	0
	Village of ROSENDALE Wards 1-2	585	456	129	0
	CITY OF WAUPUN Wards 9-9A, 10-12	1,819	1,344	475	0
	County Totals:	9,811	7,223	2,588	0
WINNEBAGO	Town of ALGOMA Wards 1-2,7-10	2,073	1,280	791	2
	Town of ALGOMA Wards 3-6	2,288	1,367	919	2
	Town of BLACK WOLF Wards 1-3	1,611	1,099	511	1
	Town of NEKIMI Wards 1-2	865	633	229	3
	Town of NEPEUSKUN Ward 1	443	336	107	0
	Town of OMRO Wards 1-3	1,512	1,056	451	5
	Town of OSHKOSH Wards 1A,2-5	1,617	1,079	536	2
	Town of OSHKOSH Ward 1B	45	29	15	1
	Town of RUSHFORD Wards 1-2	967	758	207	2
	Town of UTICA Wards 1-2	832	618	211	3
	City of OMRO Wards 1-9	1,853	1,222	629	2
	City of OSHKOSH Ward 22B	0	0	0	0
	City of OSHKOSH Ward 23B	55	25	30	0
	City of OSHKOSH Ward 24	594	335	256	3
	City of OSHKOSH Ward 25A	291	138	151	2

Ward by Ward Report

			7	REP	IND	
			Total Votes Cast	Michael Schraa	Joseph Connelly	SCATTERING
WINNEBAGO	City of OSHKOSH Ward 26		782	458	320	4
	City of OSHKOSH Ward 28B		300	182	118	0
	City of OSHKOSH Ward 29B		18	14	4	0
	City of OSHKOSH Ward 30		90	53	37	0
	City of OSHKOSH Ward 31		394	231	161	2
	City of OSHKOSH Ward 32		0	0	0	0
	City of OSHKOSH Ward 33		115	67	48	0
	City of OSHKOSH Ward 34		5	1	4	0
	City of OSHKOSH Ward 35		23	17	6	0
	City of OSHKOSH Ward 36		6	5	1	0
	City of OSHKOSH Ward 37		9	8	1	0
	City of OSHKOSH Ward 38		10	5	5	0
	City of OSHKOSH Ward 39		2	0	2	0
	City of OSHKOSH Ward 40		5	5	0	0
	City of OSHKOSH Ward 41		5	3	2	0
	City of OSHKOSH Ward 43		1	1	0	0
		County Totals:	16,811	11,025	5,752	34
		Office Totals:	28,846	19,758	9,054	34


Ward by Ward Report

2020 General Election

REPRESENTATIVE TO THE ASSEMBLY DISTRICT 54

			5	DEM	REP		
			Total Votes Cast	Gordon Hintz	Donny Herman	SCATTERING	
WINNEBAGO	City of OSHKOSH Ward 1		1,359	778	580	1	
	City of OSHKOSH Ward 2		1,090	672	417	1	
	City of OSHKOSH Ward 3		325	184	141	0	
	City of OSHKOSH Ward 4		460	276	182	2	
	City of OSHKOSH Ward 5		798	494	303	1	
	City of OSHKOSH Ward 6		942	599	339	4	
	City of OSHKOSH Ward 7		1,293	769	522	2	
	City of OSHKOSH Ward 8		1,173	671	501	1	
	City of OSHKOSH Ward 9		898	543	350	5	
	City of OSHKOSH Ward 10		1,272	703	569	0	
	City of OSHKOSH Ward 11		1,142	603	538	1	
	City of OSHKOSH Ward 12		1,034	554	479	1	
	City of OSHKOSH Ward 13		1,242	603	638	1	
	City of OSHKOSH Ward 14		1,324	649	674	1	
	City of OSHKOSH Ward 15		1,149	572	576	1	
	City of OSHKOSH Ward 16		1,471	722	748	1	
	City of OSHKOSH Ward 17		1,181	675	504	2	
	City of OSHKOSH Ward 18		1,437	710	727	0	
	City of OSHKOSH Ward 19		994	476	518	0	
	City of OSHKOSH Ward 20		615	280	333	2	
	City of OSHKOSH Ward 21		1,039	592	446	1	
	City of OSHKOSH Ward 22A		1,521	746	774	1	
	City of OSHKOSH Ward 23A		1,096	622	474	0	
	City of OSHKOSH Ward 25B		934	534	399	1	
	City of OSHKOSH Ward 27		1,143	630	512	1	
	City of OSHKOSH Ward 28A		1,068	540	527	1	
	City of OSHKOSH Ward 29A		583	290	292	1	
	City of OSHKOSH Ward 42		0	0	0	0	
		County Totals:	28,583	15,487	13,063	33	

Ward by Ward Report



Ward by Ward Report

2020 General Election

REPRESENTATIVE TO THE ASSEMBLY DISTRICT 55

		5	DEM	REP	
		Total Votes Cast	Daniel Schierl	Rachael Cabral- Guevara	SCATTERING
OUTAGAMIE	Town of GRAND CHUTE Wards 4-6,9-14	5,953	2,735	3,218	0
	Town of GREENVILLE Ward 4	127	35	92	0
	Town of GREENVILLE Ward 9	1,364	449	915	0
	City of APPLETON Ward 55	478	257	221	0
	City of APPLETON Ward 56	0	0	0	0
	City of APPLETON Ward 57	2	0	2	0
	County Totals:	7,924	3,476	4,448	0
WINNEBAGO	Town of CLAYTON Wards 1-7	2,869	920	1,942	7
	Town of NEENAH Wards 1-4	2,371	992	1,375	4
	Village of FOX CROSSING Wards 1-2,4,7	3,655	1,543	2,110	2
	Village of FOX CROSSING Wards 3,5-6	3,099	1,297	1,801	1
	Village of FOX CROSSING Ward 14	1	0	1	0
	Village of FOX CROSSING Ward 15	0	0	0	0
	City of MENASHA Ward 1B	0	0	0	0
	City of MENASHA Ward 5B	0	0	0	0
	City of NEENAH Wards 1-4	2,339	1,268	1,068	3
	City of NEENAH Wards 5-8	1,791	921	867	3
	City of NEENAH Wards 9-12	2,630	1,332	1,293	5
	City of NEENAH Wards 13-16	2,586	1,310	1,273	3
	City of NEENAH Wards 17-20,26	2,322	1,136	1,183	3
	City of NEENAH Wards 21-25,28	3,162	1,463	1,695	4
	County Totals:	26,825	12,182	14,608	35
	Office Totals:	34,749	15,658	19,056	35

Ward by Ward Report

2020 General Election

REPRESENTATIVE TO THE ASSEMBLY DISTRICT 56

		Ţ.	DEM	REP	
		Total Votes Cast	Diana Lawrence	Dave Murphy	SCATTERING
OUTAGAMIE	Town of DALE Wards 1-3	1,824	456	1,368	0
	Town of GRAND CHUTE Wards 1-3,15-17	6,245	2,644	3,601	0
	Town of GRAND CHUTE Wards 7-8	1,077	542	535	0
	Town of GREENVILLE Wards 1-3,5	3,522	1,157	2,365	0
	Town of GREENVILLE Ward 6	235	61	174	0
	Town of GREENVILLE Ward 7	1,028	336	692	0
	Town of GREENVILLE Ward 8	1,315	359	956	0
	Village of LITTLE CHUTE Wards 15-16	0	0	0	0
	City of APPLETON Ward 4	884	401	483	0
	City of APPLETON Ward 5	3	1	2	0
	City of APPLETON Ward 15	860	417	443	0
	City of APPLETON Ward 16	684	334	350	0
	City of APPLETON Ward 17	807	398	409	0
	City of APPLETON Ward 18	647	271	376	0
	City of APPLETON Ward 19	1,512	656	856	0
	City of APPLETON Ward 20	1,182	503	679	0
	City of APPLETON Ward 21	41	13	28	0
	City of APPLETON Ward 22	107	28	79	0
	City of APPLETON Ward 23	0	0	0	0
	City of APPLETON Ward 35	996	494	502	0
	City of APPLETON Ward 36	1,238	616	622	0
	City of APPLETON Ward 37	801	413	388	0
	City of APPLETON Ward 38	1,686	735	951	0
	City of APPLETON Ward 39	865	363	502	0
	City of APPLETON Ward 40	26	8	18	0
	City of APPLETON Ward 41	204	58	146	0
	City of APPLETON Ward 42	963	443	520	0
	City of APPLETON Ward 43	842	449	393	0
	City of APPLETON Ward 48	165	101	64	0

Page 104 of 188

Ward by Ward Report

		7	DEM	REP	
		Total Votes Cast	Diana Lawrence	Dave Murphy	SCATTERING
OUTAGAMIE	City of APPLETON Ward 53	15	15	0	0
	City of APPLETON Ward 54	918	487	431	0
	City of APPLETON Ward 60	0	0	0	0
	City of APPLETON Ward 61	0	0	0	0
	County Totals:	30,692	12,759	17,933	0
WINNEBAGO	Town of POYGAN Wards 1-2	843	237	606	0
	Town of VINLAND Wards 1A,2	1,265	450	815	0
	Town of VINLAND Ward 1B	6	2	4	0
	Town of WINCHESTER Wards 1-2	1,192	349	843	0
	Town of WINNECONNE Wards 1-4	1,748	544	1,203	1
	Town of WINNECONNE Ward 5	4	0	4	0
	Town of WOLF RIVER Wards 1-2A	586	139	447	0
	Town of WOLF RIVER Wards 2B-2C	241	61	180	0
	Village of WINNECONNE Wards 1-4	1,556	510	1,042	4
	City of NEENAH Ward 27	9	3	6	0
	County Totals:	7,450	2,295	5,150	5
	Office Totals:	38,142	15,054	23,083	5

Ward by Ward Report

2020 General Election

REPRESENTATIVE TO THE ASSEMBLY DISTRICT 57

		7	DEM	REP	
		Total Votes Cast	Lee Snodgrass	Eric J. Beach	SCATTERING
OUTAGAMIE	Town of GRAND CHUTE Ward 18	2	0	2	0
	City of APPLETON Ward 1	743	447	296	0
	City of APPLETON Ward 2	1,425	860	565	0
	City of APPLETON Ward 3	1,655	1,170	485	0
	City of APPLETON Ward 6	543	313	230	0
	City of APPLETON Ward 7	1,065	563	502	0
	City of APPLETON Ward 8	801	637	164	0
	City of APPLETON Ward 9	943	497	446	0
	City of APPLETON Ward 10	650	345	305	0
	City of APPLETON Ward 11	532	289	243	0
	City of APPLETON Ward 24	465	290	175	0
	City of APPLETON Ward 25	1,007	567	440	0
	City of APPLETON Ward 27	1,026	636	390	0
	City of APPLETON Ward 28	968	551	417	0
	City of APPLETON Ward 29	1,182	740	442	0
	City of APPLETON Ward 30	974	559	415	0
	City of APPLETON Ward 33	1,113	605	508	0
	City of APPLETON Ward 34	338	206	132	0
	City of APPLETON Ward 49	100	59	41	0
	City of APPLETON Ward 50	150	90	60	0
	City of APPLETON Ward 51	972	630	342	0
	City of APPLETON Ward 52	108	67	41	0
	County Totals:	16,762	10,121	6,641	0
WINNEBAGO	Village of FOX CROSSING Wards 8-10	1,934	903	1,029	2
	Village of FOX CROSSING Wards 11-13	1,783	899	882	2
	CITY OF APPLETON Ward 31	101	53	48	0
	CITY OF APPLETON Ward 32	355	234	121	0
	City of MENASHA Wards 1A,2,4,7	2,036	1,015	1,017	4
	City of MENASHA Wards 3,14-15,30	1,000	491	509	0
Report Generate	ed - 11/18/2020 11:45:34 AM				Page 106 of 18

Report Generated - 11/18/2020 11:45:34 AM

Page 106 of 188

Ward by Ward Report

		7	DEM	REP	
		Total Votes Cast	Lee Snodgrass	Eric J. Beach	SCATTERING
WINNEBAGO	City of MENASHA Wards 5A,6,8-9,23-29,31- 35,38-42	2,111	1,071	1,039	1
	City of MENASHA Wards 10-13,21-22,36-37	2,178	1,185	991	2
	County Totals:	11,498	5,851	5,636	11
	Office Totals:	28,260	15,972	12,277	11

Ward by Ward Report

2020 General Election

REPRESENTATIVE TO THE ASSEMBLY DISTRICT 58

		5	REP		
		Total Votes Cast	Rick Gundrum	SCATTERING	
WASHINGTON	Town of POLK Wards 1-6	2,360	2,360	0	
	Town of TRENTON Wards 1-2,8	610	610	0	
	Town of WEST BEND Wards 1-8	2,597	2,597	0	
	Village of JACKSON Wards 1-9	3,585	3,585	0	
	Village of RICHFIELD Ward 4	862	862	0	
	Village of RICHFIELD Wards 5-6	1,936	1,936	0	
	Village of SLINGER Wards 1-8	2,879	2,879	0	
	City of WEST BEND Wards 1-3	1,584	1,584	0	
	City of WEST BEND Wards 4-6	1,610	1,610	0	
	City of WEST BEND Wards 7-8	2,001	2,001	0	
	City of WEST BEND Wards 9-10,32,36	1,618	1,618	0	
	City of WEST BEND Wards 11-14,28	1,607	1,607	0	
	City of WEST BEND Wards 15-19	1,669	1,669	0	
	City of WEST BEND Wards 20-22	1,602	1,602	0	
	City of WEST BEND Wards 23-24,26,33	1,752	1,752	0	
	County Totals:	28,272	28,272	0	
	Office Totals:	28,272	28,272	0	

Ward by Ward Report

2020 General Election

REPRESENTATIVE TO THE ASSEMBLY DISTRICT 59

		5	REP	
		Total Votes Cast	Timothy Ramthun	SCATTERING
CALUMET	Town of BROTHERTOWN Wards 1-2	721	717	4
	Town of NEW HOLSTEIN Wards 1-3	746	743	3
	CITY OF KIEL Ward 10	1	1	0
	City of NEW HOLSTEIN Wards 1-5	1,417	1,417	0
	County Totals:	2,885	2,878	7
FOND DU LAC	Town of ASHFORD Wards 1-3	977	977	0
	Town of AUBURN Wards 1-3	1,443	1,443	0
	Town of CALUMET Ward 2	327	327	0
	Town of EDEN Wards 1-2	573	573	0
	Town of FOREST Wards 1-2	588	588	0
	Town of MARSHFIELD Wards 1-2	602	602	0
	Town of OSCEOLA Wards 1-2	1,023	1,023	0
	Village of CAMPBELLSPORT Wards 1-4	904	904	0
	Village of EDEN Ward 1	389	389	0
	VILLAGE OF KEWASKUM Ward 6	0	0	0
	Village of MOUNT CALVARY Ward 1	255	255	0
	Village of ST. CLOUD Ward 1	282	282	0
	County Totals:	7,363	7,363	0
SHEBOYGAN	Town of GREENBUSH Wards 1-3	794	784	10
	Town of LYNDON Wards 1-3	828	815	13
	Town of MITCHELL Wards 1-3	662	653	9
	Town of RUSSELL Ward 1	210	210	0
	Town of SCOTT Wards 1-3	1,022	1,009	13
	Village of CASCADE Ward 1	366	359	7
	Village of WALDO Ward 1	259	255	4
	County Totals:	4,141	4,085	56
WASHINGTON	Town of ADDISON Wards 1-6	1,888	1,888	0
	Town of BARTON Wards 1-4	1,583	1,583	0

Ward by Ward Report

		5	REP	
		Total Votes Cast	Timothy Ramthun	SCATTERING
WASHINGTON	Town of HARTFORD Wards 1-5	2,009	2,009	0
	Town of KEWASKUM Wards 1-2	650	650	0
	Town of WAYNE Wards 1-3	1,244	1,244	0
	Village of KEWASKUM Wards 1-5,7	1,993	1,993	0
	Village of SLINGER Ward 9	0	0	0
	City of HARTFORD Wards 3-5,31-32,34	1,194	1,194	0
	City of HARTFORD Wards 6,9-10,15-17,20,23 -25,28,33,35-36	1,806	1,806	0
	City of HARTFORD Wards 11-14,21-22,26- 27,29-30	2,430	2,430	0
	County Totals:	14,797	14,797	0
	Office Totals:	29,186	29,123	63

Ward by Ward Report

2020 General Election

REPRESENTATIVE TO THE ASSEMBLY DISTRICT 60

		7.			
		Total Votes Cast	Robert Brooks	SCATTERING	
OZAUKEE	Town of BELGIUM Wards 1-3	776	761	15	
	Town of CEDARBURG Wards 1-2	681	650	31	
	Town of CEDARBURG Wards 3-4	837	811	26	
	Town of CEDARBURG Wards 5-6,10	1,003	967	36	
	Town of CEDARBURG Wards 7-9	996	960	36	
	Town of FREDONIA Wards 1-4	1,154	1,132	22	
	Town of PORT WASHINGTON Wards 1-2	797	772	25	
	Town of SAUKVILLE Wards 1-3	1,012	990	22	
	Village of BELGIUM Wards 1-3	1,175	1,157	18	
	Village of FREDONIA Wards 1-3	1,137	1,110	27	
	VILLAGE OF NEWBURG Ward 3	46	46	0	
	Village of SAUKVILLE Wards 1,6-7	1,026	979	47	
	Village of SAUKVILLE Wards 2-5	923	878	45	
	City of CEDARBURG Ward 1	919	860	59	
	City of CEDARBURG Wards 2,9	923	853	70	
	City of CEDARBURG Ward 3	769	728	41	
	City of CEDARBURG Wards 4,8	724	686	38	
	City of CEDARBURG Ward 5	764	724	40	
	City of CEDARBURG Ward 6	813	763	50	
	City of CEDARBURG Ward 7	769	729	40	
	City of PORT WASHINGTON Ward 1	750	730	20	
	City of PORT WASHINGTON Ward 2	695	654	41	
	City of PORT WASHINGTON Ward 3	689	653	36	
	City of PORT WASHINGTON Ward 4	911	859	52	
	City of PORT WASHINGTON Ward 5	900	855	45	
	City of PORT WASHINGTON Ward 6	678	636	42	
	City of PORT WASHINGTON Ward 7	708	668	40	
	County Totals:	22,575	21,611	964	

Ward by Ward Report

		7	REP	
		Total Votes Cast	Robert Brooks	SCATTERING
WASHINGTON	Town of FARMINGTON Wards 1-5	2,031	2,031	0
	Town of JACKSON Wards 1-6	2,635	2,635	0
	Town of TRENTON Wards 3-7	2,043	2,043	0
	Village of JACKSON Wards 10-13	1	1	0
	Village of NEWBURG Wards 1-2	529	529	0
	City of WEST BEND Wards 25,27	3	3	0
	City of WEST BEND Ward 29	0	0	0
	City of WEST BEND Wards 30-31,34-35	0	0	0
	County Totals:	7,242	7,242	0
	Office Totals:	29,817	28,853	964

Ward by Ward Report

2020 General Election

REPRESENTATIVE TO THE ASSEMBLY DISTRICT 61

		7	REP	DEM		
		Total Votes Cast	Samantha Kerkman	Steve Kundert (write-in)	SCATTERING	
KENOSHA	Town of BRIGHTON Wards 1-4	870	854	0	16	
	Town of PARIS Wards 1-2	840	816	1	23	
	Town of RANDALL Wards 1-7	1,704	1,631	3	70	
	Town of SOMERS Ward 1	64	62	0	2	
	Village of BRISTOL Wards 1-3,8	1,522	1,482	0	40	
	Village of BRISTOL Wards 4-7	1,220	1,181	4	35	
	Village of PADDOCK LAKE Wards 1-6	1,405	1,354	0	51	
	Village of PLEASANT PRAIRIE Wards 1-3	2,294	2,194	0	100	
	Village of PLEASANT PRAIRIE Wards 4-5	1,225	1,175	0	50	
	Village of PLEASANT PRAIRIE Wards 6-7,12	2,351	2,232	0	119	
	Village of PLEASANT PRAIRIE Wards 8-11	2,619	2,535	0	84	
	Village of PLEASANT PRAIRIE Wards 13-14	1,504	1,444	0	60	
	Village of SALEM LAKES Wards 1-5,10	3,419	3,271	0	148	
	Village of SALEM LAKES Wards 6-9	2,641	2,545	0	96	
	Village of SALEM LAKES Wards 11-13	1,156	1,120	0	36	
	Village of SOMERS Wards 1-4	1,338	1,294	0	44	
	Village of SOMERS Ward 11	317	304	0	13	
	Village of TWIN LAKES Wards 1-9	2,863	2,760	0	103	
	City of KENOSHA Ward 88	0	0	0	0	
	City of KENOSHA Ward 89	0	0	0	0	
	City of KENOSHA Ward 90	0	0	0	0	
	City of KENOSHA Ward 91	0	0	0	0	
	City of KENOSHA Ward 95	0	0	0	0	
	City of KENOSHA Ward 97	0	0	0	0	
	City of KENOSHA Ward 104	0	0	0	0	
	City of KENOSHA Ward 111	0	0	0	0	
	City of KENOSHA Ward 115	0	0	0	0	
	County Totals:	29,352	28,254	8	1,090	
	Office Totals:	29,352	28,254	8	1,090	
Depart Canar	atod 11/10/2020 11:15:21 AM				Dogo 112 of	£ 4 0 0

Page 113 of 188

Ward by Ward Report

2020 General Election

REPRESENTATIVE TO THE ASSEMBLY DISTRICT 62

	5		DEM	REP		
		Total Votes Cast	August Schutz	Robert Wittke	SCATTERING	
RACINE	Town of NORWAY Wards 1-11	5,381	1,311	4,067	3	
	Village of CALEDONIA Wards 1-2	2,071	597	1,472	2	
	Village of CALEDONIA Wards 3,4-5	2,592	995	1,595	2	
	Village of CALEDONIA Wards 6-8	2,283	952	1,329	2	
	Village of CALEDONIA Wards 9-10,12-13	3,244	1,455	1,788	1	
	Village of CALEDONIA Wards 11,14-15,17	3,180	1,243	1,935	2	
	Village of CALEDONIA Wards 16,18-19	2,015	733	1,279	3	
	Village of MOUNT PLEASANT Ward 5	839	390	449	0	
	Village of NORTH BAY Ward 1	163	82	81	0	
	Village of Raymond Wards 1-6	2,689	762	1,923	4	
	Village of WIND POINT Wards 1-3	1,281	608	673	0	
	City of RACINE Ward 13	1,059	614	444	1	
	City of RACINE Ward 16	1,341	739	600	2	
	City of RACINE Ward 20	1,415	767	647	1	
	City of RACINE Ward 27	1,606	941	663	2	
	City of RACINE Ward 28	1,297	719	577	1	
	City of RACINE Ward 34	989	564	424	1	
	City of RACINE Ward 35	884	517	364	3	
	City of RACINE Ward 36	705	474	230	1	
	County Totals:	35,034	14,463	20,540	31	
	Office Totals:	35,034	14,463	20,540	31	

Ward by Ward Report

2020 General Election

REPRESENTATIVE TO THE ASSEMBLY DISTRICT 63

		5	J DEM		
		Total Votes Cast	Joel Jacobsen	Robin J. Vos	SCATTERING
RACINE	Town of BURLINGTON Wards 1-7	2,370	774	1,595	1
	Town of BURLINGTON Ward 11	448	171	277	0
	Town of DOVER Wards 1-8	2,206	683	1,522	1
	Village of CALEDONIA Ward 3B	0	0	0	0
	Village of CALEDONIA Ward 20	559	238	321	0
	Village of MOUNT PLEASANT Wards 1,17,20	1,665	793	872	0
	Village of MOUNT PLEASANT Wards 2-4,11	2,378	1,346	1,028	4
	Village of MOUNT PLEASANT Wards 6-8	2,178	1,112	1,063	3
	Village of MOUNT PLEASANT Wards 9,13-14	2,723	1,133	1,586	4
	Village of MOUNT PLEASANT Wards 10,12,15-16	3,579	1,623	1,952	4
	Village of ROCHESTER Wards 1-6	2,574	765	1,807	2
	Village of STURTEVANT Wards 1-8	2,788	1,290	1,494	4
	Village of UNION GROVE Wards 1-7	2,665	954	1,709	2
	Village of Yorkville Wards 1-5	2,075	633	1,440	2
	City of BURLINGTON Wards 1-4	2,913	1,307	1,599	7
	City of BURLINGTON Wards 5-8	2,966	1,310	1,654	2
	County Totals:	34,087	14,132	19,919	36
WALWORTH	CITY OF BURLINGTON Ward 9	0	0	0	0
	County Totals:	0	0	0	0
	Office Totals:	34,087	14,132	19,919	36

Ward by Ward Report

2020 General Election

REPRESENTATIVE TO THE ASSEMBLY DISTRICT 64

		J.	DEM	REP	
		Total Votes Cast	Tip McGuire	Ed Hibsch	SCATTERING
KENOSHA	Town of SOMERS Ward 2	488	232	255	1
	Village of SOMERS Wards 5-6,9-10	1,427	726	699	2
	Village of SOMERS Wards 7-8	749	404	343	2
	Village of SOMERS Ward 12	509	214	295	0
	City of KENOSHA Ward 1	579	390	189	0
	City of KENOSHA Ward 2	494	283	210	1
	City of KENOSHA Ward 3	213	155	58	0
	City of KENOSHA Ward 4	771	515	255	1
	City of KENOSHA Ward 13	706	405	300	1
	City of KENOSHA Ward 14	724	441	281	2
	City of KENOSHA Ward 15	1,018	624	392	2
	City of KENOSHA Ward 16	421	236	184	1
	City of KENOSHA Ward 17	168	106	62	0
	City of KENOSHA Ward 18	725	454	270	1
	City of KENOSHA Ward 19	277	179	97	1
	City of KENOSHA Ward 20	601	332	269	0
	City of KENOSHA Ward 21	318	150	167	1
	City of KENOSHA Ward 22	1,539	827	710	2
	City of KENOSHA Ward 23	366	221	145	0
	City of KENOSHA Ward 24	686	414	272	0
	City of KENOSHA Ward 25	759	477	279	3
	City of KENOSHA Ward 45	405	267	138	0
	City of KENOSHA Ward 47	238	146	92	0
	City of KENOSHA Ward 50	502	343	158	1
	City of KENOSHA Ward 54	813	424	388	1
	City of KENOSHA Ward 63	599	338	259	2
	City of KENOSHA Ward 64	692	381	310	1
	City of KENOSHA Ward 65	33	17	16	0
	City of KENOSHA Ward 68	384	203	180	1

Report Generated - 11/18/2020 11:45:34 AM

Page 116 of 188

Ward by Ward Report

		5	DEM	REP	
		Total Votes Cast	Tip McGuire	Ed Hibsch	SCATTERING
KENOSHA	City of KENOSHA Ward 69	67	41	26	0
	City of KENOSHA Ward 70	25	18	7	0
	City of KENOSHA Ward 71	310	193	117	0
	City of KENOSHA Ward 72	807	427	380	0
	City of KENOSHA Ward 73	663	365	297	1
	City of KENOSHA Ward 74	5	0	5	0
	City of KENOSHA Ward 75	723	309	414	0
	City of KENOSHA Ward 76	549	246	302	1
	City of KENOSHA Ward 77	944	487	454	3
	City of KENOSHA Ward 78	853	462	390	1
	City of KENOSHA Ward 79	945	530	413	2
	City of KENOSHA Ward 82	157	91	66	0
	City of KENOSHA Ward 83	0	0	0	0
	City of KENOSHA Ward 84	320	188	129	3
	City of KENOSHA Ward 85	31	21	10	0
	City of KENOSHA Ward 86	223	134	88	1
	City of KENOSHA Ward 87	452	235	217	0
	City of KENOSHA Ward 92	3	3	0	0
	City of KENOSHA Ward 93	3	0	3	0
	City of KENOSHA Ward 94	1	0	1	0
	City of KENOSHA Ward 96	1	0	1	0
	City of KENOSHA Ward 98	0	0	0	0
	City of KENOSHA Ward 99	3	2	1	0
	City of KENOSHA Ward 100	0	0	0	0
	City of KENOSHA Ward 101	3	0	3	0
	City of KENOSHA Ward 102	0	0	0	0
	City of KENOSHA Ward 103	0	0	0	0
	City of KENOSHA Ward 105	1	0	1	0
	City of KENOSHA Ward 106	0	0	0	0
	City of KENOSHA Ward 107	2	1	1	0

Ward by Ward Report

		7	DEM	REP	
		Total Votes Cast	Tip McGuire	Ed Hibsch	SCATTERING
KENOSHA	City of KENOSHA Ward 108	0	0	0	0
	City of KENOSHA Ward 109	2	0	2	0
	City of KENOSHA Ward 110	0	0	0	0
	City of KENOSHA Ward 112	0	0	0	0
	City of KENOSHA Ward 113	0	0	0	0
	City of KENOSHA Ward 114	1	0	1	0
	City of KENOSHA Ward 116	2	2	0	0
	County Totals:	24,300	13,659	10,602	39
RACINE	Village of ELMWOOD PARK Ward 1	328	151	177	0
	Village of MOUNT PLEASANT Wards 18,23	808	524	284	0
	Village of MOUNT PLEASANT Wards 19,21- 22	2,602	1,217	1,382	3
	City of RACINE Ward 25	1,012	728	284	0
	City of RACINE Ward 26	169	85	84	0
	County Totals:	4,919	2,705	2,211	3
	Office Totals:	29,219	16,364	12,813	42

Ward by Ward Report

2020 General Election

REPRESENTATIVE TO THE ASSEMBLY DISTRICT 65

		5_	DEM	REP	
		Total Votes Cast	Tod Ohnstad	Crystal J. Miller	SCATTERING
KENOSHA	City of KENOSHA Ward 5	468	317	150	1
	City of KENOSHA Ward 6	528	317	211	0
	City of KENOSHA Ward 7	361	274	86	1
	City of KENOSHA Ward 8	1,017	664	350	3
	City of KENOSHA Ward 9	448	275	173	0
	City of KENOSHA Ward 10	393	284	109	0
	City of KENOSHA Ward 11	433	294	138	1
	City of KENOSHA Ward 12	609	367	240	2
	City of KENOSHA Ward 26	350	217	133	0
	City of KENOSHA Ward 27	574	387	187	0
	City of KENOSHA Ward 28	377	266	110	1
	City of KENOSHA Ward 29	384	270	114	0
	City of KENOSHA Ward 30	379	268	111	0
	City of KENOSHA Ward 31	788	476	311	1
	City of KENOSHA Ward 32	274	186	87	1
	City of KENOSHA Ward 33	26	23	3	0
	City of KENOSHA Ward 34	426	236	188	2
	City of KENOSHA Ward 35	803	467	335	1
	City of KENOSHA Ward 36	254	202	52	0
	City of KENOSHA Ward 37	740	458	279	3
	City of KENOSHA Ward 38	1,051	618	431	2
	City of KENOSHA Ward 39	643	349	293	1
	City of KENOSHA Ward 40	296	178	118	0
	City of KENOSHA Ward 41	451	243	208	0
	City of KENOSHA Ward 42	430	244	184	2
	City of KENOSHA Ward 43	841	469	371	1
	City of KENOSHA Ward 44	538	304	234	0
	City of KENOSHA Ward 46	405	291	114	0
	City of KENOSHA Ward 48	292	209	83	0

Report Generated - 11/18/2020 11:45:34 AM

Page 119 of 188

Ward by Ward Report

			7	DEM	REP	
			Total Votes Cast	Tod Ohnstad	Crystal J. Miller	SCATTERING
KENOSHA	City of KENOSHA Ward 49		390	245	144	1
	City of KENOSHA Ward 51		399	223	176	0
	City of KENOSHA Ward 52		702	441	260	1
	City of KENOSHA Ward 53		284	145	137	2
	City of KENOSHA Ward 55		390	221	169	0
	City of KENOSHA Ward 56		526	296	230	0
	City of KENOSHA Ward 57		816	464	352	0
	City of KENOSHA Ward 58		55	30	25	0
	City of KENOSHA Ward 59		1,000	517	482	1
	City of KENOSHA Ward 60		833	447	386	0
	City of KENOSHA Ward 61		429	212	217	0
	City of KENOSHA Ward 62		908	510	397	1
	City of KENOSHA Ward 66		1,258	689	569	0
	City of KENOSHA Ward 67		744	435	309	0
	City of KENOSHA Ward 80		195	126	69	0
	City of KENOSHA Ward 81		321	202	119	0
		County Totals:	23,829	14,356	9,444	29
		Office Totals:	23,829	14,356	9,444	29

Ward by Ward Report

2020 General Election

REPRESENTATIVE TO THE ASSEMBLY DISTRICT 66

			7 _	DEM	REP		
			Total Votes Cast	Greta Neubauer	Will Leverson	SCATTERING	
RACINE	City of RACINE Ward 1		843	606	233	4	
	City of RACINE Ward 2		612	506	106	0	
	City of RACINE Ward 3		1,229	916	310	3	
	City of RACINE Ward 4		546	496	50	0	
	City of RACINE Ward 5		439	388	50	1	
	City of RACINE Ward 6		610	469	141	0	
	City of RACINE Ward 7		432	363	69	0	
	City of RACINE Ward 8		565	458	106	1	
	City of RACINE Ward 9		799	582	216	1	
	City of RACINE Ward 10		908	586	321	1	
	City of RACINE Ward 11		833	544	287	2	
	City of RACINE Ward 12		842	509	331	2	
	City of RACINE Ward 14		1,151	750	399	2	
	City of RACINE Ward 15		896	645	250	1	
	City of RACINE Ward 17		446	324	121	1	
	City of RACINE Ward 18		342	301	39	2	
	City of RACINE Ward 19		300	263	37	0	
	City of RACINE Ward 21		887	633	250	4	
	City of RACINE Ward 22		1,488	952	531	5	
	City of RACINE Ward 23		1,203	794	406	3	
	City of RACINE Ward 24		1,101	691	409	1	
	City of RACINE Ward 29		1,161	727	432	2	
	City of RACINE Ward 30		937	654	280	3	
	City of RACINE Ward 31		589	339	250	0	
	City of RACINE Ward 32		679	500	178	1	
	City of RACINE Ward 33		856	526	329	1	
		County Totals:	20,694	14,522	6,131	41	
		Office Totals:	20,694	14,522	6,131	41	

Ward by Ward Report

2020 General Election

REPRESENTATIVE TO THE ASSEMBLY DISTRICT 67

		7.	DEM	REP	
		Total Votes Cast	Chris Kapsner	Rob Summerfield	SCATTERING
BARRON	VILLAGE OF NEW AUBURN Ward 2	11	3	8	0
	County Totals:	11	3	8	0
CHIPPEWA	Town of ANSON Wards 1-3	1,483	511	972	0
	Town of ANSON Ward 4	4	0	4	0
	Town of ARTHUR Ward 1	395	99	296	0
	Town of AUBURN Ward 1	430	112	318	0
	Town of BIRCH CREEK Ward 1	338	107	231	0
	Town of BLOOMER Wards 1-2	587	122	465	0
	Town of CLEVELAND Ward 1	537	152	385	0
	Town of COLBURN Ward 1	475	112	363	0
	Town of COOKS VALLEY Ward 1	433	90	343	0
	Town of DELMAR Ward 1	530	141	389	0
	Town of EAGLE POINT Wards 1-5	2,076	710	1,366	0
	Town of ESTELLA Ward 1	252	52	200	0
	Town of GOETZ Wards 1-2	461	142	319	0
	Town of GOETZ Ward 3	11	2	9	0
	Town of HOWARD Ward 1	449	159	290	0
	Town of LAKE HOLCOMBE Wards 1-2	606	164	442	0
	Town of RUBY Ward 1	247	54	193	0
	Town of SAMPSON Ward 1	579	150	429	0
	Town of TILDEN Wards 1-3	984	292	692	0
	Town of WHEATON Wards 1-3	1,646	641	1,005	0
	Town of WOODMOHR Wards 1-2	613	142	471	0
	Village of CADOTT Wards 1-3	664	246	418	0
	Village of NEW AUBURN Ward 1	264	63	201	0
	City of BLOOMER Wards 1-4	1,973	511	1,462	0
	City of CHIPPEWA FALLS Ward 1	941	434	507	0
	City of CHIPPEWA FALLS Ward 2	1,187	574	612	1
	City of CHIPPEWA FALLS Ward 3B	0	0	0	0
Dement Camera	to d 44/40/0000 44:45:04 ANA				Dama 400 af 40

Report Generated - 11/18/2020 11:45:34 AM

Page 122 of 188

Ward by Ward Report

	REP	
Total Votes Cast	Rob Summerfield	SCATTERING
CHIPPEWA City of CHIPPEWA FALLS Ward 3 1,178 570	608	0
City of CHIPPEWA FALLS Ward 3A 1 1	I 0	0
City of CHIPPEWA FALLS Ward 4 819 433	3 386	0
City of CHIPPEWA FALLS Ward 5 1,011 509	9 500	2
City of CHIPPEWA FALLS Ward 5A 0 0) 0	0
City of CHIPPEWA FALLS Ward 6 893 406	6 487	0
City of CHIPPEWA FALLS Ward 7 985 432	2 553	0
City of CORNELL Wards 1-4 729 236	6 493	0
CITY OF EAU CLAIRE Ward 78 0 0) 0	0
County Totals: 23,781 8,369	9 15,409	3
DUNNTown of COLFAX Wards 1-3714263	3 451	0
Town of ELK MOUND Wards 1-3 1,004 335	5 669	0
Town of GRANT Wards 1-2 255 84	171	0
Town of HAY RIVER Wards 1-2 342 124	1 218	0
Town of OTTER CREEK Ward 1 311 110) 201	0
Town of RED CEDAR Wards 1-3 1,360 513	8 847	0
Town of SAND CREEK Ward 1 335 117	7 218	0
Town of SHERIDAN Ward 1 276 94	182	0
Town of SHERMAN Ward 1 589 212	2 377	0
Town of SPRING BROOK Wards 1-2 997 355	5 642	0
Town of TAINTER Wards 1-3 1,604 680	924	0
Town of WILSON Ward 1 279 110) 169	0
Village of COLFAX Wards 1-2 568 261	307	0
Village of ELK MOUND Ward 1 416 194	1 222	0
Village of RIDGELAND Ward 1 121 46	6 75	0
Village of WHEELER Ward 1 135 53	8 82	0
City of MENOMONIE Ward 12 0 0) 0	0
County Totals: 9,306 3,551	5,755	0

Ward by Ward Report

2020 General Election

REPRESENTATIVE TO THE ASSEMBLY DISTRICT 68

		7 _	DEM	REP	
		Total Votes Cast	Emily Berge	Jesse James	SCATTERING
CHIPPEWA	Town of EDSON Wards 1-2	484	134	350	0
	Town of HALLIE Ward 1	115	56	59	0
	Town of LAFAYETTE Wards 1-9	3,982	1,563	2,419	0
	Town of SIGEL Wards 1-2	599	199	400	0
	Village of BOYD Ward 1	291	87	204	0
	Village of LAKE HALLIE Wards 1-8	3,856	1,517	2,339	0
	City of CHIPPEWA FALLS Ward 7A	0	0	0	0
	CITY OF EAU CLAIRE Ward 16	1,023	526	497	0
	City of STANLEY Wards 1-4,6-7	957	324	633	0
	County Totals:	11,307	4,406	6,901	0
CLARK	Town of BUTLER Ward 1	63	19	44	0
	Town of EATON Wards 1-2	290	77	213	0
	Town of FOSTER Ward 1	82	26	56	0
	Town of HENDREN Ward 1	208	77	131	0
	Town of HIXON Wards 1-2	244	69	175	0
	Town of LONGWOOD Wards 1-2	239	54	185	0
	Town of MEAD Ward 1	142	46	96	0
	Town of MENTOR Ward 1	264	64	200	0
	Town of RESEBURG Wards 1-2	191	68	123	0
	Town of SEIF Ward 1	119	43	76	0
	Town of WARNER Wards 1-2	230	58	172	0
	Town of WITHEE Ward 1	320	94	226	0
	Town of WORDEN Ward 1	257	58	199	0
	Village of WITHEE Ward 1	241	75	164	2
	City of GREENWOOD Wards 1-2	542	198	344	0
	CITY OF STANLEY Ward 5	2	2	0	0
	City of THORP Wards 1-4	738	236	502	0
	County Totals:	4,172	1,264	2,906	2

Ward by Ward Report

			5_	DEM	REP	
			Total Votes Cast	Emily Berge	Jesse James	SCATTERING
EAU CLAIRE	Town of BRIDGE CREEK Wa	rds 1-2	681	207	474	0
	Town of CLEAR CREEK Ward	ds 1-2	480	179	301	0
	Town of FAIRCHILD Ward 1		169	37	132	0
	Town of LINCOLN Wards 1-2		666	202	464	0
	Town of LUDINGTON Ward 1		633	225	407	1
	Town of OTTER CREEK War		257	86	171	0
	Town of SEYMOUR Wards 1-	6	2,130	888	1,242	0
	Town of WILSON Ward 1		220	48	172	0
	Village of FAIRCHILD Ward 1		227	73	154	0
	Village of FALL CREEK Ward	s 1-2	806	324	482	0
	City of ALTOONA Wards 1-11		4,473	2,093	2,379	1
	City of AUGUSTA Wards 1-5		706	222	484	0
	City of EAU CLAIRE Ward 11		1,136	567	568	1
	City of EAU CLAIRE Ward 36		325	161	163	1
	City of EAU CLAIRE Ward 37		664	344	320	0
	City of EAU CLAIRE Ward 54		0	0	0	0
	City of EAU CLAIRE Ward 76		0	0	0	0
		County Totals:	13,573	5,656	7,913	4
JACKSON	Town of CLEVELAND Ward 1		274	79	195	0
	Town of GARFIELD Ward 1		400	136	264	0
		County Totals:	674	215	459	0
TREMPEALEA	Town of SUMNER Ward 1		509	191	317	1
U	City of OSSEO Wards 1-3		927	430	497	0
		County Totals:	1,436	621	814	1
		Office Totals:	31,162	12,162	18,993	7

Ward by Ward Report

2020 General Election

REPRESENTATIVE TO THE ASSEMBLY DISTRICT 69

		7 _	DEM	REP	
		Total Votes Cast	Brian Giles	Donna M. Rozar	SCATTERING
CLARK	Town of BEAVER Ward 1	302	87	215	0
	Town of COLBY Wards 1-3	293	72	220	1
	Town of DEWHURST Ward 1	225	79	146	0
	Town of FREMONT Wards 1-2	549	132	416	1
	Town of GRANT Wards 1-2	410	122	288	0
	Town of GREEN GROVE Wards 1-2	222	59	163	0
	Town of HEWETT Wards 1-2	200	79	121	0
	Town of HOARD Wards 1-2	256	60	196	0
	Town of LEVIS Wards 1-2	266	77	189	0
	Town of LOYAL Wards 1-2	278	56	222	0
	Town of LYNN Wards 1-2	280	72	208	0
	Town of MAYVILLE Wards 1-2	366	88	278	0
	Town of PINE VALLEY Wards 1-2	682	208	474	0
	Town of SHERMAN Wards 1-2	342	66	276	0
	Town of SHERWOOD Ward 1	166	75	91	0
	Town of UNITY Ward 1	347	85	260	2
	Town of WASHBURN Ward 1	162	35	127	0
	Town of WESTON Wards 1-2	328	90	238	0
	Town of YORK Wards 1-2	357	121	236	0
	Village of CURTISS Ward 1	55	18	37	0
	Village of DORCHESTER Ward 1	312	72	240	0
	Village of GRANTON Ward 1	169	56	113	0
	VILLAGE OF UNITY Ward 2	62	11	51	0
	City of ABBOTSFORD Wards 2-5,7	631	224	407	0
	City of COLBY Wards 2-4	554	171	383	0
	City of LOYAL Wards 1-2	619	180	439	0
	City of NEILLSVILLE Ward 1	228	77	151	0
	City of NEILLSVILLE Ward 2	294	128	166	0
	City of NEILLSVILLE Ward 3	322	145	177	0

Report Generated - 11/18/2020 11:45:34 AM

Page 126 of 188

Ward by Ward Report

2020 General Election

		7	DEM	REP	
		Total Votes Cast	Brian Giles	Donna M. Rozar	SCATTERING
CLARK	City of NEILLSVILLE Ward 4	189	66	123	0
	City of NEILLSVILLE Ward 5	133	46	87	0
	City of OWEN Wards 1-3	474	179	294	1
	County Totals:	10,073	3,036	7,032	5
MARATHON	Town of BRIGHTON Ward 1	280	51	229	0
	Town of CLEVELAND Wards 1-2	892	215	677	0
	Town of EAU PLEINE Ward 1	403	110	293	0
	Town of FRANKFORT Ward 1	332	78	252	2
	Town of HULL Ward 1	330	67	263	0
	Town of MCMILLAN Wards 1-3	1,279	472	807	0
	Town of SPENCER Wards 1-2	899	257	641	1
	Town of WIEN Ward 1	436	118	317	1
	VILLAGE OF DORCHESTER Ward 2	2	2	0	0
	Village of EDGAR Wards 1-2	816	283	533	0
	Village of FENWOOD Ward 1	92	18	74	0
	Village of SPENCER Wards 1-3	937	300	636	1
	Village of STRATFORD Wards 1-2	866	247	618	1
	Village of UNITY Ward 1	104	22	82	0
	CITY OF ABBOTSFORD Wards 1,6	147	45	102	0
	CITY OF COLBY Ward 1	252	86	165	1
	CITY OF MARSHFIELD Wards 12,20-21,24	469	218	251	0
	County Totals:	8,536	2,589	5,940	7
WOOD	Town of CAMERON Ward 1	306	96	209	1
	Town of CARY Ward 1	259	81	178	0
	Town of LINCOLN Wards 1-2	1,013	328	685	0
	Town of ROCK Ward 1	541	146	395	0
	City of MARSHFIELD Wards 1,11	605	248	356	1
	City of MARSHFIELD Ward 2	738	318	420	0
	City of MARSHFIELD Wards 3,13	1,238	565	673	0
	City of MARSHFIELD Wards 4,14	1,130	537	593	0
					_

Report Generated - 11/18/2020 11:45:34 AM

Page 127 of 188

Ward by Ward Report

2020 General Election

		7	DEM	REP	
		Total Votes Cast	Brian Giles	Donna M. Rozar	SCATTERING
WOOD	City of MARSHFIELD Wards 5,15	891	403	484	4
	City of MARSHFIELD Wards 6,17,25-26	1,161	488	669	4
	City of MARSHFIELD Wards 9,18	860	398	462	0
	City of MARSHFIELD Ward 10	846	373	472	1
	County Totals:	9,588	3,981	5,596	11
	Office Totals:	28,197	9,606	18,568	23

Report Generated - 11/18/2020 11:45:34 AM

Ward by Ward Report

2020 General Election

REPRESENTATIVE TO THE ASSEMBLY DISTRICT 70

		7.	DEM	REP	
		Total Votes Cast	John Iver Baldus	Nancy Lynn VanderMeer	SCATTERING
JACKSON	Town of BEAR BLUFF Ward 1	99	6	93	0
	Town of CITY POINT Ward 1	112	37	75	0
	Town of KNAPP Ward 1	202	46	156	0
	Town of MANCHESTER Ward 1	465	143	322	0
	Town of MILLSTON Ward 1	97	28	69	0
	County Totals:	975	260	715	0
MONROE	Town of BYRON Ward 1	624	177	447	0
	Town of GRANT Ward 1	266	51	215	0
	Town of GREENFIELD Wards 1-2	418	93	325	0
	Town of LAFAYETTE Wards 1-2	186	54	132	0
	Town of LA GRANGE Wards 1A,2A,3A	1,156	317	838	1
	Town of LA GRANGE Wards 1B,2B,3B	78	11	67	0
	Town of LINCOLN Ward 1	478	95	383	0
	Town of LITTLE FALLS Wards 1-2	836	237	598	1
	Town of NEW LYME Ward 1	120	28	92	0
	Town of OAKDALE Ward 1	410	89	321	0
	Town of SCOTT Ward 1	55	5	50	0
	Town of SPARTA Wards 1-6	1,818	609	1,207	2
	Village of OAKDALE Ward 1	140	36	103	1
	VILLAGE OF ROCKLAND Ward 2	0	0	0	0
	Village of WARRENS Ward 1	267	66	200	1
	Village of WYEVILLE Ward 1	73	21	52	0
	City of SPARTA Wards 1-6	1,482	578	904	0
	City of SPARTA Wards 7-12	1,653	639	1,013	1
	City of SPARTA Wards 13-18,20-23	1,134	461	672	1
	City of TOMAH Wards 1-5A,6	1,340	511	827	2
	City of TOMAH Wards 5B,24	0	0	0	0
	City of TOMAH Wards 7-11,18	1,503	484	1,018	1
	City of TOMAH Wards 12-16	1,342	463	875	4
Report Gener	ated - 11/18/2020 11:45:34 AM				Page 129 of

Report Generated - 11/18/2020 11:45:34 AM

Page 129 of 188

Ward by Ward Report

2020 General Election

		7 _	DEM	REP	
		Total Votes Cast	John Iver Baldus	Nancy Lynn VanderMeer	SCATTERING
MONROE	County Totals:	15,379	5,025	10,339	15
PORTAGE	Town of CARSON Wards 1-2	877	292	585	0
	Town of DEWEY Ward 1	630	249	381	0
	Town of EAU PLEINE Ward 1	641	209	432	0
	Town of HULL Wards 1-3	1,182	555	626	1
	Town of HULL Wards 4-5	1,076	449	627	0
	Town of HULL Wards 6-8	1,189	591	596	2
	Village of JUNCTION CITY Ward 1	196	79	117	0
	VILLAGE OF MILLADORE Ward 2	4	3	1	0
	City of STEVENS POINT Wards 34,42	0	0	0	0
	City of STEVENS POINT Wards 35,40,43,46- 47	10	3	7	0
	City of STEVENS POINT Wards 36,38,41,45	0	0	0	0
	City of STEVENS POINT Wards 37,39,44	2	2	0	0
	County Totals:	5,807	2,432	3,372	3
WOOD	Town of ARPIN Wards 1-3	516	129	387	0
	Town of CRANMOOR Ward 1	101	34	67	0
	Town of DEXTER Ward 1	228	60	168	0
	Town of HANSEN Ward 1	447	99	348	0
	Town of HILES Ward 1	94	18	76	0
	Town of MILLADORE Ward 1	378	107	271	0
	Town of PORT EDWARDS Wards 1-4	767	256	511	0
	Town of REMINGTON Ward 1	151	40	111	0
	Town of RICHFIELD Wards 1-3	918	242	676	0
	Town of RUDOLPH Wards 1-2	637	189	447	1
	Town of SENECA Wards 1-3	637	231	406	0
	Town of SHERRY Ward 1	446	119	326	1
	Town of SIGEL Wards 1-3	613	201	412	0
	Town of WOOD Ward 1	484	127	357	0
	Village of ARPIN Ward 1	144	37	107	0

Report Generated - 11/18/2020 11:45:34 AM

Page 130 of 188

Ward by Ward Report

		5	DEM	REP	
		Total Votes Cast	John Iver Baldus	Nancy Lynn VanderMeer	SCATTERING
WOOD	Village of MILLADORE Ward 1	146	52	94	0
	Village of RUDOLPH Ward 1	264	89	175	0
	Village of VESPER Ward 1	297	80	217	0
	City of NEKOOSA Wards 1-4	1,179	391	788	0
	City of PITTSVILLE Ward 1	438	100	338	0
	County Totals:	8,885	2,601	6,282	2
	Office Totals:	31,046	10,318	20,708	20

Ward by Ward Report

2020 General Election

REPRESENTATIVE TO THE ASSEMBLY DISTRICT 71

		5	DEM	REP	
		Total Votes Cast	Katrina Shankland	Scott C. Soik	SCATTERING
PORTAGE	Town of ALBAN Ward 1	540	248	292	0
	Town of AMHERST Wards 1-2	917	443	474	0
	Town of BELMONT Ward 1	382	137	245	0
	Town of BUENA VISTA Wards 1-2	734	252	482	0
	Town of GRANT Ward 3	225	76	148	1
	Town of LANARK Wards 1-2	961	438	523	0
	Town of LINWOOD Wards 1-2	735	296	439	0
	Town of NEW HOPE Ward 1	500	301	199	0
	Town of PLOVER Wards 1-3	929	384	544	1
	Town of SHARON Wards 1-3	1,417	602	814	1
	Town of STOCKTON Wards 1-5	1,913	834	1,079	0
	Village of AMHERST Wards 1-2	640	344	296	0
	Village of AMHERST JUNCTION Ward 1	221	84	137	0
	Village of NELSONVILLE Ward 1	110	71	39	0
	Village of PARK RIDGE Ward 1	388	250	138	0
	Village of PLOVER Wards 1-3	2,447	1,303	1,142	2
	Village of PLOVER Wards 4-6	2,796	1,455	1,339	2
	Village of PLOVER Wards 7-9	2,268	1,266	1,001	1
	Village of ROSHOLT Ward 1	260	117	142	1
	Village of WHITING Wards 1-4	1,041	598	443	0
	City of STEVENS POINT Wards 1-3	1,038	744	292	2
	City of STEVENS POINT Wards 4-6	821	577	244	0
	City of STEVENS POINT Wards 7-9	721	512	208	1
	City of STEVENS POINT Wards 10-12	1,089	733	354	2
	City of STEVENS POINT Wards 13-15	1,236	850	384	2
	City of STEVENS POINT Wards 16-18	1,619	983	636	0
	City of STEVENS POINT Wards 19-21	1,267	824	442	1
	City of STEVENS POINT Wards 22-24	1,481	924	556	1
	City of STEVENS POINT Wards 25-27	1,191	753	437	1

Page 132 of 188

Ward by Ward Report

		7	DEM	REP	
		Total Votes Cast	Katrina Shankland	Scott C. Soik	SCATTERING
PORTAGE	City of STEVENS POINT Wards 28-30	1,363	863	500	0
	City of STEVENS POINT Wards 31-33	729	491	237	1
	County Totals:	31,979	17,753	14,206	20
	Office Totals:	31,979	17,753	14,206	20

Ward by Ward Report

2020 General Election

REPRESENTATIVE TO THE ASSEMBLY DISTRICT 72

		5	DEM	REP	
		Total Votes Cast	Criste Greening	Scott S. Krug	SCATTERING
ADAMS	Town of BIG FLATS Wards 1-2	540	182	358	0
	Town of COLBURN Ward 1	142	47	95	0
	Town of LEOLA Ward 1	162	32	130	0
	Town of MONROE Ward 1	281	104	177	0
	Town of PRESTON Wards 1-2	773	282	491	0
	Town of RICHFIELD Ward 1	99	26	73	0
	Town of ROME Wards 1-5	2,212	891	1,319	2
	Town of STRONGS PRAIRIE Wards 1-3	689	258	430	1
	County Totals:	4,898	1,822	3,073	3
PORTAGE	Town of ALMOND Ward 1	437	121	316	0
	Town of GRANT Wards 1-2,4	965	359	605	1
	Town of PINE GROVE Wards 1-2	406	147	259	0
	Village of ALMOND Ward 1	191	61	130	0
	County Totals:	1,999	688	1,310	1
WAUSHARA	Town of COLOMA Ward 1	420	143	277	0
	Town of DAKOTA Wards 1-2	611	187	424	0
	Town of DEERFIELD Ward 1	454	156	298	0
	Town of HANCOCK Ward 1	324	95	229	0
	Town of MARION Wards 1-4	1,311	427	884	0
	Town of OASIS Ward 1	244	72	172	0
	Town of PLAINFIELD Ward 1	296	70	226	0
	Town of RICHFORD Wards 1-2	261	59	202	0
	Town of ROSE Wards 1-2	405	167	238	0
	Town of WAUTOMA Wards 1-3	837	276	561	0
	Village of COLOMA Ward 1	257	68	189	0
	Village of HANCOCK Ward 1	210	75	135	0
	Village of PLAINFIELD Ward 1	383	149	234	0
	City of WAUTOMA Wards 1-3	810	317	493	0

Report Generated - 11/18/2020 11:45:34 AM

Page 134 of 188

Ward by Ward Report

		7	DEM	REP	
		Total Votes Cast	Criste Greening	Scott S. Krug	SCATTERING
WAUSHARA	County Totals:	6,823	2,261	4,562	0
WOOD	Town of GRAND RAPIDS Wards 1-11	4,890	2,016	2,873	1
	Town of SARATOGA Wards 1-9	3,026	1,197	1,828	1
	Village of BIRON Ward 1	472	199	272	1
	Village of PORT EDWARDS Wards 1-3	1,025	438	587	0
	City of WISCONSIN RAPIDS Wards 1-10,22- 23	4,243	1,924	2,312	7
	City of WISCONSIN RAPIDS Wards 11-21,24- 29	4,475	2,078	2,391	6
	County Totals:	18,131	7,852	10,263	16
	Office Totals:	31,851	12,623	19,208	20

Ward by Ward Report

2020 General Election

REPRESENTATIVE TO THE ASSEMBLY DISTRICT 73

		5	DEM	REP	
		Total Votes Cast	Nick Milroy	Keith Kern	SCATTERING
BURNETT	Town of BLAINE Ward 1	146	39	107	0
	Town of DEWEY Ward 1	298	98	200	0
	Town of JACKSON Ward 1	695	303	392	0
	Town of LA FOLLETTE Wards 1-2	329	145	184	0
	Town of OAKLAND Wards 1-2	673	299	374	0
	Town of RUSK Ward 1	281	93	188	0
	Town of SAND LAKE Ward 1	328	147	181	0
	Town of SCOTT Wards 1-2	442	190	252	0
	Town of SWISS Wards 1-2	455	216	239	0
	Town of UNION Ward 1	244	89	155	0
	Town of WEBB LAKE Ward 1	334	136	198	0
	County Totals:	4,225	1,755	2,470	0
DOUGLAS	Town of AMNICON Wards 1-2	717	347	370	0
	Town of BENNETT Ward 1	430	181	249	0
	Town of DAIRYLAND Ward 1	126	30	96	0
	Town of GORDON Ward 1	506	201	305	0
	Town of HAWTHORNE Wards 1-2	675	281	394	0
	Town of LAKESIDE Ward 1	433	201	232	0
	Town of MAPLE Ward 1	427	240	187	0
	Town of OAKLAND Wards 1-2	728	358	370	0
	Town of PARKLAND Wards 1-2	696	393	303	0
	Town of SOLON SPRINGS Wards 1-3	673	276	397	0
	Town of SUMMIT Wards 1-2	656	354	302	0
	Town of SUPERIOR Wards 1-2	1,452	693	759	0
	Town of WASCOTT Ward 1	582	260	322	0
	Village of LAKE NEBAGAMON Wards 1-2	756	334	422	0
	Village of OLIVER Ward 1	270	152	118	0
	Village of POPLAR Ward 1	377	142	235	0
	Village of SOLON SPRINGS Ward 1	396	176	220	0
Report Genera	ated - 11/18/2020 11:45:34 AM				Page 136 of

Report Generated - 11/18/2020 11:45:34 AM

Page 136 of 188

Ward by Ward Report

		7	DEM	REP	
		Total Votes Cast	Nick Milroy	Keith Kern	SCATTERING
DOUGLAS	Village of SUPERIOR Ward 1	434	229	205	0
	City of SUPERIOR Wards 1-3,7-8	2,903	1,723	1,180	0
	City of SUPERIOR Wards 4-6,9-12	2,829	1,611	1,218	0
	City of SUPERIOR Wards 13-16,20-22	2,732	1,695	1,037	0
	City of SUPERIOR Wards 17-19,30-32	1,823	1,172	651	0
	City of SUPERIOR Wards 23-29	2,904	1,615	1,289	0
	County Totals:	23,525	12,664	10,861	0
WASHBURN	Town of BROOKLYN Ward 1	214	83	131	0
	Town of CASEY Ward 1	310	128	182	0
	Town of CHICOG Wards 1-2	216	91	125	0
	Town of EVERGREEN Wards 1-2	742	304	437	1
	Town of FROG CREEK Ward 1	79	28	51	0
	Town of GULL LAKE Ward 1	139	63	76	0
	Town of MINONG Wards 1-2	647	272	375	0
	Town of SPOONER Wards 1-3	504	186	318	0
	Town of SPRINGBROOK Ward 1	299	105	193	1
	Town of STINNETT Ward 1	125	39	86	0
	Town of TREGO Wards 1-2	631	252	379	0
	Village of MINONG Ward 1	269	112	157	0
	City of SPOONER Wards 1-6	1,188	543	645	0
	County Totals:	5,363	2,206	3,155	2
	Office Totals:	33,113	16,625	16,486	2

Ward by Ward Report

2020 General Election

REPRESENTATIVE TO THE ASSEMBLY DISTRICT 74

		7.	DEM	REP	
		Total Votes Cast	Beth Meyers	James Bolen	SCATTERING
ASHLAND	Town of AGENDA Ward 1	253	71	182	0
	Town of ASHLAND Ward 1	309	166	143	0
	Town of CHIPPEWA Ward 1	221	91	130	0
	Town of GINGLES Ward 1	497	257	239	1
	Town of GORDON Wards 1-2	182	70	112	0
	Town of JACOBS Ward 1	361	130	231	0
	Town of LA POINTE Ward 1	289	249	40	0
	Town of MARENGO Wards 1-2	227	113	114	0
	Town of MORSE Wards 1-3	331	162	169	0
	Town of PEEKSVILLE Wards 1-2	98	36	62	0
	Town of SANBORN Wards 1-2	518	439	79	0
	Town of SHANAGOLDEN Ward 1	83	39	44	0
	Town of WHITE RIVER Wards 1-2	552	178	374	0
	Village of BUTTERNUT Wards 1-2	179	82	97	0
	City of ASHLAND Wards 1-5	2,013	1,275	737	1
	City of ASHLAND Wards 6-11	2,167	1,446	718	3
	City of MELLEN Ward 1	339	188	151	0
	County Totals:	8,619	4,992	3,622	5
BAYFIELD	Town of BARKSDALE Ward 1	535	309	226	0
	Town of BARNES Ward 1	659	312	347	0
	Town of BAYFIELD Ward 1	559	422	137	0
	Town of BAYVIEW Ward 1	363	234	129	0
	Town of BELL Ward 1	266	185	81	0
	Town of CABLE Ward 1	603	279	324	0
	Town of CLOVER Ward 1	206	125	81	0
	Town of DELTA Ward 1	257	125	132	0
	Town of DRUMMOND Ward 1	368	194	174	0
	Town of EILEEN Wards 1-2	469	228	241	0
	Town of GRAND VIEW Ward 1	352	173	179	0
Report Genera	ated - 11/18/2020 11:45:34 AM				Page 138 of

Report Generated - 11/18/2020 11:45:34 AM

Page 138 of 188

Ward by Ward Report

2020 General Election

		2	DEM	REP	
		Total Votes Cast	Beth Meyers	James Bolen	SCATTERING
BAYFIELD	Town of HUGHES Ward 1	345	169	176	0
	Town of IRON RIVER Wards 1-2	802	380	422	0
	Town of KELLY Ward 1	269	119	150	0
	Town of KEYSTONE Ward 1	233	93	140	0
	Town of LINCOLN Ward 1	188	78	110	0
	Town of MASON Ward 1	189	93	96	0
	Town of NAMAKAGON Ward 1	263	111	152	0
	Town of ORIENTA Ward 1	101	44	57	0
	Town of OULU Ward 1	378	185	193	0
	Town of PILSEN Ward 1	148	79	69	0
	Town of PORT WING Ward 1	274	155	119	0
	Town of RUSSELL Wards 1-2	690	603	87	0
	Town of TRIPP Ward 1	143	70	73	0
	Town of WASHBURN Ward 1	397	260	137	0
	Village of MASON Ward 1	56	28	28	0
	CITY OF ASHLAND Ward 12	0	0	0	0
	City of BAYFIELD Wards 1-4	372	324	48	0
	City of WASHBURN Wards 1-4	1,270	979	291	0
	County Totals:	10,755	6,356	4,399	0
DOUGLAS	Town of BRULE Wards 1-2	396	219	175	2
	Town of CLOVERLAND Ward 1	143	60	83	0
	Town of HIGHLAND Ward 1	247	128	119	0
	County Totals:	786	407	377	2
IRON	Town of ANDERSON Ward 1	43	20	23	0
	Town of CAREY Ward 1	100	31	69	0
	Town of GURNEY Ward 1	96	49	47	0
	Town of KIMBALL Ward 1	336	140	196	0
	Town of KNIGHT Ward 1	130	54	76	0
	Town of MERCER Wards 1-4	1,153	435	718	0
	Town of OMA Ward 1	252	99	153	0
Report Genera	ated - 11/18/2020 11:45:34 AM				Page 139

Report Generated - 11/18/2020 11:45:34 AM

Page 139 of 188

Ward by Ward Report

2020 General Election

		7	DEM	REP	
		Total Votes Cast	Beth Meyers	James Bolen	SCATTERING
IRON	Town of PENCE Ward 1	117	56	61	0
	Town of SAXON Ward 1	222	83	139	0
	Town of SHERMAN Ward 1	223	84	139	0
	City of HURLEY Ward 1	232	97	135	0
	City of HURLEY Ward 2	228	106	122	0
	City of HURLEY Ward 3	133	65	67	1
	City of HURLEY Ward 4	201	89	111	1
	City of MONTREAL Wards 1-2	464	223	241	0
	County Totals:	3,930	1,631	2,297	2
PRICE	Town of CATAWBA Ward 1	157	56	101	0
	Town of EISENSTEIN Wards 1-2	388	174	214	0
	Town of ELK Wards 1-2	693	272	421	0
	Town of EMERY Ward 1	201	80	121	0
	Town of FIFIELD Ward 1	391	158	233	0
	Town of FIFIELD Ward 2	221	85	136	0
	Town of FLAMBEAU Ward 1	349	130	219	0
	Town of GEORGETOWN Ward 1	86	30	56	0
	Town of HACKETT Ward 1	122	41	81	0
	Town of HARMONY Ward 1	145	43	102	0
	Town of HILL Ward 1	229	59	170	0
	Town of KENNAN Ward 1	170	62	108	0
	Town of KNOX Ward 1	208	82	126	0
	Town of LAKE Wards 1-2	759	334	425	0
	Town of OGEMA Ward 1	422	138	284	0
	Town of PRENTICE Ward 1	250	82	168	0
	Town of SPIRIT Ward 1	199	64	135	0
	Town of WORCESTER Wards 1-3	1,074	356	718	0
	Village of CATAWBA Ward 1	77	29	48	0
	Village of KENNAN Ward 1	78	30	48	0
	Village of PRENTICE Ward 1	305	114	191	0

Report Generated - 11/18/2020 11:45:34 AM

Page 140 of 188

Ward by Ward Report

		7	DEM	REP	
		Total Votes Cast	Beth Meyers	James Bolen	SCATTERING
PRICE	City of PARK FALLS Wards 1-7	1,139	552	587	0
	City of PHILLIPS Wards 1-4	703	320	383	0
	County Totals:	8,366	3,291	5,075	0
SAWYER	Town of LENROOT Wards 1-2	910	395	514	1
	Town of SPIDER LAKE Ward 1	340	152	188	0
	County Totals:	1,250	547	702	1
VILAS	Town of LAC DU FLAMBEAU Wards 1-7	1,587	939	647	1
	County Totals:	1,587	939	647	1
	Office Totals:	35,293	18,163	17,119	11

Ward by Ward Report

2020 General Election

REPRESENTATIVE TO THE ASSEMBLY DISTRICT 75

		7	DEM	REP	
		Total Votes Cast	John C. Ellenson	David Armstrong	SCATTERING
BARRON	Town of ALMENA Wards 1-2	567	180	387	0
	Town of ARLAND Ward 1	337	137	200	0
	Town of BARRON Wards 1-2	418	131	287	0
	Town of BEAR LAKE Ward 1	437	174	263	0
	Town of CEDAR LAKE Ward 1	780	264	516	0
	Town of CHETEK Wards 1-2	1,169	463	706	0
	Town of CLINTON Ward 1	386	138	248	0
	Town of CRYSTAL LAKE Ward 1	462	147	315	0
	Town of CUMBERLAND Ward 1	486	177	309	0
	Town of DALLAS Ward 1	308	90	218	0
	Town of DOVRE Ward 1	434	150	284	0
	Town of DOYLE Wards 1-2	312	102	210	0
	Town of LAKELAND Wards 1-2	611	229	382	0
	Town of MAPLE GROVE Wards 1-2	491	137	354	0
	Town of MAPLE PLAIN Ward 1	509	214	295	0
	Town of OAK GROVE Wards 1-2	525	190	335	0
	Town of PRAIRIE FARM Wards 1-2	322	115	207	0
	Town of PRAIRIE LAKE Wards 1-2	946	281	665	0
	Town of RICE LAKE Wards 1-4	1,732	712	1,020	0
	Town of SIOUX CREEK Ward 1	365	119	246	0
	Town of STANFOLD Ward 1	406	139	267	0
	Town of STANLEY Wards 1-4	1,501	491	1,009	1
	Town of SUMNER Ward 1	451	153	298	0
	Town of TURTLE LAKE Ward 1	349	109	239	1
	Town of VANCE CREEK Ward 1	376	132	244	0
	Village of ALMENA Ward 1	331	95	236	0
	Village of CAMERON Wards 1-3	933	327	605	1
	Village of DALLAS Ward 1	176	53	123	0
	Village of HAUGEN Ward 1	153	69	84	0

Report Generated - 11/18/2020 11:45:34 AM

Page 142 of 188

Ward by Ward Report

2020 General Election

		7	DEM	REP	
		Total Votes Cast	John C. Ellenson	David Armstrong	SCATTERING
BARRON	VILLAGE OF NEW AUBURN Ward 3	0	0	0	0
	Village of PRAIRIE FARM Ward 1	213	77	136	0
	Village of TURTLE LAKE Ward 1	435	160	275	0
	City of BARRON Wards 1-7	1,501	732	769	0
	City of CHETEK Wards 1-4	1,125	410	713	2
	City of CUMBERLAND Wards 1-4	1,171	511	660	0
	City of RICE LAKE Wards 1-13	4,248	2,010	2,238	0
	County Totals:	24,966	9,618	15,343	5
BURNETT	Town of ROOSEVELT Ward 1	128	41	87	0
	County Totals:	128	41	87	0
DUNN	Town of NEW HAVEN Ward 1	374	125	249	0
	County Totals:	374	125	249	0
POLK	Town of CLEAR LAKE Ward 1	499	119	380	0
	Town of JOHNSTOWN Ward 1	296	131	165	0
	Town of MCKINLEY Ward 1	220	70	150	0
	Village of CLEAR LAKE Wards 1-2	567	176	391	0
	VILLAGE OF TURTLE LAKE Ward 2A	41	10	31	0
	County Totals:	1,623	506	1,117	0
ST. CROIX	Town of FOREST Ward 1	370	88	282	0
	County Totals:	370	88	282	0
WASHBURN	Town of BARRONETT Ward 1	258	92	166	0
	Town of BASHAW Wards 1-3	687	226	459	2
	Town of BASS LAKE Ward 1	347	108	239	0
	Town of BEAVER BROOK Wards 1-3	491	173	318	0
	Town of BIRCHWOOD Wards 1-3	416	111	305	0
	Town of CRYSTAL Wards 1-2	168	50	118	0
	Town of LONG LAKE Ward 1	455	188	267	0
	Town of MADGE Wards 1-3	395	157	238	0
	Town of SARONA Wards 1-2	249	72	177	0
					-

Report Generated - 11/18/2020 11:45:34 AM

Page 143 of 188

Ward by Ward Report

		5	DEM	REP	
		Total Votes Cast	John C. Ellenson	David Armstrong	SCATTERING
WASHBURN	Town of STONE LAKE Ward 1	328	103	225	0
	Village of BIRCHWOOD Ward 1	228	92	136	0
	City of SHELL LAKE Wards 1-2	775	391	382	2
	County Totals:	4,797	1,763	3,030	4
	Office Totals:	32,258	12,141	20,108	9

Ward by Ward Report

2020 General Election

			7.	DEM	REP		
			Total Votes Cast	Francesca Hong	Patrick Hull	SCATTERING	
DANE	City of MADISON Ward 20		183	153	30	0	
	City of MADISON Ward 28		1,131	1,007	123	1	
	City of MADISON Ward 29		2,481	2,337	142	2	
	City of MADISON Ward 30		932	802	129	1	
	City of MADISON Ward 39		1,743	1,623	119	1	
	City of MADISON Ward 40		2,317	2,204	108	5	
	City of MADISON Ward 41		2,809	2,671	128	10	
	City of MADISON Ward 42		2,623	2,507	110	6	
	City of MADISON Ward 43		379	350	29	0	
	City of MADISON Ward 44		1,686	1,575	104	7	
	City of MADISON Ward 45		3,319	3,051	261	7	
	City of MADISON Ward 46		1,897	1,744	146	7	
	City of MADISON Ward 47		1,619	1,263	349	7	
	City of MADISON Ward 48		781	598	183	0	
	City of MADISON Ward 49		2,377	1,840	533	4	
	City of MADISON Ward 50		1,688	1,382	301	5	
	City of MADISON Ward 51		1,296	1,115	176	5	
	City of MADISON Ward 52		798	696	102	0	
	City of MADISON Ward 53		2,883	2,537	339	7	
	City of MADISON Ward 54		285	214	71	0	
	City of MADISON Ward 55		1,590	1,251	337	2	
	City of MADISON Ward 56		825	603	222	0	
	City of MADISON Ward 57		893	683	209	1	
	City of MADISON Ward 66		1,968	1,663	303	2	
	City of MADISON Ward 67		987	862	122	3	
	City of MADISON Ward 68		1,104	1,000	103	1	
		County Totals:	40,594	35,731	4,779	84	
		Office Totals:	40,594	35,731	4,779	84	

Ward by Ward Report

2020 General Election

REPRESENTATIVE TO THE ASSEMBLY DISTRICT 77


		7.	DEM		
		Total Votes Cast	Shelia Stubbs	SCATTERING	
DANE	Village of SHOREWOOD HILLS Wards 1-2	1,442	1,437	5	
	City of FITCHBURG Ward 20	0	0	0	
	City of MADISON Ward 58	375	371	4	
	City of MADISON Ward 59	416	413	3	
	City of MADISON Ward 60	370	360	10	
	City of MADISON Ward 61	1,611	1,578	33	
	City of MADISON Ward 62	787	785	2	
	City of MADISON Ward 63	1,593	1,568	25	
	City of MADISON Ward 64	1,268	1,257	11	
	City of MADISON Ward 65	2,314	2,301	13	
	City of MADISON Ward 69	1,582	1,570	12	
	City of MADISON Ward 70	1,038	1,018	20	
	City of MADISON Ward 71	1,391	1,367	24	
	City of MADISON Ward 72	543	534	9	
	City of MADISON Ward 73	632	624	8	
	City of MADISON Ward 74	438	431	7	
	City of MADISON Ward 75	975	967	8	
	City of MADISON Ward 76	677	670	7	
	City of MADISON Ward 77	1,442	1,407	35	
	City of MADISON Ward 78	2,073	2,055	18	
	City of MADISON Ward 79	2,360	2,337	23	
	City of MADISON Ward 80	149	147	2	
	City of MADISON Ward 81	1,468	1,454	14	
	City of MADISON Ward 82	1,212	1,202	10	
	City of MADISON Ward 83	1,342	1,330	12	
	City of MADISON Ward 84	1,536	1,508	28	
	City of MADISON Ward 86	1,815	1,789	26	
	City of MADISON Ward 93	264	261	3	
	City of MADISON Ward 146	0	0	0	

Report Generated - 11/18/2020 11:45:34 AM

Page 146 of 188

Ward by Ward Report

2020 General Election



DANE

Ward by Ward Report

2020 General Election

REPRESENTATIVE TO THE ASSEMBLY DISTRICT 78

			7	d DEM		_	
			Total Votes Cast	Lisa B. Subeck	SCATTERING		
DANE	City of MADISON Ward 85		1,509	1,491	18		
	City of MADISON Ward 87		1,753	1,730	23		
	City of MADISON Ward 88		1,591	1,555	36		
	City of MADISON Ward 89		1,695	1,680	15		
	City of MADISON Ward 90		479	473	6		
	City of MADISON Ward 91		1,184	1,158	26		
	City of MADISON Ward 92		1,102	1,080	22		
	City of MADISON Ward 94		636	629	7		
	City of MADISON Ward 95		1,441	1,414	27		
	City of MADISON Ward 96		1,262	1,228	34		
	City of MADISON Ward 97		1,927	1,886	41		
	City of MADISON Ward 98		2,374	2,324	50		
	City of MADISON Ward 99		712	690	22		
	City of MADISON Ward 100		1,591	1,561	30		
	City of MADISON Ward 101		440	426	14		
	City of MADISON Ward 102		1,031	1,012	19		
	City of MADISON Ward 103		450	440	10		
	City of MADISON Ward 104		1,488	1,462	26		
	City of MADISON Ward 105		1,926	1,882	44		
	City of MADISON Ward 106		2,284	2,217	67		
	City of MADISON Ward 107		2,221	2,168	53		
	City of MADISON Ward 108		1,454	1,436	18		
	City of MADISON Ward 109		1,539	1,515	24		
	City of MADISON Ward 110		1,263	1,233	30		
	City of MADISON Ward 111		1,944	1,886	58		
	City of MADISON Ward 149		0	0	0		
	City of MIDDLETON Ward 19		0	0	0		
	c	County Totals:	35,296	34,576	720		
_		Office Totals:	35,296	34,576	720		

Page 148 of 188

Ward by Ward Report

2020 General Election

		5.	DEM	REP	
		Total Votes Cast	Dianne H. Hesselbein	Victoria Fueger	SCATTERING
DANE	Town of BERRY Wards 1-2	818	456	362	0
	Town of BURKE Wards 1-4	2,055	1,258	797	0
	Town of CROSS PLAINS Wards 3-4	0	0	0	0
	Town of MIDDLETON Wards 1-8	4,709	2,841	1,863	5
	Town of SPRINGFIELD Wards 1-3	1,876	1,047	827	2
	Town of VERONA Ward 1	480	290	190	0
	Town of VIENNA Wards 1-2	968	485	483	0
	Town of WESTPORT Wards 1-5	2,981	1,831	1,148	2
	Village of CROSS PLAINS Wards 1-4	2,457	1,647	808	2
	Village of DEFOREST Wards 13,19,22-23	11	4	7	0
	Village of DEFOREST Wards 14,16-18	2	2	0	0
	Village of WAUNAKEE Wards 1-5	4,546	2,875	1,667	4
	Village of WAUNAKEE Wards 6-12	4,615	2,894	1,718	3
	Village of Windsor Wards 6-10	3,018	1,898	1,117	3
	City of MADISON Ward 112	0	0	0	0
	City of MADISON Ward 114	0	0	0	0
	City of MADISON Ward 117	0	0	0	0
	City of MADISON Ward 118	0	0	0	0
	City of MADISON Ward 119	6	5	1	0
	City of MADISON Ward 120	0	0	0	0
	City of MADISON Ward 122	95	67	28	0
	City of MADISON Ward 124	136	95	41	0
	City of MADISON Ward 125	23	13	10	0
	City of MADISON Ward 126	102	81	21	0
	City of MADISON Ward 127	89	72	17	0
	City of MADISON Ward 135	4	1	3	0
	City of MADISON Ward 136	2	1	1	0
	City of MADISON Ward 137	0	0	0	0
	City of MADISON Ward 138	0	0	0	0

Ward by Ward Report

		5	DEM	REP		
		Total Votes Cast	Dianne H. Hesselbein	Victoria Fueger	SCATTERING	
NE	City of MADISON Ward 140	44	35	9	0	
	City of MADISON Ward 141	0	0	0	0	
	City of MADISON Ward 142	3	3	0	0	
	City of MADISON Ward 143	0	0	0	0	
	City of MADISON Ward 145	0	0	0	0	
	City of MADISON Ward 147	0	0	0	0	
	City of MADISON Ward 150	0	0	0	0	
	City of MADISON Ward 151	0	0	0	0	
	City of MADISON Ward 152	1	1	0	0	
	City of MADISON Ward 154	0	0	0	0	
	City of MIDDLETON Wards 1-4,9,20	3,634	2,813	819	2	
	City of MIDDLETON Wards 5-8	2,903	2,402	497	4	
	City of MIDDLETON Wards 10-13,22	4,007	3,166	833	8	
	City of MIDDLETON Wards 14-16,18,17,21	3,084	2,339	740	5	
	City of SUN PRAIRIE Wards 20-22,24-25,28	246	171	75	0	
	City of VERONA Wards 1,5	1,352	926	425	1	
	County Totals:	44,267	29,719	14,507	41	
	Office Totals:	44,267	29,719	14,507	41	

Ward by Ward Report

2020 General Election

REPRESENTATIVE TO THE ASSEMBLY DISTRICT 80

		7 _	DEM	REP	
		Total Votes Cast	Sondy Pope	Chase Binnie	SCATTERING
DANE	Town of BLUE MOUNDS Ward 1	631	369	262	0
	Town of CROSS PLAINS Wards 1-2	1,083	618	464	1
	Town of MONTROSE Wards 1-2	766	483	281	2
	Town of OREGON Wards 1-4	2,206	1,363	842	1
	Town of PERRY Ward 1	521	339	182	0
	Town of PRIMROSE Ward 1	498	323	174	1
	Town of SPRINGDALE Wards 1-2	1,398	823	574	1
	Town of VERMONT Ward 1	637	422	214	1
	Town of VERONA Wards 2-4	898	578	320	0
	Village of BELLEVILLE Wards 1-2	1,247	836	410	1
	Village of BLUE MOUNDS Ward 1	565	377	188	0
	Village of BROOKLYN Ward 1	581	389	191	1
	Village of CROSS PLAINS Wards 5-6	69	47	22	0
	Village of MOUNT HOREB Wards 1-4	2,301	1,468	833	0
	Village of MOUNT HOREB Wards 5-9	2,399	1,593	805	1
	Village of OREGON Wards 1,5-6,11,13	2,055	1,436	619	0
	Village of OREGON Wards 7-10	2,897	1,835	1,061	1
	City of FITCHBURG Ward 14	1,475	1,119	354	2
	City of FITCHBURG Wards 16-17	1,276	869	406	1
	City of MADISON Ward 115	0	0	0	0
	City of MADISON Ward 116	0	0	0	0
	City of MADISON Ward 121	5	5	0	0
	City of MADISON Ward 144	0	0	0	0
	City of MADISON Ward 148	0	0	0	0
	City of VERONA Wards 2-4	2,379	1,709	668	2
	City of VERONA Wards 6-9	4,908	3,480	1,427	1
	County Totals:	30,795	20,481	10,297	17
GREEN	Town of ADAMS Ward 1	329	155	174	0
	Town of BROOKLYN Wards 1-3	775	409	365	1
Report Gene	rated - 11/18/2020 11:45:34 AM				Page 151 of 18

Report Generated - 11/18/2020 11:45:34 AM

Page 151 of 188

Ward by Ward Report

2020 General Election

		7	DEM	REP	
		Total Votes Cast	Sondy Pope	Chase Binnie	SCATTERING
GREEN	Town of EXETER Wards 1-4	1,360	794	565	1
	Town of MOUNT PLEASANT Ward 1	180	85	95	0
	Town of NEW GLARUS Wards 1-2	932	510	422	0
	Town of WASHINGTON Ward 1	510	266	244	0
	Town of YORK Ward 1	648	375	273	0
	VILLAGE OF BELLEVILLE Ward 3	317	198	118	1
	VILLAGE OF BROOKLYN Ward 2	248	163	85	0
	Village of MONTICELLO Wards 1-2	661	384	277	0
	Village of NEW GLARUS Wards 1-4	1,363	928	435	0
	County Totals:	7,323	4,267	3,053	3
IOWA	Town of BRIGHAM Wards 1-2	709	453	256	0
	Town of MOSCOW Wards 1-2	388	221	167	0
	Town of RIDGEWAY Wards 1-2	380	236	144	0
	Town of WALDWICK Wards 1-2	296	148	148	0
	Village of BARNEVELD Wards 1-2	737	411	325	1
	Village of HOLLANDALE Ward 1	153	102	50	1
	Village of RIDGEWAY Ward 1	357	207	150	0
	County Totals:	3,020	1,778	1,240	2
	Office Totals:	41,138	26,526	14,590	22

Report Generated - 11/18/2020 11:45:34 AM

Ward by Ward Report

2020 General Election

REPRESENTATIVE TO THE ASSEMBLY DISTRICT 81

		5	DEM	REP	
		Total Votes Cast	Dave Considine	David J. Dahlke	SCATTERING
COLUMBIA	Town of CALEDONIA Wards 1-2	1,010	590	420	0
	Town of LEWISTON Wards 1-2	741	378	362	1
	Town of NEWPORT Ward 1	422	182	239	1
	Town of WEST POINT Wards 1-3	1,450	779	670	1
	City of PORTAGE Wards 1,9-10	1,488	859	628	1
	City of PORTAGE Wards 2-3,5	1,391	885	502	4
	City of PORTAGE Wards 4,6-8	1,579	940	638	1
	City of WISCONSIN DELLS Wards 11-12	0	0	0	0
	County Totals:	8,081	4,613	3,459	9
DANE	Town of BLACK EARTH Ward 1	364	204	160	0
	Town of MAZOMANIE Wards 1-2	724	394	330	0
	Town of ROXBURY Wards 1-2	1,183	624	558	1
	Village of BLACK EARTH Wards 1-2	907	571	335	1
	Village of MAZOMANIE Wards 1-3	1,058	651	406	1
	County Totals:	4,236	2,444	1,789	3
IOWA	Town of ARENA Wards 1-2	914	518	395	1
	Village of ARENA Ward 1	477	257	220	0
	County Totals:	1,391	775	615	1
SAUK	Town of BARABOO Wards 1-4	1,190	643	547	0
	Town of DELTON Wards 1-4	1,369	687	682	0
	Town of FAIRFIELD Wards 1-2	729	374	355	0
	Town of FREEDOM Wards 1-2	285	132	153	0
	Town of GREENFIELD Ward 1	660	346	314	0
	Town of HONEY CREEK Ward 1	459	240	219	0
	Town of MERRIMAC Ward 1	833	427	406	0
	Town of PRAIRIE DU SAC Wards 1-2	700	356	344	0
	Town of SUMPTER Wards 1-3	442	247	195	0
	Town of TROY Ward 1	477	224	253	0

Report Generated - 11/18/2020 11:45:34 AM

Page 153 of 188

Ward by Ward Report

2020 General Election

		7	DEM	REP		
		Total Votes Cast	Dave Considine	David J. Dahlke	SCATTERING	
К	Village of LAKE DELTON Wards 4-10	6	5	1	0	
	Village of MERRIMAC Ward 1	317	174	143	0	
	Village of NORTH FREEDOM Ward 1	294	149	145	0	
	Village of PRAIRIE DU SAC Wards 1-5	2,620	1,620	1,000	0	
	Village of SAUK CITY Wards 1-5	2,049	1,327	722	0	
	Village of WEST BARABOO Wards 1-2	791	428	363	0	
	City of BARABOO Wards 1-14	6,310	3,702	2,608	0	
	CITY OF WISCONSIN DELLS Wards 8,10	2	1	1	0	
	County Totals:	19,533	11,082	8,451	0	
	Office Totals:	33,241	18,914	14,314	13	

SAUK

Ward by Ward Report

2020 General Election

REPRESENTATIVE TO THE ASSEMBLY DISTRICT 82

		5.	DEM	REP	IND	
		Total Votes Cast	Jacob Malinowski	Ken Skowronski	Marc Adam Ciske	SCATTERING
MILWAUKEE	Village of GREENDALE Wards 1-2	1,721	784	886	50	1
	Village of GREENDALE Wards 3-4	1,951	1,007	852	92	0
	Village of GREENDALE Wards 5-6	1,743	882	783	77	1
	Village of GREENDALE Wards 7-8	1,714	867	791	55	1
	Village of GREENDALE Wards 9-10	2,069	1,041	968	59	1
	City of FRANKLIN Ward 1	1	0	1	0	0
	City of FRANKLIN Ward 2	1,486	562	875	46	3
	City of FRANKLIN Ward 3	1,551	677	831	43	0
	City of FRANKLIN Ward 4	778	300	457	21	0
	City of FRANKLIN Ward 5	646	269	361	16	0
	City of FRANKLIN Ward 6	1,062	456	576	29	1
	City of FRANKLIN Ward 7	1,393	614	755	24	0
	City of FRANKLIN Ward 8	956	516	392	48	0
	City of FRANKLIN Ward 9	956	466	452	36	2
	City of FRANKLIN Ward 10	432	215	204	13	0
	City of FRANKLIN Ward 11	1,172	509	635	28	0
	City of FRANKLIN Ward 13	1,168	504	637	27	0
	City of FRANKLIN Ward 14	992	453	515	23	1
	City of FRANKLIN Ward 15A	522	188	316	18	0
	City of FRANKLIN Ward 16	1,213	497	668	47	1
	City of FRANKLIN Ward 17	743	388	345	10	0
	City of FRANKLIN Ward 18	465	195	257	13	0
	City of FRANKLIN Ward 19	1,234	520	695	19	0
	City of FRANKLIN Ward 20	650	311	313	25	1
	City of FRANKLIN Ward 21	298	166	119	13	0
	City of FRANKLIN Ward 22A	703	300	388	15	0
	City of FRANKLIN Ward 23	1,251	454	749	48	0
	City of GREENFIELD Ward 2	870	419	411	36	4
	City of GREENFIELD Ward 16	369	170	188	11	0

Page 155 of 188

Ward by Ward Report

		5	DEM	REP	IND	
		Total Votes Cast	Jacob Malinowski	Ken Skowronski	Marc Adam Ciske	SCATTERING
MILWAUKEE	City of GREENFIELD Ward 17	762	413	318	30	1
	City of GREENFIELD Ward 19	1,267	717	510	39	1
	City of GREENFIELD Ward 20	1,311	642	617	51	1
	City of GREENFIELD Ward 21	800	423	340	36	1
	County Totals:	34,249	15,925	17,205	1,098	21
	Office Totals:	34,249	15,925	17,205	1,098	21

Ward by Ward Report

2020 General Election

			7	DEM	REP	
			Total Votes Cast	Alan R. DeYoung	Chuck Wichgers	SCATTERING
MILWAUKEE	Village of HALES CORNERS	Wards 1-3	1,564	669	895	0
	Village of HALES CORNERS	Wards 4-6	1,544	692	851	1
	Village of HALES CORNERS	Wards 7-9	1,484	708	774	2
	City of FRANKLIN Ward 22B		651	268	382	1
		County Totals:	5,243	2,337	2,902	4
RACINE	Town of WATERFORD Wards	1-10	4,373	1,124	3,245	4
	Village of WATERFORD Ward	ls 1-7	3,347	1,085	2,261	1
		County Totals:	7,720	2,209	5,506	5
WALWORTH	Town of EAST TROY Ward 1		562	142	420	0
		County Totals:	562	142	420	0
WAUKESHA	Village of BIG BEND Wards 1-	-4	923	227	695	1
	Village of MUKWONAGO War	d 12	0	0	0	0
	Village of VERNON Wards 1-1	1	5,310	1,324	3,983	3
	Village of WAUKESHA Wards	7,9-11	2,278	704	1,571	3
	Village of WAUKESHA Ward 1	12	5	1	4	0
	City of MUSKEGO Wards 1-3		2,500	729	1,768	3
	City of MUSKEGO Wards 4-5		2,165	680	1,482	3
	City of MUSKEGO Wards 6-8		2,680	769	1,906	5
	City of MUSKEGO Wards 9-10)	1,966	595	1,368	3
	City of MUSKEGO Wards 11-7	12	2,264	588	1,675	1
	City of MUSKEGO Wards 13-7	14	2,553	678	1,871	4
	City of MUSKEGO Wards 15-7	16	2,633	765	1,868	0
	City of WAUKESHA Ward 42		0	0	0	0
	City of WAUKESHA Ward 43		0	0	0	0
	City of WAUKESHA Ward 48		0	0	0	0
		County Totals:	25,277	7,060	18,191	26
		Office Totals:	38,802	11,748	27,019	35

Ward by Ward Report

2020 General Election

REPRESENTATIVE TO THE ASSEMBLY DISTRICT 84

		7	REP		
		Total Votes Cast	Mike Kuglitsch	SCATTERING	
MILWAUKEE	City of GREENFIELD Ward 5	630	607	23	
	City of GREENFIELD Ward 6	683	653	30	
	City of GREENFIELD Ward 7	868	826	42	
	City of GREENFIELD Ward 8	730	688	42	
	City of GREENFIELD Ward 9	735	700	35	
	City of GREENFIELD Ward 10	788	739	49	
	City of GREENFIELD Ward 11	924	881	43	
	City of GREENFIELD Ward 12	1,010	975	35	
	City of GREENFIELD Ward 13	475	444	31	
	City of GREENFIELD Ward 14	644	607	37	
	City of GREENFIELD Ward 15	667	635	32	
	City of MILWAUKEE Ward 269	544	524	20	
	City of MILWAUKEE Ward 270	558	536	22	
	City of MILWAUKEE Ward 271	980	935	45	
	City of MILWAUKEE Ward 272	771	735	36	
	City of MILWAUKEE Ward 273	436	420	16	
	City of MILWAUKEE Ward 274	426	407	19	
	City of MILWAUKEE Ward 275	960	919	41	
	City of MILWAUKEE Ward 276	902	853	49	
	City of MILWAUKEE Ward 277	913	849	64	
	City of MILWAUKEE Ward 278	501	476	25	
	County Totals:	15,145	14,409	736	
WAUKESHA	City of NEW BERLIN Ward 7	92	91	1	
	City of NEW BERLIN Ward 10	226	221	5	
	City of NEW BERLIN Ward 11	557	544	13	
	City of NEW BERLIN Ward 12	156	153	3	
	City of NEW BERLIN Ward 13	165	161	4	
	City of NEW BERLIN Ward 14	6	6	0	
	City of NEW BERLIN Ward 15	1,027	999	28	
Report Generat	red - 11/18/2020 11:45:34 AM				Page

Report Generated - 11/18/2020 11:45:34 AM

Page 158 of 188

Ward by Ward Report

		7	REP	
		Total Votes Cast	Mike Kuglitsch	SCATTERING
WAUKESHA	City of NEW BERLIN Ward 16	1,400	1,361	39
	City of NEW BERLIN Ward 18	1,661	1,621	40
	City of NEW BERLIN Ward 19	220	215	5
	City of NEW BERLIN Ward 20	301	298	3
	City of NEW BERLIN Ward 21	1,143	1,111	32
	City of NEW BERLIN Ward 24	1,337	1,297	40
	City of NEW BERLIN Ward 26	1,216	1,201	15
	City of NEW BERLIN Ward 27	1,373	1,343	30
	County Totals:	10,880	10,622	258
	Office Totals:	26,025	25,031	994

Ward by Ward Report

2020 General Election

REPRESENTATIVE TO THE ASSEMBLY DISTRICT 85

		J.	DEM	REP		
		Total Votes Cast	Jeff Johnson	Patrick Snyder	SCATTERING	
MARATHON	Town of BEVENT Wards 1-2	688	246	441	1	
	Town of EASTON Wards 1-2	765	183	582	0	
	Town of ELDERON Ward 1	367	93	274	0	
	Town of FRANZEN Ward 1	313	91	222	0	
	Town of NORRIE Ward 1	598	190	408	0	
	Town of REID Wards 1-2	749	253	496	0	
	Town of RINGLE Wards 1-2	1,122	360	762	0	
	Town of STETTIN Ward 5	0	0	0	0	
	Town of WAUSAU Wards 1-3	1,422	451	970	1	
	Town of WESTON Ward 1	406	126	280	0	
	Village of ELDERON Ward 1	93	32	61	0	
	Village of HATLEY Ward 1	357	104	253	0	
	Village of ROTHSCHILD Wards 1-3	1,410	613	794	3	
	Village of ROTHSCHILD Wards 4-6	1,754	763	989	2	
	City of SCHOFIELD Wards 1-4	1,154	534	619	1	
	City of WAUSAU Ward 1	1,005	553	452	0	
	City of WAUSAU Ward 2	1,018	569	447	2	
	City of WAUSAU Ward 3	505	274	231	0	
	City of WAUSAU Ward 4	272	87	185	0	
	City of WAUSAU Ward 5	719	371	348	0	
	City of WAUSAU Ward 6	514	309	205	0	
	City of WAUSAU Ward 7	654	329	325	0	
	City of WAUSAU Ward 8	490	268	222	0	
	City of WAUSAU Ward 9	292	152	140	0	
	City of WAUSAU Ward 10	182	78	104	0	
	City of WAUSAU Ward 11	0	0	0	0	
	City of WAUSAU Ward 12	935	543	391	1	
	City of WAUSAU Ward 13	721	351	369	1	
	City of WAUSAU Ward 14	742	365	375	2	

Report Generated - 11/18/2020 11:45:34 AM

Page 160 of 188

Ward by Ward Report

			7 _	DEM	REP	
			Total Votes Cast	Jeff Johnson	Patrick Snyder	SCATTERING
MARATHON	City of WAUSAU Ward 15		1,293	604	689	0
	City of WAUSAU Ward 16		920	411	509	0
	City of WAUSAU Ward 17		929	459	469	1
	City of WAUSAU Ward 18		870	440	430	0
	City of WAUSAU Ward 19		771	377	393	1
	City of WAUSAU Ward 20		806	409	397	0
	City of WAUSAU Ward 21		703	341	361	1
	City of WAUSAU Ward 22		747	361	386	0
	City of WAUSAU Ward 23		829	446	383	0
	City of WAUSAU Ward 24		998	457	541	0
	City of WAUSAU Ward 25		1,051	493	558	0
	City of WAUSAU Ward 26		968	429	538	1
	City of WAUSAU Ward 31		0	0	0	0
		County Totals:	30,132	13,515	16,599	18
		Office Totals:	30,132	13,515	16,599	18

Ward by Ward Report

2020 General Election

		7			
		Total Votes Cast	John Spiros	SCATTERING	
MARATHON	Town of BERGEN Ward 1	401	390	11	
	Town of CASSEL Ward 1	505	502	3	
	Town of DAY Wards 1-2	574	566	8	
	Town of EMMET Wards 1-2	497	490	7	
	Town of GREEN VALLEY Ward 1	304	301	3	
	Town of GUENTHER Ward 1	188	188	0	
	Town of KNOWLTON Wards 1-3	1,027	1,011	16	
	Town of MARATHON Wards 1-2	552	550	2	
	Town of MOSINEE Wards 1-3	1,188	1,172	16	
	Town of RIB MOUNTAIN Wards 1-10	3,760	3,669	91	
	Town of STETTIN Wards 1-4	1,375	1,352	23	
	Town of TEXAS Wards 1-2	834	825	9	
	Village of KRONENWETTER Wards 1-5	1,751	1,715	36	
	Village of KRONENWETTER Wards 6-10	2,231	2,180	51	
	Village of Maine Wards 1-4	1,428	1,405	23	
	Village of MARATHON CITY Wards 1-3	759	749	10	
	Village of ROTHSCHILD Ward 7	0	0	0	
	Village of WESTON Wards 1-13	6,307	6,130	177	
	City of MOSINEE Wards 1-2,6-7	1,032	1,006	26	
	City of MOSINEE Wards 3-5	991	978	13	
	City of WAUSAU Ward 27	0	0	0	
	City of WAUSAU Ward 28	2	2	0	
	City of WAUSAU Ward 29	0	0	0	
	City of WAUSAU Ward 30	0	0	0	
	City of WAUSAU Ward 32	0	0	0	
	City of WAUSAU Ward 33	1	1	0	
	City of WAUSAU Ward 34	0	0	0	
	City of WAUSAU Ward 35	0	0	0	
	City of WAUSAU Ward 36	0	0	0	

Ward by Ward Report

		7	REP	
		Total Votes Cast	John Spiros	SCATTERING
MARATHON	City of WAUSAU Ward 37	2	2	0
	City of WAUSAU Ward 38	2	2	0
	City of WAUSAU Ward 48	0	0	0
	City of WAUSAU Ward 49	0	0	0
	City of WAUSAU Ward 50	0	0	0
	City of WAUSAU Ward 51	1	1	0
	County Totals:	25,712	25,187	525
WOOD	Town of AUBURNDALE Ward 1	423	420	3
	Town of MARSHFIELD Ward 1	420	418	2
	Village of AUBURNDALE Ward 1	319	316	3
	Village of HEWITT Ward 1	429	416	13
	City of MARSHFIELD Wards 7,16,27	692	675	17
	City of MARSHFIELD Wards 8,19,22-23	858	835	23
	County Totals:	3,141	3,080	61
	Office Totals:	28,853	28,267	586

Ward by Ward Report

2020 General Election

REPRESENTATIVE TO THE ASSEMBLY DISTRICT 87

		7.	DEM	REP	
		Total Votes Cast	Richard Pulcher	James W. Edming	SCATTERING
CLARK	Town of THORP Ward 1	330	88	242	0
	CITY OF STANLEY Ward 8	0	0	0	0
	County Totals:	330	88	242	0
MARATHON	Town of BERN Ward 1	248	57	190	1
	Town of HALSEY Ward 1	302	58	244	0
	Town of HOLTON Ward 1	422	89	333	0
	Town of JOHNSON Ward 1	391	97	294	0
	Town of RIB FALLS Ward 1	594	134	460	0
	Town of RIETBROCK Ward 1	491	115	376	0
	Village of ATHENS Wards 1-2	568	146	421	1
	VILLAGE OF DORCHESTER Ward 3	0	0	0	0
	Village of MARATHON CITY Ward 4	0	0	0	0
	County Totals:	3,016	696	2,318	2
RUSK	Town of ATLANTA Wards 1-2	359	85	274	0
	Town of BIG BEND Wards 1-2	312	97	215	0
	Town of BIG FALLS Ward 1	83	24	59	0
	Town of CEDAR RAPIDS Ward 1	28	5	23	0
	Town of DEWEY Ward 1	326	106	220	0
	Town of FLAMBEAU Wards 1-3	569	136	433	0
	Town of GRANT Wards 1-5	393	103	290	0
	Town of GROW Ward 1	222	33	189	0
	Town of HAWKINS Ward 1	68	19	49	0
	Town of HUBBARD Ward 1	107	30	77	0
	Town of LAWRENCE Wards 1-2	161	33	128	0
	Town of MARSHALL Wards 1-2	250	43	207	0
	Town of MURRY Ward 1	123	39	84	0
	Town of RICHLAND Wards 1-2	114	35	79	0
	Town of RUSK Ward 1	368	124	244	0

Report Generated - 11/18/2020 11:45:34 AM

Ward by Ward Report

2020 General Election

		7	DEM	REP	
		Total Votes Cast	Richard Pulcher	James W. Edming	SCATTERING
RUSK	Town of SOUTH FORK Ward 1	72	18	54	0
	Town of STRICKLAND Wards 1-2	174	60	114	0
	Town of STUBBS Wards 1-2	333	107	226	0
	Town of THORNAPPLE Wards 1-5	446	94	352	0
	Town of TRUE Ward 1	172	45	127	0
	Town of WASHINGTON Ward 1	237	70	167	0
	Town of WILKINSON Ward 1	36	9	27	0
	Town of WILLARD Ward 1	278	62	216	0
	Town of WILSON Ward 1	83	17	66	0
	Village of BRUCE Ward 1	386	121	265	0
	Village of CONRATH Ward 1	34	17	17	0
	Village of GLEN FLORA Ward 1	40	12	28	0
	Village of HAWKINS Ward 1	171	42	129	0
	Village of INGRAM Ward 1	35	9	26	0
	Village of SHELDON Ward 1	122	25	97	0
	Village of TONY Ward 1	54	10	44	0
	Village of WEYERHAEUSER Wards 1-2	121	41	80	0
	City of LADYSMITH Wards 1-15	1,469	503	965	1
	County Totals:	7,746	2,174	5,571	1
SAWYER	Town of BASS LAKE Wards 1-5	1,424	756	667	1
	Town of COUDERAY Ward 1	179	88	91	0
	Town of DRAPER Ward 1	145	59	86	0
	Town of EDGEWATER Wards 1-2	392	109	283	0
	Town of HAYWARD Wards 1-8	2,031	848	1,180	3
	Town of HUNTER Ward 1	451	200	251	0
	Town of MEADOWBROOK Ward 1	96	11	85	0
	Town of METEOR Ward 1	99	29	70	0
	Town of OJIBWA Wards 1-2	189	55	134	0
	Town of RADISSON Wards 1-2	250	72	178	0
	Town of ROUND LAKE Wards 1-2	780	285	495	0

Report Generated - 11/18/2020 11:45:34 AM

Page 165 of 188

Ward by Ward Report

2020 General Election

		2	DEM	REP	
		Total Votes Cast	Richard Pulcher	James W. Edming	SCATTERING
SAWYER	Town of SAND LAKE Ward 1	602	240	361	1
	Town of WEIRGOR Ward 1	222	53	169	0
	Town of WINTER Wards 1-2	616	202	414	0
	Village of COUDERAY Ward 1	55	23	32	0
	Village of EXELAND Ward 1	105	35	70	0
	Village of RADISSON Ward 1	88	33	55	0
	Village of WINTER Ward 1	151	48	103	0
	City of HAYWARD Wards 1-6	1,118	443	675	0
	County Totals:	8,993	3,589	5,399	5
TAYLOR	Town of AURORA Ward 1	186	33	153	0
	Town of BROWNING Ward 1	492	76	416	0
	Town of CHELSEA Ward 1	436	95	341	0
	Town of CLEVELAND Ward 1	133	25	108	0
	Town of DEER CREEK Ward 1	363	53	310	0
	Town of FORD Ward 1	143	31	112	0
	Town of GOODRICH Ward 1	281	54	227	0
	Town of GREENWOOD Ward 1	380	64	316	0
	Town of GROVER Ward 1	155	27	128	0
	Town of HAMMEL Wards 1-2	421	82	339	0
	Town of HOLWAY Ward 1	304	55	249	0
	Town of JUMP RIVER Ward 1	163	39	124	0
	Town of LITTLE BLACK Wards 1-2	600	128	472	0
	Town of MAPLEHURST Ward 1	174	36	138	0
	Town of MCKINLEY Ward 1	227	22	205	0
	Town of MEDFORD Wards 1-3	1,421	251	1,170	0
	Town of MOLITOR Ward 1	197	47	150	0
	Town of PERSHING Ward 1	83	29	54	0
	Town of RIB LAKE Wards 1-2	426	101	325	0
	Town of ROOSEVELT Ward 1	183	50	133	0
	Town of TAFT Ward 1	154	33	121	0

Report Generated - 11/18/2020 11:45:34 AM

Page 166 of 188

Ward by Ward Report

		7	DEM	REP	
		Total Votes Cast	Richard Pulcher	James W. Edming	SCATTERING
TAYLOR	Town of WESTBORO Ward 1	421	87	334	0
	Village of GILMAN Ward 1	200	64	136	0
	Village of LUBLIN Ward 1	55	14	41	0
	Village of RIB LAKE Ward 1	411	98	313	0
	Village of STETSONVILLE Ward 1	279	69	210	0
	City of MEDFORD Wards 1-8	2,117	677	1,440	0
	County Totals:	10,405	2,340	8,065	0
	Office Totals:	30,490	8,887	21,595	8

Ward by Ward Report

2020 General Election

		7 _	DEM	REP	
		Total Votes Cast	Kristin Lyerly	John Macco	SCATTERING
BROWN	Town of GLENMORE Wards 1-2	660	199	461	0
	Town of LEDGEVIEW Wards 1-3,8-10	2,802	1,201	1,599	2
	Village of ALLOUEZ Ward 10	0	0	0	0
	Village of BELLEVUE Wards 1-6	4,057	1,966	2,089	2
	Village of BELLEVUE Wards 7-10	4,642	2,006	2,634	2
	City of DE PERE Wards 1-4	3,910	1,972	1,937	1
	City of DE PERE Wards 6-8	2,713	1,378	1,330	5
	City of GREEN BAY Ward 2	1,488	699	789	0
	City of GREEN BAY Ward 3	1,163	608	554	1
	City of GREEN BAY Ward 4	2,284	1,009	1,274	1
	City of GREEN BAY Ward 5	780	354	425	1
	City of GREEN BAY Ward 6	1,747	783	963	1
	City of GREEN BAY Ward 7	969	455	513	1
	City of GREEN BAY Ward 8	1,724	875	847	2
	City of GREEN BAY Ward 9	636	370	266	0
	City of GREEN BAY Ward 10	679	368	311	0
	City of GREEN BAY Ward 11	731	364	367	0
	City of GREEN BAY Ward 14	677	392	285	0
	City of GREEN BAY Ward 18	898	482	416	0
	City of GREEN BAY Ward 22	346	192	154	0
	County Totals:	32,906	15,673	17,214	19
	Office Totals:	32,906	15,673	17,214	19

Ward by Ward Report

2020 General Election

		7 _	DEM	REP	
		Total Votes Cast	Karl Jaeger	John Nygren	SCATTERING
BROWN	Village of HOWARD Wards 1,12-14	2,360	849	1,508	3
	Village of HOWARD Wards 3-4,6	1,515	661	854	0
	Village of SUAMICO Wards 1-4	3,632	1,132	2,497	3
	Village of SUAMICO Wards 5-8	4,493	1,388	3,101	4
	County Totals:	12,000	4,030	7,960	10
MARINETTE	Town of GROVER Wards 1-3	1,027	215	812	0
	Town of PESHTIGO Wards 1,4	914	300	614	0
	Town of PESHTIGO Wards 2-3	970	333	637	0
	Town of PESHTIGO Wards 5-6	687	215	472	0
	Town of POUND Wards 1-3	780	158	622	0
	Village of COLEMAN Ward 1	384	89	295	0
	Village of POUND Ward 1	163	28	135	0
	City of MARINETTE Wards 1-8	4,749	1,791	2,958	0
	City of PESHTIGO Wards 1-7	1,557	487	1,070	0
	County Totals:	11,231	3,616	7,615	0
OCONTO	Town of ABRAMS Wards 1-3	1,276	339	937	0
	Town of LITTLE RIVER Wards 1-2	604	145	459	0
	Town of LITTLE SUAMICO Wards 1-8	3,347	857	2,490	0
	Town of OCONTO Wards 1-3	788	206	582	0
	Town of PENSAUKEE Wards 1-2	891	242	649	0
	Town of STILES Wards 1-2	902	227	675	0
	City of OCONTO Wards 1-7	2,168	712	1,456	0
	City of OCONTO FALLS Ward 6	0	0	0	0
	County Totals:	9,976	2,728	7,248	0
	Office Totals:	33,207	10,374	22,823	10

Ward by Ward Report

2020 General Election

			Т.	DEM	REP		
			Total Votes Cast	Kristina Shelton	Drew Kirsteatter	SCATTERING	
BROWN	City of GREEN BAY Ward 12		717	430	285	2	
	City of GREEN BAY Ward 13		718	484	233	1	
	City of GREEN BAY Ward 15		1,237	775	462	0	
	City of GREEN BAY Ward 16		993	682	311	0	
	City of GREEN BAY Ward 17		891	561	328	2	
	City of GREEN BAY Ward 19		752	470	280	2	
	City of GREEN BAY Ward 20		742	447	292	3	
	City of GREEN BAY Ward 21		640	418	222	0	
	City of GREEN BAY Ward 23		694	440	254	0	
	City of GREEN BAY Ward 24		883	539	341	3	
	City of GREEN BAY Ward 25		821	457	363	1	
	City of GREEN BAY Ward 26		847	571	274	2	
	City of GREEN BAY Ward 27		339	231	108	0	
	City of GREEN BAY Ward 28		835	508	327	0	
	City of GREEN BAY Ward 29		1,205	654	550	1	
	City of GREEN BAY Ward 30		1,005	654	350	1	
	City of GREEN BAY Ward 31		1,075	603	472	0	
	City of GREEN BAY Ward 32		918	512	406	0	
	City of GREEN BAY Ward 33		612	329	282	1	
	City of GREEN BAY Ward 36		532	323	207	2	
	City of GREEN BAY Ward 37		849	458	389	2	
	City of GREEN BAY Ward 38		1,132	659	472	1	
	City of GREEN BAY Ward 39		1,275	701	573	1	
	City of GREEN BAY Ward 40		787	438	349	0	
	City of GREEN BAY Ward 42		711	412	299	0	
		County Totals:	21,210	12,756	8,429	25	
		Office Totals:	21,210	12,756	8,429	25	

Ward by Ward Report

2020 General Election

REPRESENTATIVE TO THE ASSEMBLY DISTRICT 91

		7	DEM	REP	
		Total Votes Cast	Jodi Emerson	Charlie Walker	SCATTERING
CHIPPEWA	CITY OF EAU CLAIRE Ward 40	0	0	0	0
	CITY OF EAU CLAIRE Ward 41	117	65	52	0
	County Totals:	117	65	52	0
EAU CLAIRE	City of EAU CLAIRE Ward 1	534	372	159	3
	City of EAU CLAIRE Ward 2	590	441	148	1
	City of EAU CLAIRE Ward 3	1,622	1,263	358	1
	City of EAU CLAIRE Ward 4	551	311	238	2
	City of EAU CLAIRE Ward 5	662	441	221	0
	City of EAU CLAIRE Ward 6	716	512	204	0
	City of EAU CLAIRE Ward 7	775	449	326	0
	City of EAU CLAIRE Ward 8	811	466	343	2
	City of EAU CLAIRE Ward 9	395	261	133	1
	City of EAU CLAIRE Ward 10	1,235	707	528	0
	City of EAU CLAIRE Ward 12	1,708	987	719	2
	City of EAU CLAIRE Ward 13	404	231	173	0
	City of EAU CLAIRE Ward 14	1,484	816	668	0
	City of EAU CLAIRE Ward 15	1,263	753	507	3
	City of EAU CLAIRE Ward 17	1,395	797	596	2
	City of EAU CLAIRE Ward 19	483	268	215	0
	City of EAU CLAIRE Ward 20	561	333	227	1
	City of EAU CLAIRE Ward 21	1,009	621	387	1
	City of EAU CLAIRE Ward 22	503	276	226	1
	City of EAU CLAIRE Ward 23	1,553	931	620	2
	City of EAU CLAIRE Ward 24	22	10	12	0
	City of EAU CLAIRE Ward 25	1,381	830	547	4
	City of EAU CLAIRE Ward 26	550	296	254	0
	City of EAU CLAIRE Ward 27	150	102	48	0
	City of EAU CLAIRE Ward 28	413	241	172	0
	City of EAU CLAIRE Ward 29	1,295	830	465	0
Report Generat	ed - 11/18/2020 11:45:34 AM				Page 171 of 18

Report Generated - 11/18/2020 11:45:34 AM

Page 171 of 188

Ward by Ward Report

			7	DEM	REP	
			Total Votes Cast	Jodi Emerson	Charlie Walker	SCATTERING
EAU CLAIRE	City of EAU CLAIRE Ward 30		1,140	742	397	1
	City of EAU CLAIRE Ward 31		957	700	255	2
	City of EAU CLAIRE Ward 32		1,048	742	303	3
	City of EAU CLAIRE Ward 33		431	244	186	1
	City of EAU CLAIRE Ward 34		418	251	166	1
	City of EAU CLAIRE Ward 35		951	573	378	0
	City of EAU CLAIRE Ward 42		360	200	160	0
	City of EAU CLAIRE Ward 43		298	189	109	0
	City of EAU CLAIRE Ward 45		425	234	191	0
	City of EAU CLAIRE Ward 46		979	647	332	0
	City of EAU CLAIRE Ward 47		325	160	165	0
	City of EAU CLAIRE Ward 48		418	241	177	0
	City of EAU CLAIRE Ward 49		390	225	165	0
		County Totals:	30,205	18,693	11,478	34
		Office Totals:	30,322	18,758	11,530	34

Ward by Ward Report

2020 General Election

		7.	DEM	REP	
		Total Votes Cast	Amanda WhiteEagle	Treig E. Pronschinske	SCATTERING
BUFFALO	Town of ALMA Ward 1	180	75	105	0
	Town of BELVIDERE Ward 1	280	77	203	0
	Town of BUFFALO Ward 1	481	187	294	0
	Town of CANTON Ward 1	171	66	105	0
	Town of CROSS Ward 1	232	75	157	0
	Town of DOVER Ward 1	258	98	160	0
	Town of GILMANTON Ward 1	240	84	156	0
	Town of GLENCOE Ward 1	243	63	180	0
	Town of LINCOLN Ward 1	129	36	93	0
	Town of MILTON Ward 1	363	121	242	0
	Town of MODENA Ward 1	166	60	106	0
	Town of MONDOVI Ward 1	279	96	183	0
	Town of MONTANA Ward 1	158	40	117	1
	Town of NAPLES Ward 1	406	127	278	1
	Town of NELSON Ward 1	345	104	241	0
	Town of WAUMANDEE Ward 1	325	97	228	0
	Village of COCHRANE Ward 1	224	87	137	0
	Village of NELSON Ward 1	157	64	93	0
	City of ALMA Wards 1-2	463	201	262	0
	City of BUFFALO CITY Ward 1	625	255	370	0
	City of FOUNTAIN CITY Wards 1-2	447	210	237	0
	City of MONDOVI Wards 1-3	1,298	498	798	2
	County Totals:	7,470	2,721	4,745	4
JACKSON	Town of ADAMS Wards 1-3	846	387	459	0
	Town of ALBION Wards 1-4	691	294	397	0
	Town of ALMA Wards 1,4	161	58	103	0
	Town of ALMA Wards 2-3,5	343	134	209	0
	Town of BROCKWAY Wards 1-6	869	541	328	0

Ward by Ward Report

2020 General Election

		7.	DEM	REP	
		Total Votes Cast	Amanda WhiteEagle	Treig E. Pronschinske	SCATTERING
JACKSON	Town of CURRAN Ward 1	179	74	105	0
	Town of FRANKLIN Ward 1	181	84	97	0
	Town of GARDEN VALLEY Ward 1	242	77	165	0
	Town of HIXTON Wards 1-2	331	109	222	0
	Town of IRVING Wards 1-3	389	165	224	0
	Town of KOMENSKY Ward 1	174	144	30	0
	Town of MELROSE Ward 1	231	76	155	0
	Town of NORTH BEND Ward 1	269	128	141	0
	Town of NORTHFIELD Ward 1	371	140	231	0
	Town of SPRINGFIELD Ward 1	244	111	133	0
	Village of ALMA CENTER Ward 1	229	119	110	0
	Village of HIXTON Ward 1	230	97	133	0
	Village of MELROSE Ward 1	285	137	148	0
	Village of MERRILLAN Ward 1	235	129	106	0
	Village of TAYLOR Ward 1	185	74	111	0
	City of BLACK RIVER FALLS Ward 1	515	276	239	0
	City of BLACK RIVER FALLS Ward 2	396	232	164	0
	City of BLACK RIVER FALLS Ward 3	299	173	126	0
	City of BLACK RIVER FALLS Ward 4	468	244	224	0
	County Totals:	8,363	4,003	4,360	0
TREMPEALEA	Town of ALBION Wards 1-2	379	132	247	0
U	Town of ARCADIA Wards 1-4	963	297	666	0
	Town of BURNSIDE Wards 1-2	237	88	149	0
	Town of CALEDONIA Wards 1-2	558	202	355	1
	Town of CHIMNEY ROCK Ward 1	163	64	99	0
	Town of DODGE Ward 1	259	108	151	0
	Town of ETTRICK Wards 1-2	777	324	453	0
	Town of GALE Wards 1-3	1,043	384	657	2
	Town of HALE Ward 1	618	216	402	0
	Town of LINCOLN Wards 1-2	336	136	200	0

Report Generated - 11/18/2020 11:45:34 AM

Page 174 of 188

Ward by Ward Report

		z	DEM	REP	
		Total Votes Cast	Amanda WhiteEagle	Treig E. Pronschinske	SCATTERING
TREMPEALEA	Town of PIGEON Wards 1-2	384	156	228	0
U	Town of PRESTON Wards 1-3	477	164	312	1
	Town of TREMPEALEAU Wards 1-2	1,201	486	715	0
	Town of UNITY Wards 1-2	316	116	199	1
	Village of ELEVA Ward 1	332	142	190	0
	Village of ETTRICK Ward 1	285	123	162	0
	Village of PIGEON FALLS Ward 1	200	100	100	0
	Village of STRUM Wards 1-2	552	265	287	0
	Village of TREMPEALEAU Wards 1-2	1,085	487	596	2
	City of ARCADIA Wards 1-3	837	313	523	1
	City of BLAIR Wards 1-3	554	246	308	0
	City of GALESVILLE Wards 1-3	868	407	460	1
	City of INDEPENDENCE Wards 1-3	501	186	315	0
	City of WHITEHALL Wards 1-3	776	354	422	0
	County Totals:	13,701	5,496	8,196	9
	Office Totals:	29,534	12,220	17,301	13

Ward by Ward Report

2020 General Election

		7	DEM	REP	
		Total Votes Cast	Charlene Charlie Warner	Warren Petryk	SCATTERING
BUFFALO	Town of MAXVILLE Ward 1	200	45	155	0
	County Totals:	200	45	155	0
DUNN	Town of DUNN Wards 1-2	874	359	515	0
	Town of EAU GALLE Ward 1	464	126	338	0
	Town of PERU Ward 1	138	37	101	0
	Town of ROCK CREEK Ward 1	592	218	374	0
	Town of WESTON Wards 1-2	342	96	246	0
	County Totals:	2,410	836	1,574	0
EAU CLAIRE	Town of BRUNSWICK Wards 1-2	1,237	502	735	0
	Town of DRAMMEN Ward 1	476	178	298	0
	Town of PLEASANT VALLEY Wards 1-4	2,511	912	1,598	1
	Town of UNION Wards 1-4	1,618	716	901	1
	Town of WASHINGTON Wards 1-13	4,759	2,122	2,634	3
	City of ALTOONA Wards 12-16	24	13	11	0
	City of EAU CLAIRE Ward 18	487	252	235	0
	City of EAU CLAIRE Ward 38	930	493	436	1
	City of EAU CLAIRE Ward 39	939	506	429	4
	City of EAU CLAIRE Ward 44	92	53	39	0
	City of EAU CLAIRE Ward 50	3	3	0	0
	City of EAU CLAIRE Ward 51	1	1	0	0
	City of EAU CLAIRE Ward 52	1	0	1	0
	City of EAU CLAIRE Ward 53	0	0	0	0
	City of EAU CLAIRE Ward 55	4	4	0	0
	City of EAU CLAIRE Ward 56	0	0	0	0
	City of EAU CLAIRE Ward 57	6	4	2	0
	City of EAU CLAIRE Ward 58	1	1	0	0
	City of EAU CLAIRE Ward 59	0	0	0	0
	City of EAU CLAIRE Ward 60	0	0	0	0

Ward by Ward Report

2020 General Election

		5	DEM	REP	
		Total Votes Cast	Charlene Charlie Warner	Warren Petryk	SCATTERING
EAU CLAIRE	City of EAU CLAIRE Ward 61	0	0	0	0
	City of EAU CLAIRE Ward 62	2	0	2	0
	City of EAU CLAIRE Ward 63	0	0	0	0
	City of EAU CLAIRE Ward 64	0	0	0	0
	City of EAU CLAIRE Ward 65	62	21	41	0
	City of EAU CLAIRE Ward 66	2	2	0	0
	City of EAU CLAIRE Ward 67	0	0	0	0
	City of EAU CLAIRE Ward 68	0	0	0	0
	City of EAU CLAIRE Ward 69	3	1	2	0
	City of EAU CLAIRE Ward 70	0	0	0	0
	City of EAU CLAIRE Ward 71	0	0	0	0
	City of EAU CLAIRE Ward 72	9	3	6	0
	City of EAU CLAIRE Ward 73	0	0	0	0
	City of EAU CLAIRE Ward 74	2	0	2	0
	City of EAU CLAIRE Ward 75	0	0	0	0
	City of EAU CLAIRE Ward 77	0	0	0	0
	City of EAU CLAIRE Ward 79	0	0	0	0
	City of EAU CLAIRE Ward 80	0	0	0	0
	City of EAU CLAIRE Ward 81	0	0	0	0
	County Totals:	13,169	5,787	7,372	10
PEPIN	Town of ALBANY Ward 1	351	131	220	0
	Town of DURAND Wards 1-2	412	91	321	0
	Town of FRANKFORT Ward 1	186	68	118	0
	Town of LIMA Wards 1-2	326	94	232	0
	Town of PEPIN Wards 1-2	455	179	276	0
	Town of STOCKHOLM Ward 1	152	79	73	0
	Town of WATERVILLE Wards 1-2	454	104	350	0
	Town of WAUBEEK Ward 1	258	73	185	0
	Village of PEPIN Wards 1-2	459	229	230	0
	Village of STOCKHOLM Ward 1	64	34	30	0

Report Generated - 11/18/2020 11:45:34 AM

Page 177 of 188

Ward by Ward Report

		7	DEM	REP	
		Total Votes Cast	Charlene Charlie Warner	Warren Petryk	SCATTERING
PEPIN	City of DURAND Wards 1-3	962	322	640	0
	County Totals:	4,079	1,404	2,675	0
PIERCE	Fown of CLIFTON Wards 1-3	1,518	626	891	1
٦	Fown of DIAMOND BLUFF Ward 1	312	108	204	0
٦	Fown of ELLSWORTH Wards 1-2	716	220	494	2
٦	Fown of EL PASO Ward 1	441	127	314	0
٦	Fown of GILMAN Ward 1	626	233	392	1
٦	Fown of HARTLAND Ward 1	521	142	379	0
٦	Fown of ISABELLE Ward 1	164	48	116	0
٦	Fown of MAIDEN ROCK Ward 1	380	119	261	0
٦	Fown of MARTELL Wards 1-2	764	281	482	1
٦	Fown of OAK GROVE Wards 1-3	1,524	499	1,023	2
٦	Fown of ROCK ELM Ward 1	261	100	161	0
٦	Fown of SALEM Ward 1	272	85	187	0
Ţ	Fown of SPRING LAKE Wards 1-2	369	108	261	0
٦	Fown of TRENTON Wards 1-2	1,089	381	708	0
٦	Fown of TRIMBELLE Wards 1-2	1,048	305	743	0
٦	Fown of UNION Ward 1	359	79	280	0
١	/illage of BAY CITY Ward 1	244	84	160	0
١	/illage of ELLSWORTH Wards 1-4	1,622	588	1,034	0
١	/illage of ELMWOOD Ward 1	409	137	272	0
١	/illage of MAIDEN ROCK Ward 1	88	36	52	0
١	/illage of PLUM CITY Ward 1	271	69	201	1
١	/illage of SPRING VALLEY Wards 1-2	747	303	442	2
(City of PRESCOTT Wards 1-6	2,361	1,023	1,337	1
	County Totals:	16,106	5,701	10,394	11
ST. CROIX	/ILLAGE OF SPRING VALLEY Ward 3	9	0	9	0
	County Totals:	9	0	9	0
	Office Totals:	35,973	13,773	22,179	21

Ward by Ward Report

2020 General Election

		5	DEM	REP	IND	
		Total Votes Cast	Steve Doyle	Kevin Hoyer	Leroy Brown, II	SCATTERING
LA CROSSE	Town of BANGOR Ward 1	345	145	193	7	0
	Town of BARRE Wards 1-2	794	291	482	21	0
	Town of BURNS Ward 1	578	222	345	11	0
	Town of FARMINGTON Wards 1-2	1,272	524	709	38	1
	Town of GREENFIELD Wards 1-2	1,348	689	633	26	0
	Town of HAMILTON Wards 1-5	1,559	621	900	36	2
	Town of HOLLAND Wards 1-6	2,767	1,371	1,350	45	1
	Town of MEDARY Wards 1-2	1,111	623	457	31	0
	Town of ONALASKA Wards 1-8	3,682	1,893	1,725	64	0
	Town of SHELBY Wards 1-4	1,966	1,134	790	40	2
	Town of WASHINGTON Ward 1	308	162	141	5	0
	Village of BANGOR Wards 1-2	789	412	357	20	0
	Village of HOLMEN Wards 1-14	5,819	3,304	2,391	123	1
	Village of ROCKLAND Ward 1	389	175	204	10	0
	Village of WEST SALEM Wards 1-8	2,861	1,379	1,365	117	0
	City of LA CROSSE Ward 30	0	0	0	0	0
	City of LA CROSSE Ward 31	0	0	0	0	0
	City of LA CROSSE Ward 32	0	0	0	0	0
	City of LA CROSSE Ward 33	0	0	0	0	0
	City of LA CROSSE Ward 34	0	0	0	0	0
	City of LA CROSSE Ward 35	0	0	0	0	0
	City of ONALASKA Wards 1-4	3,784	2,143	1,564	75	2
	City of ONALASKA Wards 5-8	3,291	2,003	1,177	111	0
	City of ONALASKA Wards 9-12	3,927	2,095	1,743	88	1
	County Totals:	36,590	19,186	16,526	868	10
	Office Totals:	36,590	19,186	16,526	868	10

Ward by Ward Report

2020 General Election

REPRESENTATIVE TO THE ASSEMBLY DISTRICT 95

		5	DEM	REP	
		Total Votes Cast	Jill Billings	Jerome Gundersen	SCATTERING
LA CROSSE	Town of CAMPBELL Wards 1-6	2,618	1,541	1,075	2
	Town of SHELBY Wards 5-6	1,267	791	475	1
	City of LA CROSSE Ward 1	1,662	1,004	656	2
	City of LA CROSSE Ward 2	453	296	157	0
	City of LA CROSSE Ward 3	1,020	642	377	1
	City of LA CROSSE Ward 4	436	312	124	0
	City of LA CROSSE Ward 5	780	521	258	1
	City of LA CROSSE Ward 6	1,222	814	406	2
	City of LA CROSSE Ward 7	1,499	1,002	492	5
	City of LA CROSSE Ward 8	869	483	384	2
	City of LA CROSSE Ward 9	2,068	1,549	514	5
	City of LA CROSSE Ward 10	334	202	131	1
	City of LA CROSSE Ward 11	331	177	152	2
	City of LA CROSSE Ward 12	440	302	138	0
	City of LA CROSSE Ward 13	418	306	111	1
	City of LA CROSSE Ward 14	654	471	183	0
	City of LA CROSSE Ward 15	396	300	92	4
	City of LA CROSSE Ward 16	1,031	712	317	2
	City of LA CROSSE Ward 17	362	264	98	0
	City of LA CROSSE Ward 18	485	352	133	0
	City of LA CROSSE Ward 19	450	299	151	0
	City of LA CROSSE Ward 20	815	584	230	1
	City of LA CROSSE Ward 21	1,960	1,334	624	2
	City of LA CROSSE Ward 22	1,260	847	413	0
	City of LA CROSSE Ward 23	484	312	172	0
	City of LA CROSSE Ward 24	1,133	737	396	0
	City of LA CROSSE Ward 25	763	452	311	0
	City of LA CROSSE Ward 26	1,598	1,063	535	0
	City of LA CROSSE Ward 27	816	550	264	2

Report Generated - 11/18/2020 11:45:34 AM

Page 180 of 188

Ward by Ward Report

			2	DEM	REP	
			Total Votes Cast	Jill Billings	Jerome Gundersen	SCATTERING
LA CROSSE	City of LA CROSSE Ward 28		639	398	240	1
	City of LA CROSSE Ward 29		1,729	1,067	662	0
		County Totals:	29,992	19,684	10,271	37
		Office Totals:	29,992	19,684	10,271	37

Ward by Ward Report

2020 General Election

		7.	DEM	REP	
		Total Votes Cast	Josefine Jaynes	Loren Oldenburg	SCATTERING
CRAWFORD	Town of BRIDGEPORT Ward 1	624	216	408	0
	Town of CLAYTON Wards 1-3	536	293	243	0
	Town of EASTMAN Wards 1-2	423	163	260	0
	Town of FREEMAN Ward 1	465	235	230	0
	Town of HANEY Ward 1	180	84	96	0
	Town of MARIETTA Ward 1	286	110	176	0
	Town of PRAIRIE DU CHIEN Wards 1-2	537	234	303	0
	Town of SCOTT Ward 1	261	125	136	0
	Town of SENECA Ward 1	531	235	296	0
	Town of UTICA Ward 1	367	201	166	0
	Town of WAUZEKA Wards 1-2	231	97	134	0
	Village of BELL CENTER Ward 1	49	28	21	0
	VILLAGE OF DE SOTO Ward 2	41	22	19	0
	Village of EASTMAN Ward 1	208	65	143	0
	Village of FERRYVILLE Ward 1	141	66	75	0
	Village of GAYS MILLS Ward 1	269	134	135	0
	Village of LYNXVILLE Ward 1	79	36	43	0
	Village of MT. STERLING Ward 1	90	48	42	0
	Village of SOLDIERS GROVE Ward 1	281	151	130	0
	Village of STEUBEN Ward 1	62	22	40	0
	Village of WAUZEKA Ward 1	329	153	176	0
	City of PRAIRIE DU CHIEN Ward 1	438	197	241	0
	City of PRAIRIE DU CHIEN Wards 2,7	423	214	209	0
	City of PRAIRIE DU CHIEN Ward 3	368	187	181	0
	City of PRAIRIE DU CHIEN Ward 4	363	186	177	0
	City of PRAIRIE DU CHIEN Ward 5	449	238	211	0
	City of PRAIRIE DU CHIEN Ward 6	483	262	221	0
	County Totals:	8,514	4,002	4,512	0

Ward by Ward Report

2020 General Election

		7.	DEM	REP	
		Total Votes Cast	Josefine Jaynes	Loren Oldenburg	SCATTERING
MONROE	Town of ADRIAN Ward 1	459	120	339	0
	Town of ANGELO Wards 1-3	725	217	507	1
	Town of JEFFERSON Ward 1	311	99	212	0
	Town of LEON Wards 1-2	661	185	476	0
	Town of PORTLAND Ward 1	457	147	310	0
	Town of RIDGEVILLE Ward 1	278	109	169	0
	Town of SHELDON Ward 1	267	57	210	0
	Town of TOMAH Wards 1-2	838	283	554	1
	Town of WELLINGTON Wards 1-2	285	112	173	0
	Town of WELLS Ward 1	347	97	250	0
	Town of WILTON Wards 1-5	273	76	197	0
	Village of CASHTON Wards 1-3	507	206	301	0
	Village of MELVINA Ward 1	48	17	31	0
	Village of NORWALK Ward 1	219	80	139	0
	VILLAGE OF ONTARIO Ward 2	0	0	0	0
	Village of WILTON Ward 1	237	110	127	0
	City of SPARTA Ward 19	0	0	0	0
	City of TOMAH Wards 17,19-23	0	0	0	0
	County Totals:	5,912	1,915	3,995	2
VERNON	Town of BERGEN Wards 1-3	830	338	492	0
	Town of CHRISTIANA Wards 1-2	572	208	364	0
	Town of CLINTON Wards 1-2	243	92	151	0
	Town of COON Wards 1-2	468	219	249	0
	Town of FOREST Ward 1	281	103	178	0
	Town of FRANKLIN Wards 1-2	626	251	375	0
	Town of GENOA Wards 1-2	443	210	233	0
	Town of HAMBURG Wards 1-2	590	223	367	0
	Town of HARMONY Wards 1-3	372	147	222	3
	Town of HILLSBORO Wards 1-3	346	111	235	0
	Town of JEFFERSON Wards 1-4	703	275	428	0

Report Generated - 11/18/2020 11:45:34 AM

Page 183 of 188

Ward by Ward Report

		5	DEM	REP		
		Total Votes Cast	Josefine Jaynes	Loren Oldenburg	SCATTERING	
ERNON	Town of KICKAPOO Ward 1	286	168	118	0	
	Town of LIBERTY Ward 1	211	127	84	0	
	Town of STARK Wards 1-2	232	125	107	0	
	Town of STERLING Ward 1	335	109	226	0	
	Town of UNION Wards 1-3	231	108	123	0	
	Town of VIROQUA Wards 1-4	1,104	507	597	0	
	Town of WEBSTER Wards 1-2	372	207	165	0	
	Town of WHEATLAND Ward 1	365	159	206	0	
	Town of WHITESTOWN Ward 1	258	102	156	0	
	Village of CHASEBURG Ward 1	157	60	97	0	
	Village of COON VALLEY Ward 1	452	180	272	0	
	Village of DE SOTO Ward 1	148	72	76	0	
	Village of GENOA Ward 1	144	78	66	0	
	Village of LA FARGE Ward 1	365	177	188	0	
	Village of ONTARIO Ward 1	209	79	130	0	
	Village of READSTOWN Ward 1	183	91	92	0	
	Village of STODDARD Ward 1	444	202	242	0	
	VILLAGE OF VIOLA Ward 1	98	54	44	0	
	City of HILLSBORO Wards 1-4	662	278	384	0	
	City of VIROQUA Wards 1-9	2,475	1,470	1,005	0	
	City of WESTBY Wards 1-5	1,245	612	633	0	
	County Totals:	15,450	7,142	8,305	3	
	Office Totals:	29,876	13,059	16,812	5	

Ward by Ward Report

2020 General Election

REPRESENTATIVE TO THE ASSEMBLY DISTRICT 97

		7.	DEM	REP		
		Total Votes Cast	Aaron D. Perry	Scott Allen	SCATTERING	
WAUKESHA	Town of GENESEE Wards 6-8	1,909	544	1,363	2	
	Town of MUKWONAGO Wards 4-6	1,654	417	1,236	1	
	Village of NORTH PRAIRIE Ward 4	1	0	1	0	
	Village of WAUKESHA Wards 1,8	946	350	594	2	
	Village of WAUKESHA Wards 2-6	2,692	791	1,900	1	
	City of WAUKESHA Ward 5	1,016	540	475	1	
	City of WAUKESHA Ward 7	726	307	418	1	
	City of WAUKESHA Ward 8	229	114	115	0	
	City of WAUKESHA Ward 11	518	209	307	2	
	City of WAUKESHA Ward 14	1,021	461	558	2	
	City of WAUKESHA Ward 15	661	330	331	0	
	City of WAUKESHA Ward 16	695	321	374	0	
	City of WAUKESHA Ward 17	1,752	718	1,033	1	
	City of WAUKESHA Ward 18	801	419	382	0	
	City of WAUKESHA Ward 19	1,324	605	717	2	
	City of WAUKESHA Ward 20	1,564	634	930	0	
	City of WAUKESHA Ward 21	1,221	510	710	1	
	City of WAUKESHA Ward 22	1,011	447	563	1	
	City of WAUKESHA Ward 23	945	418	525	2	
	City of WAUKESHA Ward 24	717	360	356	1	
	City of WAUKESHA Ward 25	616	311	304	1	
	City of WAUKESHA Ward 26	456	251	204	1	
	City of WAUKESHA Ward 28	460	242	215	3	
	City of WAUKESHA Ward 30	1,680	673	1,002	5	
	City of WAUKESHA Ward 31	1,782	682	1,099	1	
	City of WAUKESHA Ward 32	1,356	551	801	4	
	City of WAUKESHA Ward 33	1,209	493	716	0	
	City of WAUKESHA Ward 37	891	383	506	2	
	City of WAUKESHA Ward 38	1,505	685	819	1	

Page 185 of 188

Ward by Ward Report

			7	DEM	REP	
			Total Votes Cast	Aaron D. Perry	Scott Allen	SCATTERING
WAUKESHA	City of WAUKESHA Ward 39		2	0	2	0
	City of WAUKESHA Ward 40		0	0	0	0
	City of WAUKESHA Ward 41		0	0	0	0
	City of WAUKESHA Ward 44		0	0	0	0
	City of WAUKESHA Ward 45		0	0	0	0
	City of WAUKESHA Ward 46		1	1	0	0
	City of WAUKESHA Ward 47		0	0	0	0
	City of WAUKESHA Ward 49		0	0	0	0
	City of WAUKESHA Ward 50		3	3	0	0
	City of WAUKESHA Ward 51		0	0	0	0
	City of WAUKESHA Ward 52		0	0	0	0
		County Totals:	31,364	12,770	18,556	38
		Office Totals:	31,364	12,770	18,556	38

Ward by Ward Report

2020 General Election

		7.	REP		
		Total Votes Cast	Adam Neylon	SCATTERING	
WAUKESHA	Town of LISBON Ward 3	655	645	10	
	Village of PEWAUKEE Wards 1-5	2,230	2,152	78	
	Village of PEWAUKEE Wards 6-10	1,712	1,654	58	
	Village of SUSSEX Wards 1,7	1,411	1,369	42	
	Village of SUSSEX Wards 2,8	1,178	1,155	23	
	Village of SUSSEX Wards 3,5	1,435	1,394	41	
	Village of SUSSEX Wards 4,6	1,600	1,555	45	
	City of BROOKFIELD Ward 25	0	0	0	
	City of PEWAUKEE Wards 1-4	3,240	3,171	69	
	City of PEWAUKEE Wards 5-7	2,573	2,508	65	
	City of PEWAUKEE Wards 8-10	2,577	2,509	68	
	City of WAUKESHA Ward 1	871	841	30	
	City of WAUKESHA Ward 2	898	864	34	
	City of WAUKESHA Ward 3	299	284	15	
	City of WAUKESHA Ward 4	424	407	17	
	City of WAUKESHA Ward 6	758	723	35	
	City of WAUKESHA Ward 9	1,087	1,057	30	
	City of WAUKESHA Ward 10	470	447	23	
	City of WAUKESHA Ward 12	1,326	1,269	57	
	City of WAUKESHA Ward 13	774	748	26	
	City of WAUKESHA Ward 27	56	52	4	
	City of WAUKESHA Ward 29	312	298	14	
	City of WAUKESHA Ward 34	211	206	5	
	City of WAUKESHA Ward 35	1,145	1,100	45	
	City of WAUKESHA Ward 36	1,872	1,813	59	
	County Totals:	29,114	28,221	893	
	Office Totals:	29,114	28,221	893	

Ward by Ward Report

2020 General Election

		7	REP		
		Total Votes Cast	Cindi Duchow	SCATTERING	
WAUKESHA	Town of DELAFIELD Wards 1-2,5-6	1,721	1,681	40	
	Town of DELAFIELD Wards 3-4	1,203	1,182	21	
	Town of DELAFIELD Wards 7-8	816	788	28	
	Town of DELAFIELD Wards 9-11	1,170	1,124	46	
	Town of GENESEE Wards 1,3,5,9	1,346	1,315	31	
	Town of GENESEE Wards 2,4,10-11	1,369	1,341	28	
	Town of MERTON Wards 1-3,7-9	3,367	3,318	49	
	Town of MERTON Wards 4-6,10-11	1,658	1,620	38	
	Town of OCONOMOWOC Ward 10	14	13	1	
	Town of OTTAWA Wards 1-5	2,132	2,073	59	
	Village of CHENEQUA Wards 1-3	343	338	5	
	Village of DOUSMAN Wards 1-3	1,123	1,104	19	
	Village of DOUSMAN Ward 4	3	3	0	
	Village of HARTLAND Wards 1-15	4,644	4,513	131	
	Village of MERTON Wards 1-4	1,811	1,786	25	
	Village of NASHOTAH Wards 1-3	788	775	13	
	Village of NORTH PRAIRIE Wards 1-3	1,238	1,218	20	
	Village of OCONOMOWOC LAKE Ward 1	391	381	10	
	Village of SUMMIT Wards 2-5	1,917	1,857	60	
	Village of WALES Wards 1-5	1,547	1,509	38	
	City of DELAFIELD Wards 1-14	3,901	3,802	99	
	County Totals:	32,502	31,741	761	
	Office Totals:	32,502	31,741	761	